















A GUIDE TO INSURABLE INFRASTRUCTURE IN THE PACIFIC

AUGUST 2024



Insurance module content developed with insurance experts







Home Project Process Documents







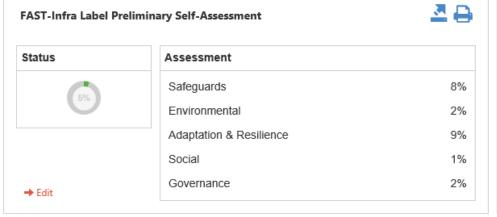






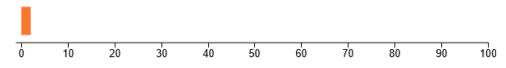
Method	Project Score
FAST-Infra Label Preliminary Self-Assessment	
Insurance Coverage Checklist	
Quality Infrastructure Investment Indicators self-assessmen	t
SMI Project Development Tool Self-Assessment	

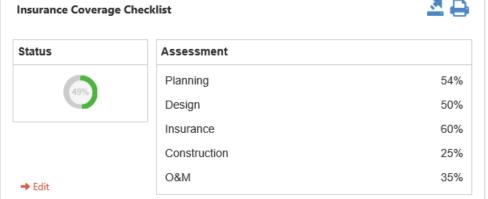


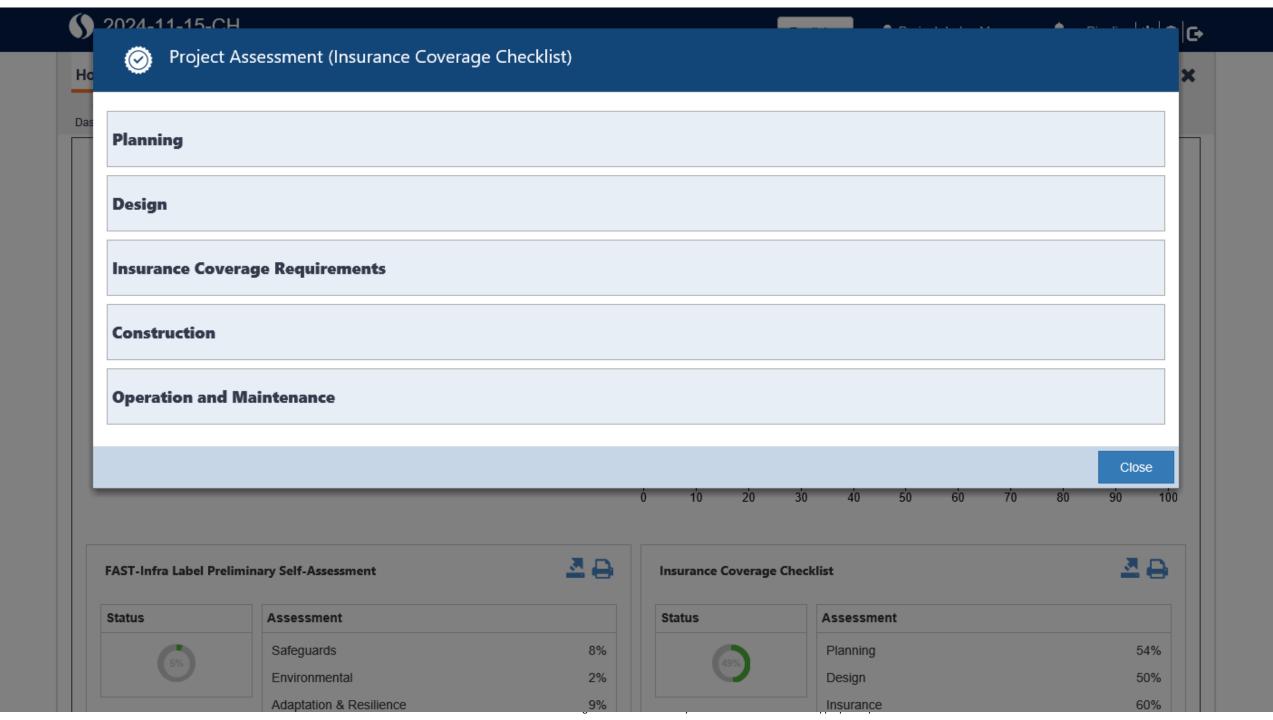












Planning

Criteria	Completion
Project Scope	67%
Contractor Selection	57%
Environmnental	0%
Suppliers	100%

) G

Design

Criteria	Completion
Natural Hazards	55%
Climate resilience	33%
Foundations and structures	25%
Insurance availability	100%
Staff experience	50%
Design approval	60%

Insurance Coverage Requirements

Criteria	Completion
Contract and coverage	67%
Coverage scope	50%

Construction

Criteria	Completion
Delays	75%
Environmental	7%
Health and Safety	100%
Project management	29%
Business Continuity Management	0%
Security	100%
Fire Risk Management	0%
Cranes and handling equipments	100%
Commissioning	0%

