Pacific Contractors, Suppliers, and Consultants Road Shows



Recalibrating How ADB Procures

The views expressed in this presentation are the views of the author/s and do not necessarily reflect the views or policies of the Asian Development Bank, or its Board of Governors, or the governments they represent. ADB does not guarantee the accuracy of the data included in this presentation and accepts no responsibility for any consequence of their use. The countries listed in this presentation do not imply any view on ADB's part as to sovereignty or independent status or necessarily conform to ADB's terminology.



TAKHMINA MUKHAMEDOVA

Takhmina Mukhamedova has dedicated her career to managing energy sector projects and programs in Central and West Asia, with a focus on the public sector.

Currently serving as a Senior Energy Specialist at the Asian Development Bank, she oversees energy projects in West Asia, contributing significantly to the region's sustainable development.

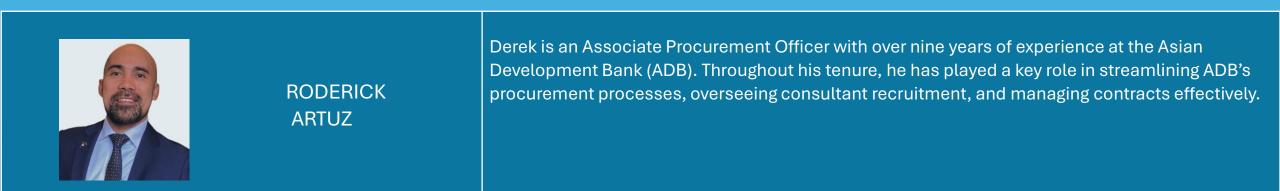


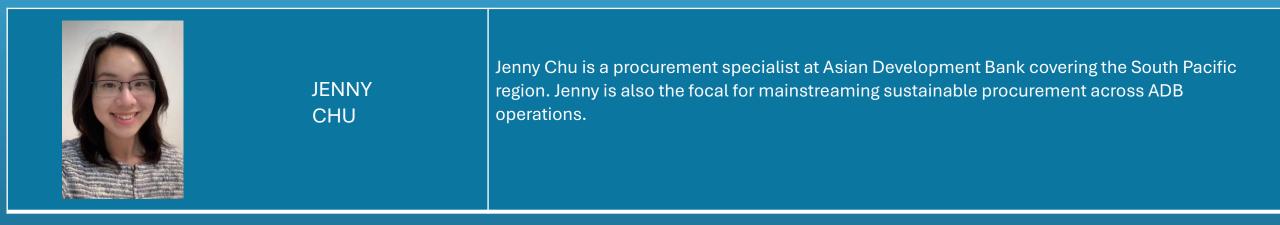


NANA GURGENIDZE

Nana Gurgenidze is an experienced lawyer and an expert negotiator with an academic degree of Master of Science in Energy Management. Her career path includes managerial positions for various private corporations as well as the public entities, including Millennium Challenge Corporation (Account for Georgia funded by US State Department).

Currently, she works as Energy Specialist at Asian Development Bank working on development agenda of East, Central and West Asia Region, supporting low carbon transformation of energy sectors of the Developing Member Countries in this region.






PURPOSE

>Explain our challenges

Decreasing participation of Australian / NZ firms

Ensuring quality infrastructure

Incorporating sustainability & innovation



Listen to entities that deliver ADB's vision

Australia (PACIFIC) CURRENT SNAPSHOT (2000-24)

	Works Contracts	Goods Contracts	Consultancy Contracts (Firms)	Consultancy Contracts (Individuals)
Number of Contracts Awarded to Australia	19 (72 M)	12 (5 M)	31	92
Total Number of ADB Contract	<mark>186</mark>	<mark>199</mark>	<mark>144</mark> ,	<mark>′ 680</mark>

ADB and Papua New Guinea

- It is a multilateral development bank headquartered in Manila with 69 member countries
- PNG has been an ADB member since 1971
- Papua New Guinea Resident Mission (PNRM) office established in 2003
- ADB is PNG's largest development partner in lending terms, with portfolio of around \$1.379 billion
- Focus on, among other things, transport connectivity, energy, human capital development and public sector management



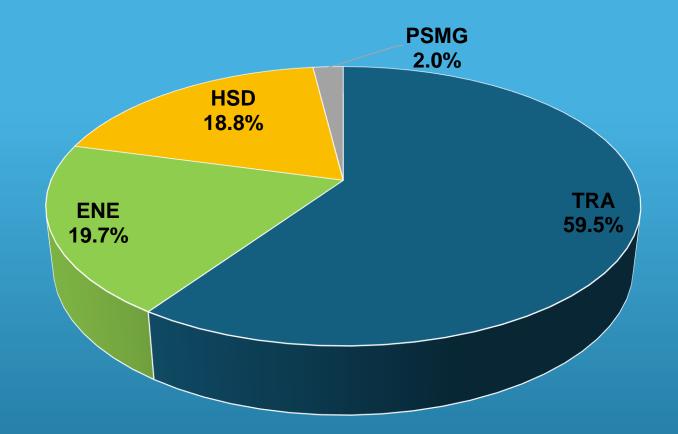
ADB Operations in Papua New Guinea

Portfolio as of 17 October 2024

- ✓ Sovereign Portfolio: \$1.379 billion
- ✓ 9 Projects, with 20 Loans/ Grants, comprising of
 - 15 Loans; and
 - 5 Grants

7

Sector-wise Portfolio Distribution



ENE = Energy Sector; HSD = Human and Social Development Sector; PSMG = Public Sector Management & Governance Sector; and TRA = Transport Sector.

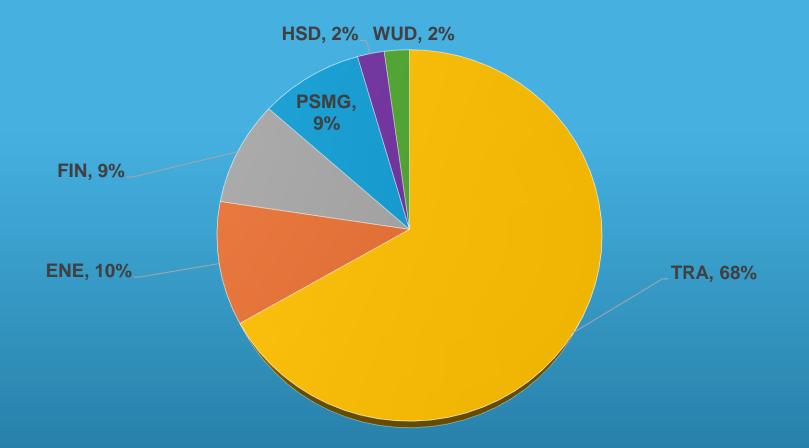
PNG Active Portfolio

- Sustainable Highlands Highway Investment Program, Tranche 1
- Sustainable Highlands Highway Investment Program, Tranche 2
- Transport Sector Preparatory Project (Project Readiness Financing)
- Civil Aviation Development Investment Project, Phase 2
- Port Moresby Power Grid Development Project
- Power Sector Development Project.
- Health Services Sector Development Program, Subprogram 1 and Additional Financings
- Improved Technical Vocational and Education Training for Employment Project
- Building Resilience for Climate Change (BRCC) in Papua New Guinea

Legend

: Major Procurement ongoing/ planned ____: Major procurement completed _____: For financial closure

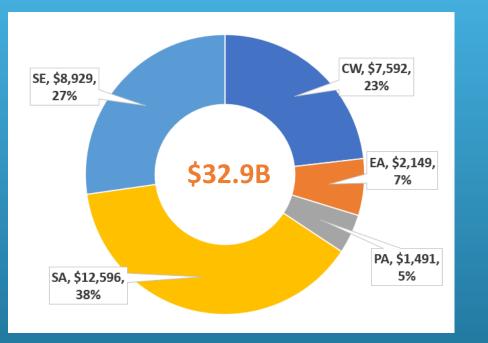
Lending Pipeline 2024–2027 Program (\$2.9 billion)



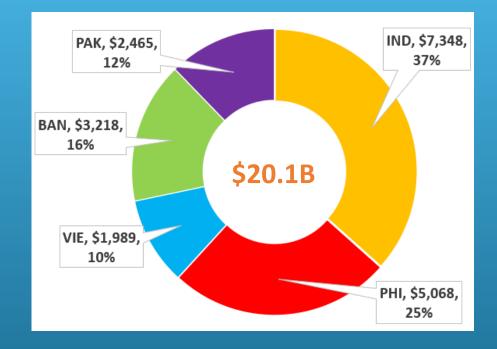
ENE = Energy Sector; FIN = Finance Sector; HSD = Human and Social Development Sector; PSMG = Public Sector Management & Governance Sector; and TRA = Transport Sector; and WUD = Water and Urban Development.

TRANSPORT SECTOR FUNDING (as of September 2023)

By Region (\$ million)



Top 5 Countries (\$ million)

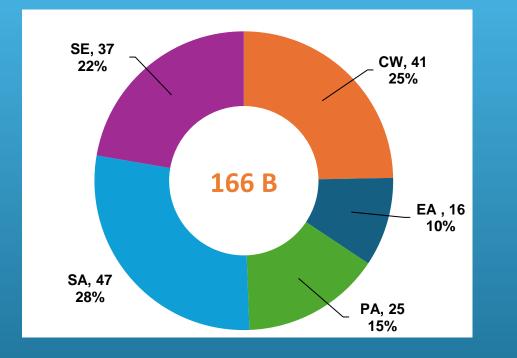


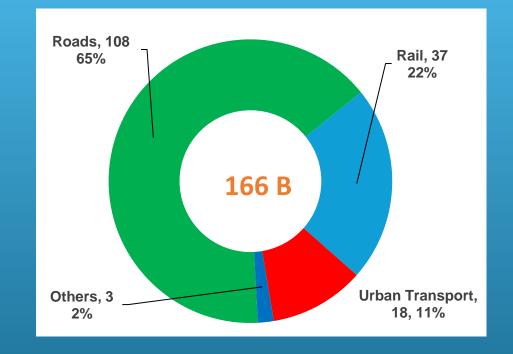
CW = Central and West Asia, EA = East Asia, PA = Pacific, SA = South Asia, SE = Southeast Asia

BAN = Bangladesh, IND = India, PAK = Pakistan, PHI = the Philippines, VIE = Viet Nam

TRANSPORT SECTOR NUMBER of PROJECTS (as of September 2023)

By Region





By Subsector

CW = Central and West Asia, EA = East Asia, PA = Pacific, SA = South Asia, SE = Southeast Asia

2024-2026 Transport Opportunities Snapshot – Works / Equipment

Region	Number of Projects	Total Value
Central West	12	1,400,000,000
South Asia	15	3,000,000,000
East Asia	4	180,000,000
Pacific	12	1,400,000,000

2024-2026 Transport Opportunities Snapshot – Consultancy

Region	Number of Projects	Total Value
Central West	14	10,000,000
South Asia	16	39,000,000
East Asia	6	5,000,000
Pacific	5	7,000,000

Transport Emerging Opportunities

 Managed transport ecosystems: Physical and digital integration of modes (e.g. green and digital logistics for international gateways)

• Decarbonized transport systems: Electrification, shift to low-carbon and energy-efficient modes, and e-mobility

 Asset sustainability: Private sector financing for operations and maintenance, logistics center, and transit-oriented development

Energy Sector Subsector

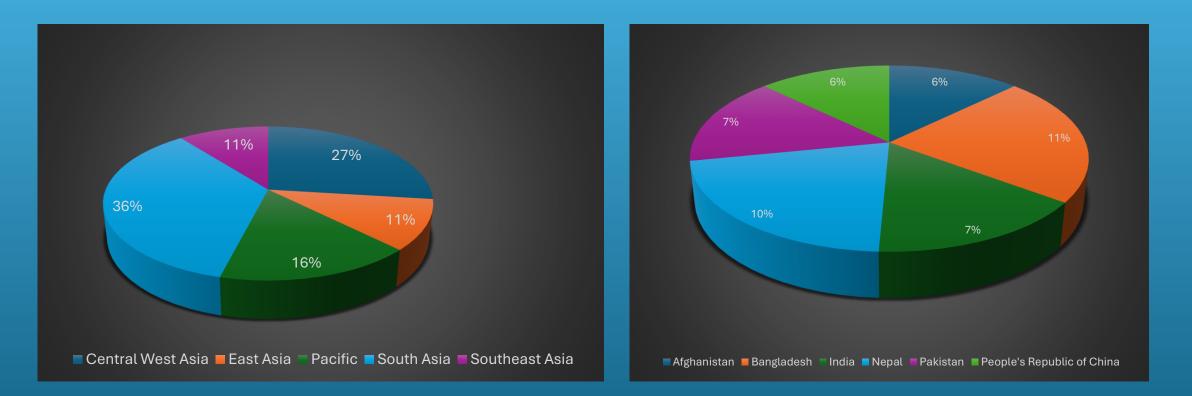
Electricity transmission &
distribution (T&D): 54%

Energy efficiency & conservation: 13%		Larg hydropo generat 8%	ower
	Energy sector development & institutional reform:6%	Oil & gas T&D: 2%	Small hydro : 2%
	Renewable energy- geothermal: 5%	Energy utility services 2%	solar: (1%) wind: 1%

ENERGY SECTOR FUNDING (as of 2023)

By Region (# of Projects)

Top 5 Countries (# of Projects)



2024-2026 Energy Opportunities Snapshot – Works / Equipment

Region	Number of Projects	Total Value
Central West	30	680,000,000
South Asia	18	7,030,000,000
East Asia	13	100,000,000
Pacific	51	639,000,000

2024-2026 Energy Opportunities Snapshot – Consultancy

Region	Number of Projects	Total Value
Central West	8	41,000,000
South Asia	18	39,000,000
East Asia	2	8,000,000
Pacific	32	32,000,000

Energy Emerging Opportunities

Offshore wind (incl. port)

✤ Solar PV

* Geothermal

* TND/Grid strengthening

 Battery energy storage system ✤ Smart metering

 Access to energy solutions

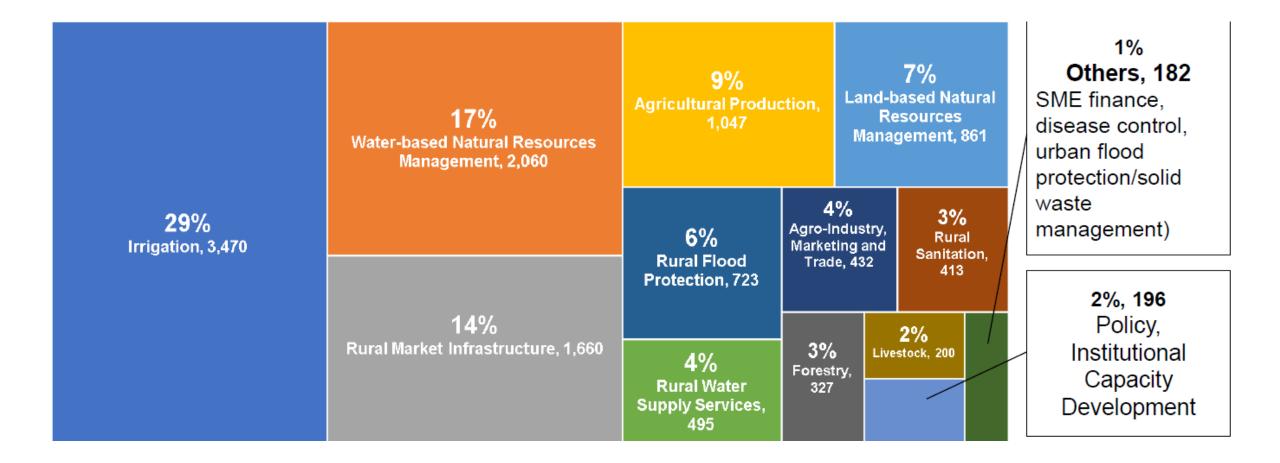
 Regional interconnectivity

 Electricity market development

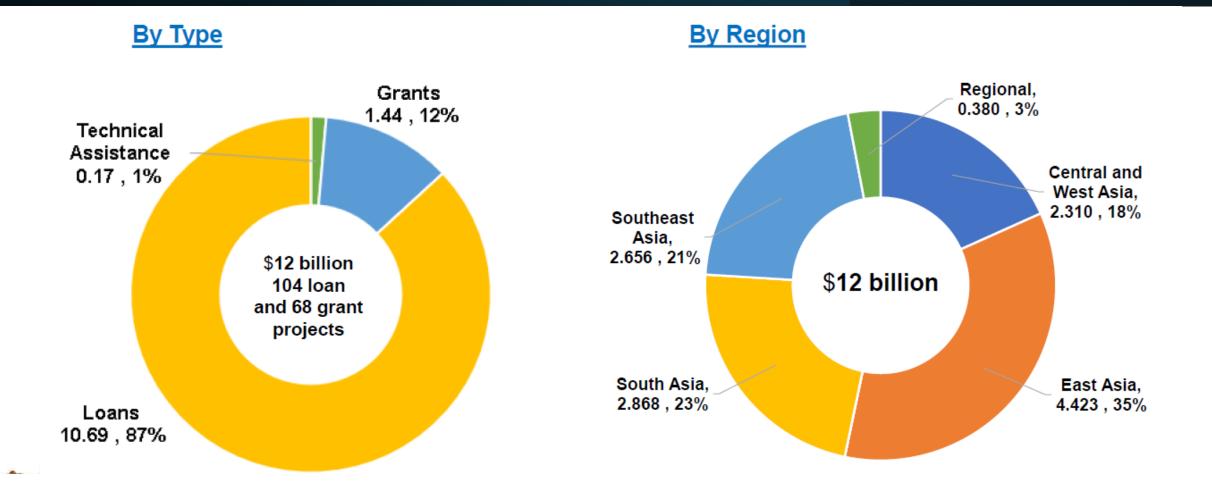
Vehicle to grid solutions



Agriculture, Food, Nature & Rural Development



Agriculture, Food, Nature & Rural Development



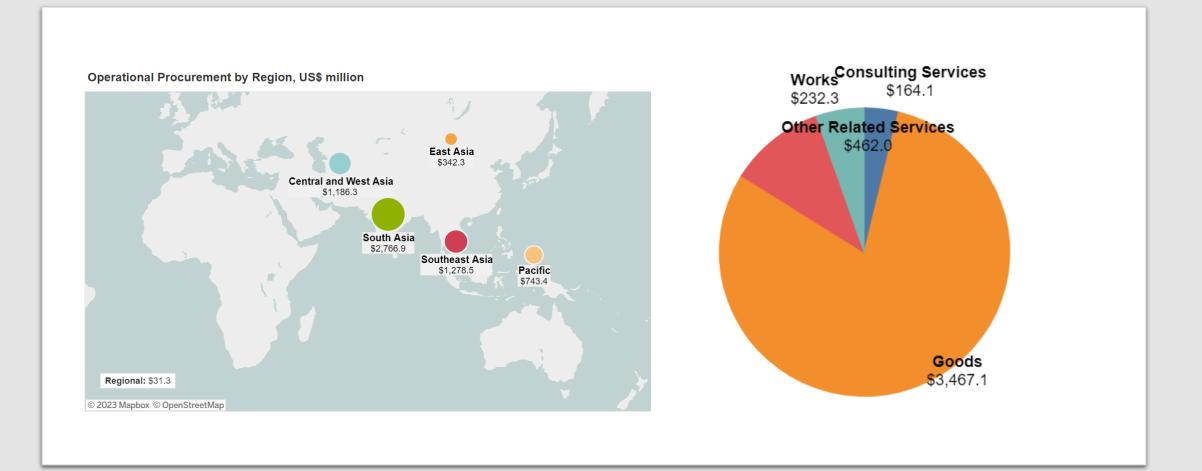
2024-2026 AFNR Opportunities Snapshot – Works / Equipment

Region	Number of Projects	Total Value
Central West	14	730,000,000
South Asia	13	1,700,000,000
East Asia	50+	200,000,000
Pacific	1	66,000,000

2024-2026 AFNR Opportunities Snapshot – Consultancy

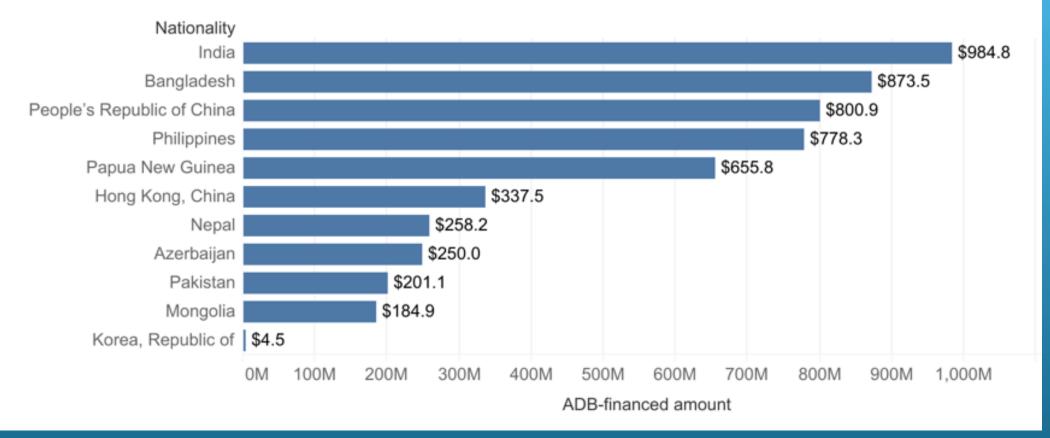
Region	Number of Projects	Total Value
Central West	10	14,000,000
South Asia	3	2,500,000
East Asia	31	15,000,000
Pacific	3	4,500,000

Health (2018-22)



Suppliers / Contractors per Country Awarded Contracts

Operational Procurement by Nationality of Contractor, US\$ million



2024 HEALTH Opportunities Snapshot

Region	Country	Project Name	Amount (\$M)
	BAN	Support for Health Care Improvement Program	500
South Asia	BAN	Strengthening manufacturing and regulatory upgradation for vaccines, diagnostics, and therapeutics	300
South Asia	IND	Maharashtra Tertiary Care and Medical Education Project	500
	IND	Supporting Health Systems Development Program (PM-ABHIM) (Subprogram 1)	170
	INO	Boosting Productivity and Human Capital Program - Subprogram 2	50
	INO	Supporting Essential Health Actions and Transformation (SEHAT) RBL	350
	LAO	Improving the Quality of Health Care	45
South East Asia	LAO	Greater Mekong Subregion Border Areas Health Project	20
	MYA	Providing Essential Services for Myanmar People Project (Output 1)	15
	PHI	Build Universal Health Care (BUILD UHC, Subprogram 2)	500
	THA	Thailand Medical Excellence Centers	255

2024 HEALTH Opportunities Snapshot

Region	Country	Project Name	Amount (\$M)
	ARM	Health System Transformation Project	35.0
Central west	GEO	Health System Enhancement Program	50.0
Central west	ТКМ	Improving Nursing Quality and Capacity project	75.0
	UZB	Integrated Perinatal Project	100.0
Fact Asia	MON	Developing Elderly Care Services and System	3.0
East Asia	REG	Resilient and Integrated Border Services for Safe and Fast Trade (15% of \$32M ADB Financing)	4.8
	KIR	Kiribati Health Infrastructure Project	25.0
Pacific	PNG	Additional Financing to Health Services Sector Development Project	42.0
	TON	Integrated Aged Care in Tonga	3.0

Health Emerging Opportunities

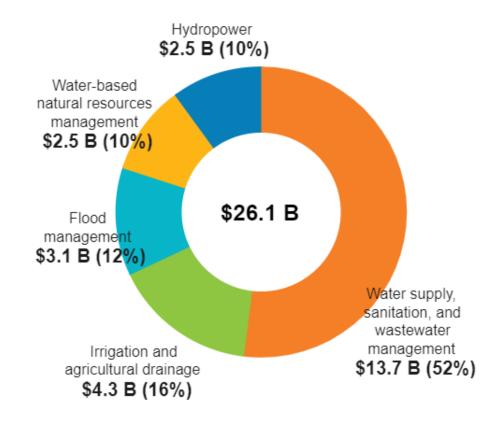
Climate change and health	Health workforce
Pandemic preparedness & response	Digital health
Non- communicable diseases including mental health	Health financing systems (especially digital innovations)
Vaccine manufacturing and vaccine market analytics	Regulation of diagnostics, therapeutics, vaccines

Medical education



Water & Urban Development

Water Sector Financing by ADB, 2011-2021



2023-25 Water Opportunities Snapshot

DMC	Project Title	Amount (\$ million)
KAZ	Urban Infrastructure Modernization Program – Wastewater Treatment Project	65.0
UZB	Climate Smart Water Management Improvement Project	125.0
KGZ	Issyk-Kul Environmental Management and Sustainable Tourism Development Project	56.0
KGZ	Naryn Rural Water Supply and Sanitation Development Program - Additional financing	30.0
PRC	Chongqing Nature-Based, Green, Low- Carbon, and High-Quality Urban Development Project	200.0
MON	Infrastructure Development for Green and Resilient New Satellite City in Khushig Valley	100.0
	Total	576.0


DMC	Project Title	Amount (\$ million)
UZB	Climate-Resilient Water Services Project	270.0
PAK	Support for Housing Reconstruction in Sindh	250.0
GEO	Boosting Opportunities and Operations for Sustainable Transformation	60.0
PAK	Developing Resilient Environments & Advancing Municipal Services 2	200.0
PAK	Khyber Pakhtunkhwa Intermediate Cities Improvement Project (KPCIP) – Phase 2	200.0
PRC	Fujian Coastal Cities Climate Resilient and Biodiversity Protection Project	200.0
	Total	1,180.0

2023-25 Water Consultancy Opportunities Snapshot

SI	DMC	Project Title	Amount (\$ million)
Α.	2023	– <u>7 TAs (6 CW + 1 EA)</u>	
1	ARM	Preparing Yerevan Urban Development Investment Project II	0.7
2	PAK	Preparing Water and Urban Development Projects	2.0
3	PAK	Developing Resilient Environments and Advancing Municipal Services in Punjab Project	1.0
4	REG	GREEN - Growth, Resilience, Energy Efficiency and Nature-based - Solutions for Livable Cities	2.5
5	TAJ	Strengthening the Water Supply and Sanitation Governance and Institutions	1.0
6	ARM	Strengthening Environmental Resilience and Fostering Sustainable Economy for Lake Sevan	0.4
7	MON	Strengthening Soum Center Infrastructure Improvement and Green Development	1.5
		Total	9.1

SI	DMC	Project Title	Amount (\$ million)
Β.	2024	– <u>9 TAs (4 CW + 5 EA)</u>	
1	ARM	Wastewater and Sludge Management Strategy Development for Armenia	0.5
2	ARM	Preparing Sevan Resilient Future Program	1.0
3	TAJ	Smart and Livable Cities Project	1.2
4	UZB	Climate Smart Water Management Improvement Project	0.8
5	MON	Supporting Ulaanbaatar Inclusive and Green Urban Development Project	0.7
6	PRC	Beijing Capacity Building for Climate Change Adaptation	0.3
7	PRC	Research on Green Development in Agricultural Waste Recycling Solutions	0.6
8	PRC	Research on Industrial Waste Recycling Policy System	0.3
9	PRC	Study on the System of Solid Waste Recycling in Jiangxi Province	0.4
		Total	5.8

Procurement with ADB "How Does it Work"



Sovereign Projects - Financing Types

Loans and Grants

Provided to and managed by Governments

Procurement of Works, Goods and Services

Government undertakes procurement (ADB oversight)

Contracts signed by Government

Technical Assistance

Provided to governments, but contracts managed by ADB

Mostly procurement of Consulting Services

ADB undertakes procurement

Contracts signed by ADB

HISTORICALLY



FUTURE

• Simple pass / fail criteria

- 2 similar projects in last 5 years
- Experience in key activities
- Compliance to schedule

• Lowest price technically compliant bidder wins

- Multiple numerically scored criteria
- Weightings of individual criteria
- Combination of technical & financial scores used to determine winner
- Technical / financial weighting determined at a project-byproject basis

Focus Groups Theme 1 – Market Interest



 Reasons for lower representation of bidders from Pacific.

• <u>Changes</u> to make opportunities more appealing.

Focus Groups Theme 2 – Evaluation Methods



Bid securities	Standard ADB
and other bid	evaluation
conditions	criteria.
Attitudes on	Merit point
LESRB.	criteria.
Technical / Financial weightings	Multi-stage tenders.

Focus Groups Theme 3 – Contract Terms





Value engineering opportunities within contracts



Price adjustment mechanism and relevance with current macro

trends



Standard forms of contract

Payments



Performance incentives

×-	

Monitoring of Contract

Focus Groups Theme 4 – Sustainable Procurement



How private sector can best respond to sustainable procurement objectives.

Scalable climate solutions available within private sector.

How technology can help resolve sustainability goals through procurement.