
The views expressed in this presentation are the views of the author/s and do not necessarily reflect the views or policies of the Asian Development Bank, or its Board of Governors, or the governments they represent. ADB does not guarantee the accuracy of the data included in this presentation and accepts no responsibility for any consequence of their use. The countries listed in this presentation do not imply any view on ADB's part as to sovereignty or independent status or necessarily conform to ADB's terminology.

Southeast Asia Portfolio



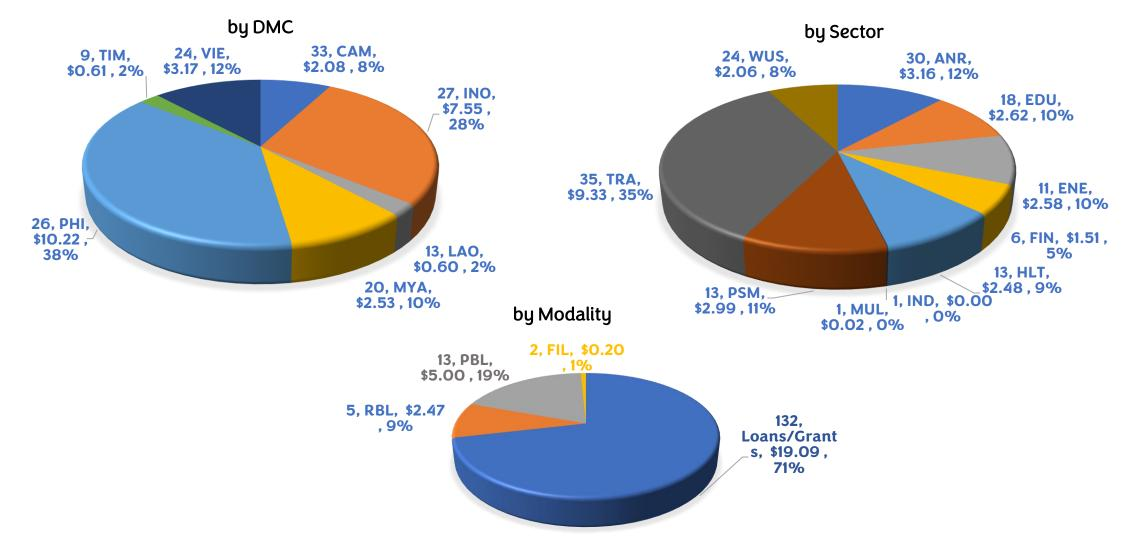


SERD Active Portfolio

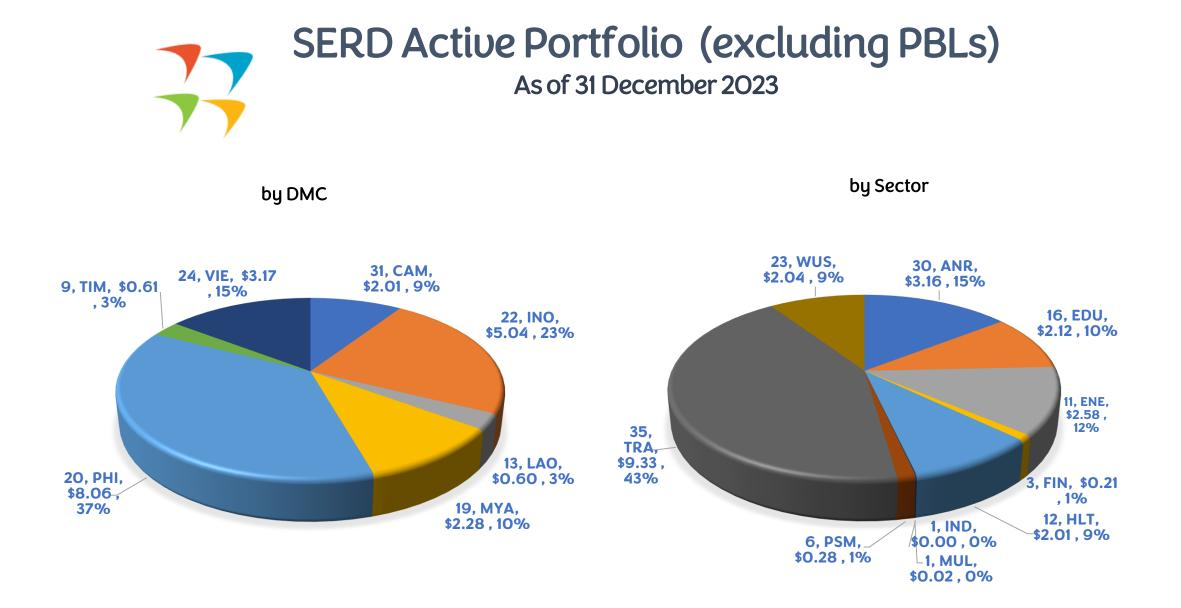
As of 31 December 2023

(in \$ billion)

Note: loans and grants only, includes partially administered projects



Source: ODB.





Uncommitted amounts in active Projects (\$ million) As of 31 December 2023

	ENE	TRA	WUS	ANR	HLT	EDU	IND	FIN	PSM	MUL
Cambodia	113.7	22.1	155.9	237.4	113.3	153.4	2.1	-	2.0	-
Indonesia	156.8	-	13.5	480.3	659.8	251.1	-	-	48.8	-
Lao PDR	-	22.9	17,6	68.201	43.6	23.1	-	-	-	-
Philippines	-	2,041.5	76.6	304.1	4.5	100.0	-	-	126.5	0.6
Thailand	-	-	-	-	-	-	-	-	-	_
Timor-Leste	22.5	143.4	140.2	0.3	-	-	_	-	-	_
Vietnam	82.5	273.0	108.2	95.0	130.9	76.5	-	-	-	

Lending Program



2024 Lending program (\$ million)

	Energy	Transport	Urban & Water	ANR	Health & Social	Education	FIN	PSM
Cambodia			93.0	160.0		100.0		6.7
Indonesia	1,103.0	265.0	419.6*					
Lao PDR			190.6**	124.9***	24.95			51.0
Myanmar					20.0			
Philippines		1,450.0			450.0			30.0
Thailand		89.0			255.0			
Timor-Leste				76.5				
Vietnam		59.0						

Notes:

Includes cofinancing

* Signed

** \$45m approved

***\$32m approved

INTERNAL. This information is accessible to ADB Management and staff. It may be shared outside ADB with appropriate permission.



2025 Lending program (\$ million)

	Energy	Transport	Urban & Water	ANR	Health & Social	Education	FIN	PSM
Cambodia	200.0	30.0	211.0		20.0			40.0
Indonesia		2,300.0		690.0		140.0		
Lao PDR		30.0		30.0	30.0	30.0		25.0
Myanmar								
Philippines		3,117.4	127.7	133.6	300.0	900.0		100.0
Thailand				230.0			250.0	
Timor-Leste	50.0	250.0	100.0			30.0		50.0
Vietnam		75.0	800.2	62.25				

Note: Includes cofinancing

• Cambodia:

 Rural Water Supply; Water resources management; Education and Public sector management

• Indonesia:

- Transport, Clean Energy Transistion Program (RBL), and Sanitation
- Policy based lending for reducing marine debris, affordable and sustainable energy transition, promoting innovative financial inclusion and state owned enterprice reform program

• Laos:

 O Urban environment, health, agriculture, public sector management, water supply and sanitation, flood and drought mitigation

• Philippines:

- Malalos-Clark Railway Project (MFF, Tranche 2)
- Project development and monitoring facility
- Policy based lending for climate change action program, post covid-19 recovery program, disaster resilience improvement and public financial management reforms program

• Thailand:

 Medical Excellence Centers and climate resilience connectivity for eastern economic corridor

• Timor-Leste:

• Water harvesting and agriculture value chain

• Vietnam:

• Climate resilient inclusive infrastructure for ethnic minorities

- **Cambodia** Energy, water, urban, transport, health and public sector management
- Indonesia Energy, transport, irrigation, fishing ports, education and policy based lending for public sector management
- Laos skills for inclusive economic development, rural transport, primary health care, natural resources and public financial management modernization
- Philippines roads, sustainable tourism, metro rail, south commuter rail, irrigation development, sustainable health services, Agro enterprise development, policy based lending for public sector management and natural resources

• Thailand:

 Climate resilient and sustainable connectivity, river water system and green finance facility

• Timor-Leste:

 Public transport, road connectivity, skills development, water supply and sanitation improvement and power grid strengthening

• Vietnam:

 Secondary cities development, climate resilient and sustainable urban infrastructure and services, tourism infrastructure development and irrigation modernization

Technical Assistance

Active TA Portfolio

• Active Technical Assistance:

- KSTA 49
- **TRTA 61**
- Net Amount US\$ 387.4 Million
- \circ Average Age 2 years
- Uncontracted Amount US\$ 138.4 Million (35.7%)

Business opportunities

Business Opportunities

• Consulting Services:

- Project Preparation
- Capacity substitution
- Capacity Building

• Civil Works:

- Admeasurement contracts
- Turnkey (DB, DBO)
- Supply Contracts:
 - \circ Goods



ENE

AFNR

HLT/EDU

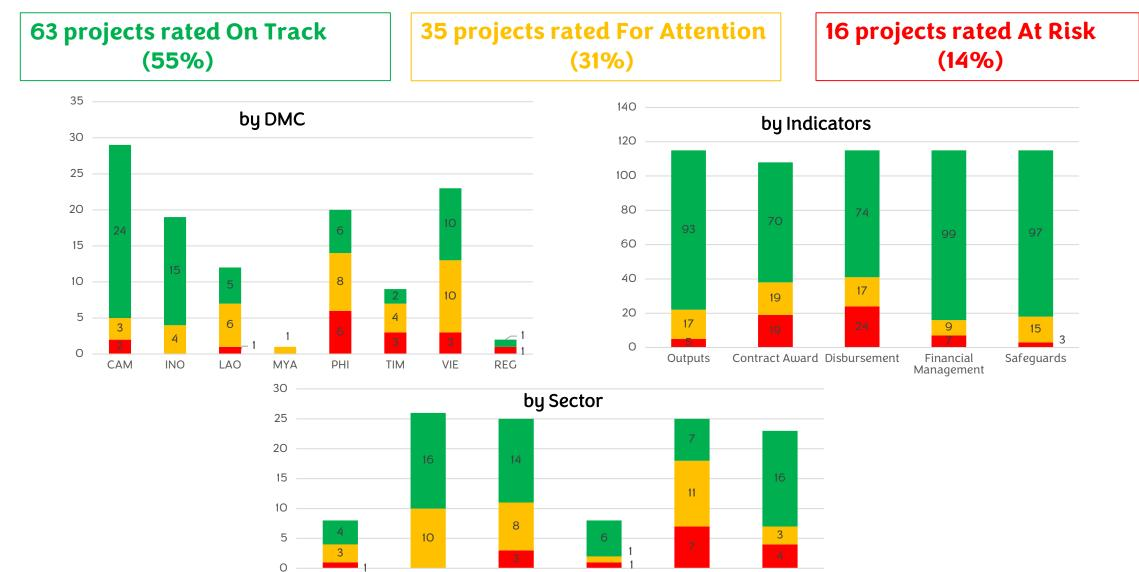
FIN/PSMG

TRA

WUD

Project Performance Rating

As of 31 December 2023



Some of the Concerns

- Quality of Projects at Entry & Quality of Projects Implementation
 - **O** Quality of Consultants
 - **O** Quality Selections & Performance
 - **o** Contracts Management



Thank you!

Your SEOC team: Marzia, Vijay, Alely, Ron, Row, Ruchel, Fritz, and Aeza