#### Ambition to Action: Clean Air for Health and the Climate

This is not an ADB material. The views expressed in this document are the views of the author/s and/or their organizations and do not necessarily reflect the views or policies of the Asian Development Bank, or its Board of Governors, or the governments they represent. ADB does not guarantee the accuracy and/or completeness of the material's contents, and accepts no responsibility for any direct or indirect consequence of their use or reliance, whether wholly or partially. Please feel free to contact the authors directly should you have queries.











## Two Decades of Progress in Vehicle Emission Control: Insights and Opportunities for Asia

#### **MODERATOR**



**Le Yin** Senior Program Officer Energy Foundation China





Day 1 Conference | 15 November

## Two Decades of Progress in Vehicle Emission Control: Insights and Opportunities for Asia

#### **KEYNOTE PRESENTATION**



Michael P. Walsh Board Member Emeritus International Council on Clean Transportation







Day 1 Conference | 15 November

## Motor Vehicle Pollution Control in PRC How It All Began



A Retrospective and Prospective Study on 20 Years' Mobile Source Emissions Control in Megacities of PRC

November, 2023

Michael P. Walsh Board Member Emeritus, International Council on Clean Transportation

## **1995 The World Bank Launches B – 9 – 3 Project**

- Insignificant Motor Vehicle Population, Very Modest New Vehicle Market
- ECE Emissions Standards on Paper But Not Enforced
- Poor Quality Fuels High Sulfur, Only Leaded Gasoline
- NEPA Takes the Lead To Develop a Vehicle Pollution Control Program
- Support Team CRAES, BARI, Tsinghua, World Bank Consultants/Experts
- Broad Scope of Work
  - Collect All Available Vehicle Emissions Data; Create Inventory
  - Develop Compliance Strategies for New & Existing Vehicles
  - Explore Options to Produce Cleaner Vehicles and Fuels

## Some of the Key Players



## **An International Advisory Team**

- NEPA (Li Pei) Wanted To Review the Global Experience Before Deciding How PRC Would Proceed
- I Recruited International Experts
  - Jan Karlsson from the Swedish EPA knew the European Program and
  - Takuro Miyazaki from Japanese EPA knew the Japanese program
- Our Goal Was To Provide Objective Information Regarding US, EU and Japanese Programs To Enable PRC To Make Wise Decisions
- Professors Hao Jiming And He Kebin And Several Tsinghua Graduate Students Were Very Involved As Well
- Our First Meeting Was in September 1995

## A 2 Year Process Ensued Debating and Discussing Many Issues

#### • For Example:

- Should PRC Develop its Own Driving Cycles?
- Qualified Test Laboratory Availability (CATARC?)
- Compliance Program? Type Approval System, Europe or US Approach?
- Staffing Needs How Many, What Skill Set (CRAES?)
- NEPA Decision: Follow Europe
  - Some Familiarity with UN ECE System
  - Largest International Manufacturer, VW, based in Europe
  - US, Japan Too Complex

## **Major Remining Challenge – Fuel Quality**

- Amendments to Atmosphere Pollution Control law passed by the Standing Committee of the National People's Congress on August 29, 1995, Authorized NEPA To Adopt Vehicle Emissions Standards
- But It Did <u>Not</u> Confer Legal Authority To NEPA To Set Fuel Quality Standards
- At Request of the State Council, NEPA Convened A Major Workshop in Shanghai in March 1997
  - Attendees Included Representatives From Major Ministries And Commissions That Had Responsibilities In The Areas Of Vehicle Manufacturing, Planning, Finance, Science And Technology Support For Vehicles, Oil Refining And The Environment, Including Several Cities.
  - At Workshop, Sinopec Said It Was Ready To Deliver Unleaded Gasoline Nationwide By 2000 If The National Government Provided The Necessary Investment; The Necessary Technical Research Had Already Been Carried Out And They Knew What Upgrades Were Needed And What It Would Cost.
  - The Environmental Bureaus Of Three Major Cities (Beijing, Shanghai, And Guangzhou) Stated That They Wanted And Needed Unleaded Gasoline.

## Participants in Fuels Workshop



Seminar Showed Public Alignment Of Unconditional Support For Unleaded Gasoline By Each Of The Ministries Including The State Planning Commission, The Finance Ministry And The State Science And Technology Commission

## Starting To Create A World Class Vehicle Emissions Control Program

#### • Regarding Fuels State Council Announced:

- From January 1, 2000, Only Lead-free Gasoline Could Be Produced in PRC,
- From July 1, 2000, All Cars Must Use Unleaded Gasoline
- From July 1, 1999, Gasoline Stations In Major Cities, Including Provincial Capitals And Special Economic Zones, Should Only Sell Lead-free Gasoline.
- From July 1, 2000, All Gasoline Stations Nationwide Should Only Sell Lead-Free Gasoline.

#### Regarding Vehicles

۲

- From January 1, 2000, Car Manufacturers Must Make All Their Models Suitable For Use With Lead-free Gasoline.
- From April 1, 2000, All New Cars Must Comply With Euro 1 Catalyst-based Emissions Standards.
- Beijing Went First As Of January 1, 1999. Shanghai Followed On July 1, 1999.
- Beijing Introduced Euro 1 Standards For Heavy Duty Gasoline\* and Diesel Engines By January 1 2000.
- Nationally, SEPA Introduced Heavy Duty Standards According To The Following Schedule:
- Euro 1 Certification July 1, 2000; Production July 1, 2001
- Euro 2 Certification July 1, 2003; Production July 1, 2004.

\* All heavy duty engines in Europe were diesel so US EPA 1982 standards were used

International Cooperation and Collaboration Very Important To Help PRC Over The Years (Partial List)

- Argonne National Labs (Michael Wang)
- Chuck Freed (Former US EPA)
- US EPA (Margo Oge and Staff)
- European Union (Misc.)
- Energy Foundation China (Michael Walsh)
- International Council on Clean Transportation

## The integrated "vehicle-fuel-traffic" emission control system

• After 20 years of practice, PRC has established the integrated "vehicle-fueltraffic" emission control system

## Simultaneously improving vehicle emissions and fuel quality standards

- Continuously tighten emission standards for new vehicles
- Fully implement of China 6/VI emission standard

#### Some major actions in 2018-2020

- Three-Year Action Plan of Blue-Sky Defense
- Action Plan for Battle
  Against Diesel Truck
  Pollution
- Action Plan for optimization of freight transportation structures

#### **Intelligent decisions**

• Big-data intelligent transportation system promotes precise vehicle emission control

#### **Clean transportation energy**

- Promoting new energy vehicles
- Promoting the application of ethanol gasoline, biodiesel and other biofuels



#### In-use vehicle supervision

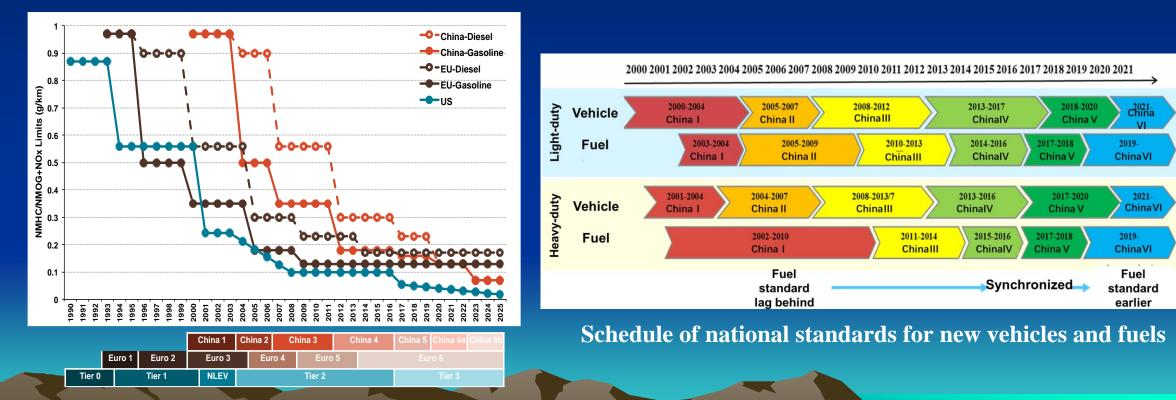
- I/M programs integrated by annual emission inspection
- Remote sensing and OBD
- Phasing-out older vehicles

#### **Transportation optimization**

- Prioritizing public transport strategy
- Optimization for freight transportation structures

## New Car Emissions Standards Have Been Greatly Tightened PRC Which Started Late Has Surpassed Euro 6

Fuel and vehicle now have been synchronized as a system to enhance the emission control of new vehicles: China 6/VI regulations in terms of fuel-neutral concept, pollutant emission limits, evaporative emission limit, on-board monitoring (OBM) requirements are more strict than Euro 6/VI



International Comparison NMHC/NMOG + NOx (g/km)

## **Advanced technologies for in-use vehicle monitoring**

- The in-use inspection and maintenance (I/M) programs: annual emission inspection, random ٠ inspection, mini-PEMS and remote sensing
- Beijing initiated the first-ever remote OBD monitoring program in the world ۲



Mini-PEMS



In-use inspection and maintenance





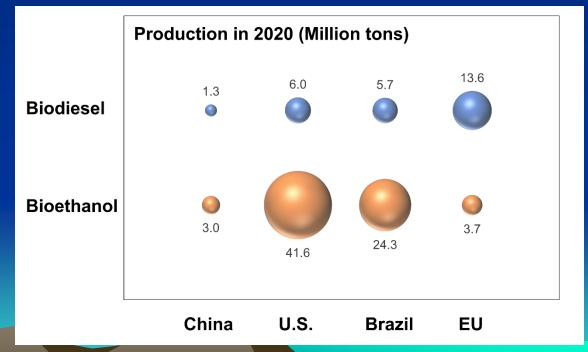
**OBD** monitoring

# Diversification of transportation energy and application of biofuel

- E10 ethanol gasoline is sold in 15 provinces in PRC to varying extents, with ~ 3 million tonnes of bioethanol supplied
- Shanghai has implemented the widespread use of biodiesel in buses and trucks
- More efforts are needed to promote development of biofuels in PRC



Biodiesel and its feedstocks

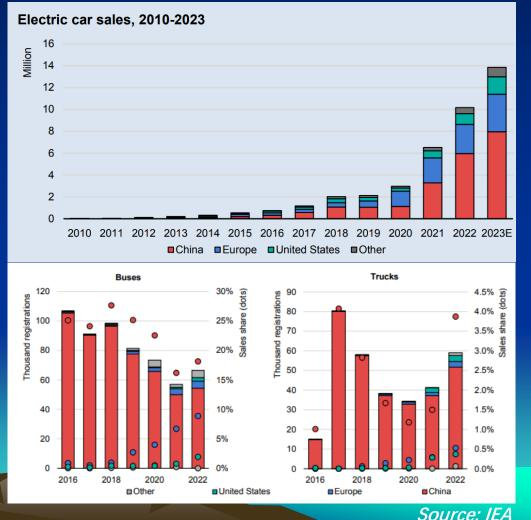


Comparison of biofuel production

## Going Forward, New Energy Vehicles Are Key To Solving Air Pollution and Climate Problems

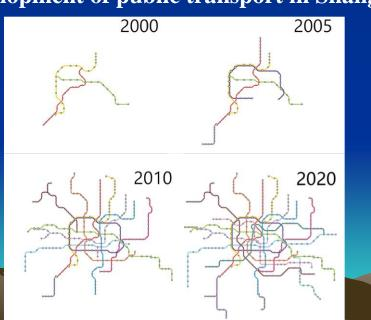
- PRC launched a series of policies to promote the production and sale of NEVs (mostly electric vehicles), including purchase subsidies, tax exemptions, infrastructure construction, and privileges in vehicle registration
- The Result: PRC is The World's Largest Producer and the Largest Market
- New energy vehicles account for 26% of Chinese vehicle sales in 2022

#### **Electric vehicle sales**

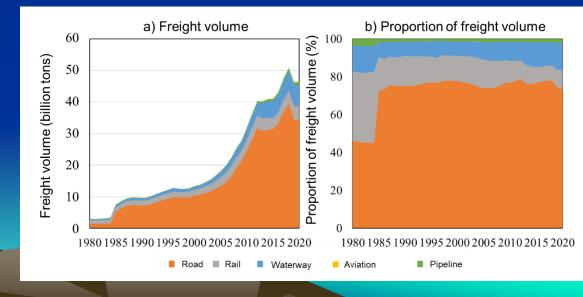


## Promotion for sustainable travel modes and optimization for freight transportation structures

- *Prioritizing Public Transport*: Megacities have made remarkable progress in public transport development, like Shanghai and Beijing having subway operating mileages exceeding 700km
- *Road-to-rail* and *Road-to-waterway*: Railway cargo share grew at annual growth rate of ~7% from 2017 to 2020. The adjustment of the transportation structure is still in its initial stage



#### **Development of public transport in Shanghai**



#### **Trend of freight volume and structure in PRC**

## **Blue Skies after the megacities' efforts**



## Outlook

- Deep emission abatement is critical for improving air quality and addressing climate change synergistically
- Enhancing the leading role of standards and technologies and increasing control of vehicle emissions from internal combustion engines (ICEs)
- Clean and low-carbon energy transition for the transportation sector can heavily promote the green development of the automotive industry
- Strengthening infrastructure development and improving service performance to facilitate green travel systems and optimize freight structure
- Exploring intelligent and innovative solutions for managing vehicle emissions in the era of the IoT and big data



Two Decades of Progress in Vehicle Emission Control: Insights and Opportunities for Asia

#### BEIJING



**Ye Wu** Professor Tsinghua University

### SHANGHAI



**Cheng Huang** Vice Director Shanghai Environmental Monitoring Center

#### CHENGDU



**Qinwen Tan** 

Director Chengdu Academy of Environmental Sciences

#### SHENZHEN



**Shaojun Zhang** Associate Professor Tsinghua University







Day 1 Conference | 15 November

## **Two Decades of Progress in Vehicle Emission Control: Insights and Opportunities for Asia**

#### BEIJING



Ye Wu Professor Tsinghua University







Day 1 Conference | 15 November



# 20 years' mobile source emission control in megacities of PRC



# **Our Team**

### **Project team**



Honglei Xu TPRI



Beijing









Shaojun Zhang Xiaomeng Wu THU THU

# Wei Zhou



Leonora **Rojas-Bracho** 



Kebin He

#### Lennart Erlandsson



Jim Blubaugh



Supat Wangwongwatana

Anumita

Roychowdhury

#### International scientific committee



## Megacities serve as pioneers in building integrated "Vehicle-Fuel-Traffic" control system

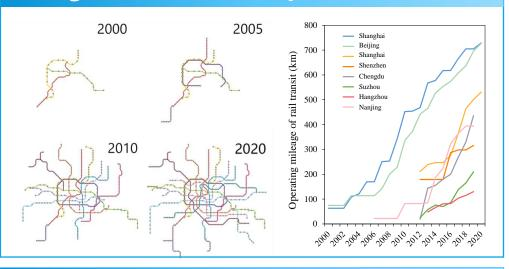
127	Area (km²)	Population (million)	GDP per capita (k CNY)	Vehicle population (million vehicles)
Beijing	16,410	<b>21.9</b> Annually 2.4% ↑	<b>165</b> Annually 10.0% ↑	<b>6.57</b> Annually 9.1% ↑
Shanghai	6,341	<b>24.9</b> Annually 2.2%↑	<b>157</b> Annually 8.6%↑	<b>4.69</b> Annually 11.5% ↑
Shenzhen	1,997	<b>17.6</b> Annually 4.7%↑	<b>158</b> Annually 8.1%↑	<b>3.59</b> Annually 12.5% ↑
Chengdu	14,335	<b>20.9</b> Annually 3.2%	<b>85</b> Annually 11.1%	<b>6.03</b> Annually 11.1% ↑

National level: Population: 1.4 billion, GDP per capita: 72k CNY (eq. to 10k USD)

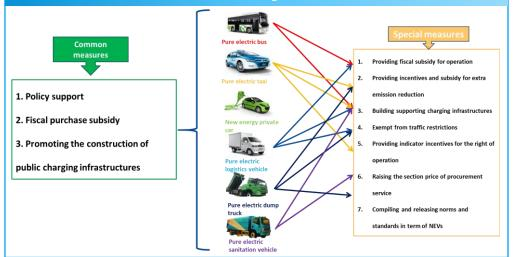
## **City-specific practices tailored to unique characteristics**



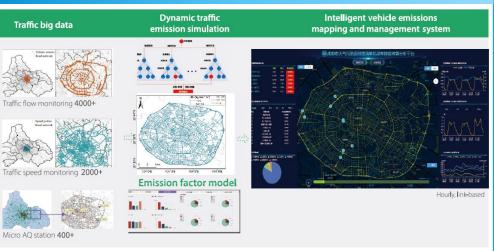
#### Shanghai: Public transportation



#### Shenzhen: E-mobility



#### Chengdu: Big data application



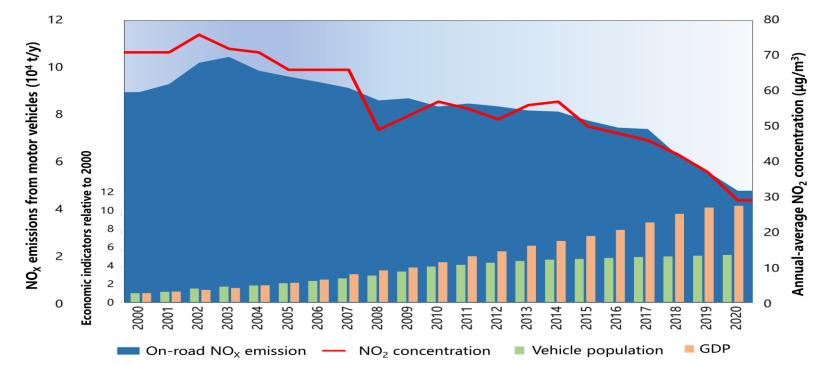


# Beijing: Remote OBD monitoring for heavy-duty diesel vehicles



# Beijing has successfully decoupled the deterioration of air pollution from fast motorization

- Beijing's annual average NO<sub>2</sub> and PM<sub>2.5</sub> concentrations met the national ambient air quality standards (NAAQS) for the first time in 2019 and 2021, respectively
- The decreasing trend of NO<sub>2</sub> concentration over the past two decades has aligned closely with the significant reduction in NO<sub>X</sub> emissions from on-road vehicles

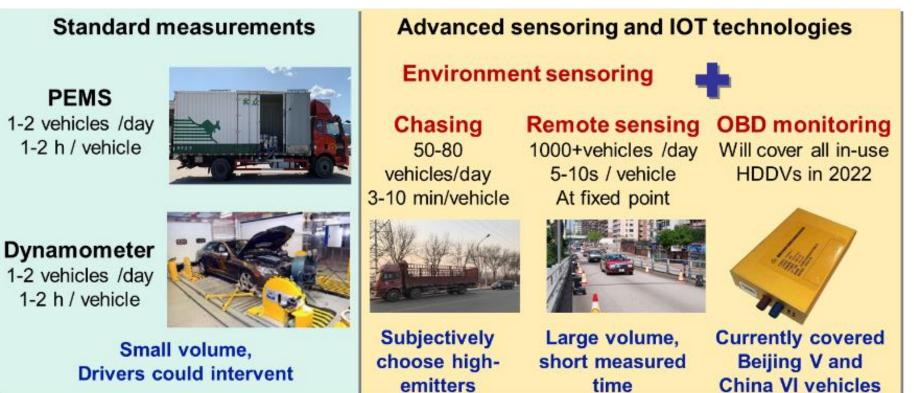


The trend of vehicle population and NO<sub>2</sub> concentration in Beijing, 2000-2020

## Enhancement of the control on in-use vehicles

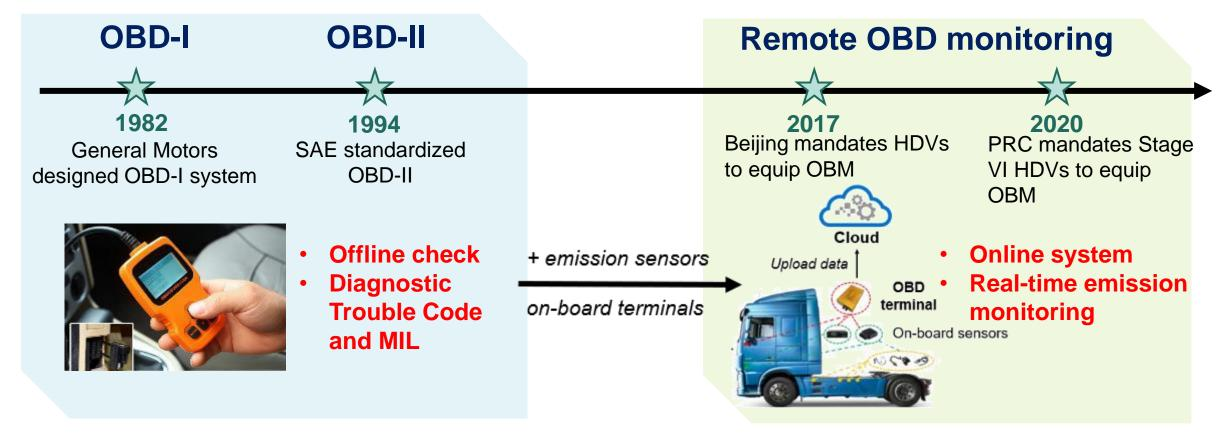
- Beijing has established a comprehensive I/M system for in-use vehicle emission control, including annual inspection, mini-PEMS, on-road random inspection, etc.
- Promoting advanced supervision technologies and accelerating the construction of the supervision platform to enhances the real-world monitoring of in-use vehicles

Real-world emission monitoring system and key technologies for HDVs



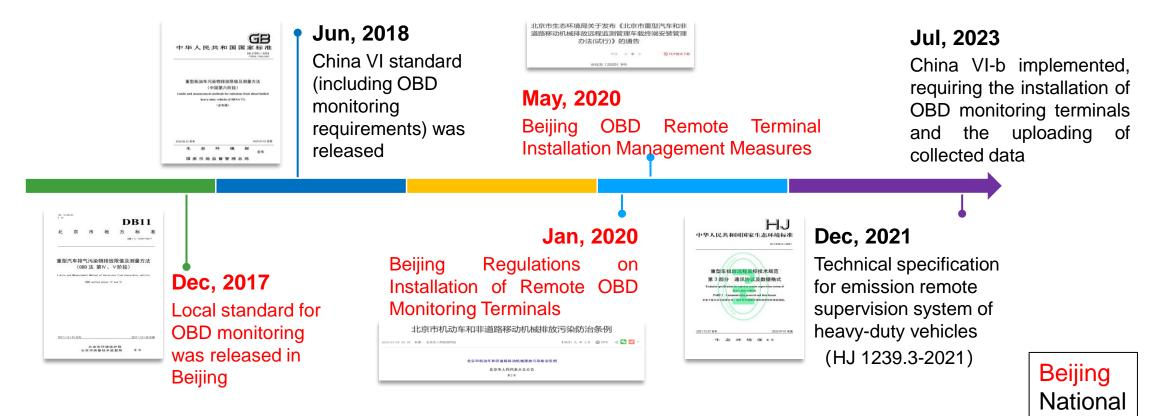
## From On-board Diagnostic (OBD) to On-board Monitoring (OBM)

- OBD-I & OBD-II: Electronic Control Unit (ECU) collects the real-time data from on-board sensors to diagnose the operation of the vehicle engine, emission control system, and fuel system
- Remote OBD monitoring: Incorporated with emission sensors, the on-board terminal collects and uploads real-time driving and emission data of pollutant concentrations (NO<sub>x</sub>)



## **Development of Beijing and national OBD regulations**

- Beijing: the first city in the world to require remote online monitoring of heavy-duty vehicle emissions and energy consumption in the full life cycle
- The implementation of OBD-based remote monitoring in Beijing further promoted the development of national standards (China VI for heavy-duty vehicles)



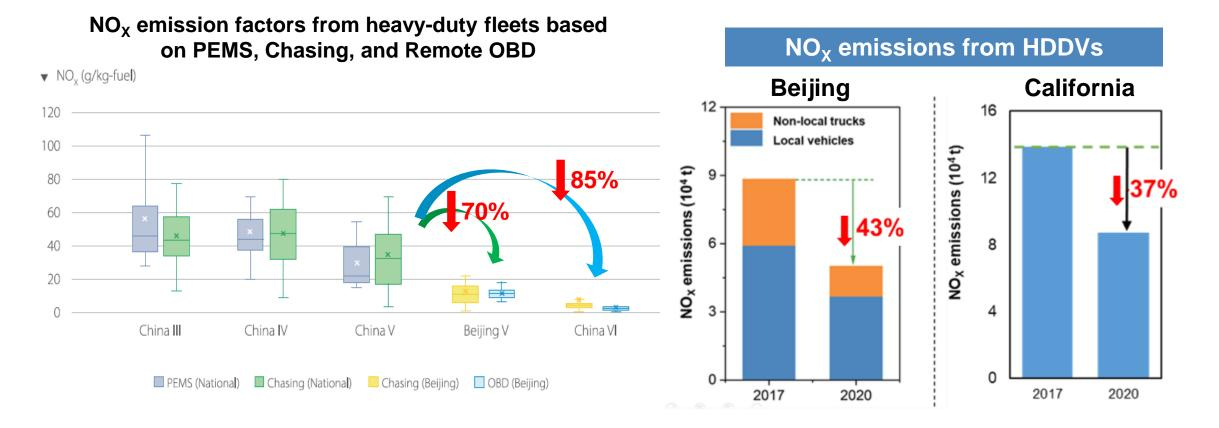
## Implementation of OBD monitoring on HDDVs in Beijing

Beijing established a Heavy-duty Diesel Vehicle On-board Emission Monitoring Platform, more than 160,000 heavy-duty diesel vehicles have been connected



## Significant reduction of HDDV NO<sub>x</sub> emissions

- The strict and efficient remote OBD leads to a significant reduction of NO<sub>X</sub> emissions from heavy-duty diesel vehicles (HDDVs) in Beijing
- Annual NO<sub>2</sub> concentrations decreased by 37%, with ~40% attributed to diesel vehicle emission controls





## Two Decades of Progress in Vehicle Emission Control: Insights and Opportunities for Asia

#### SHANGHAI



**Cheng Huang** Vice Director Shanghai Environmental Monitoring Center







Day 1 Conference | 15 November



### Shanghai: Public Transport Development

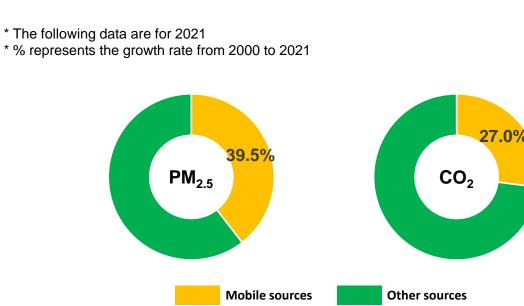
### **Cheng Huang**

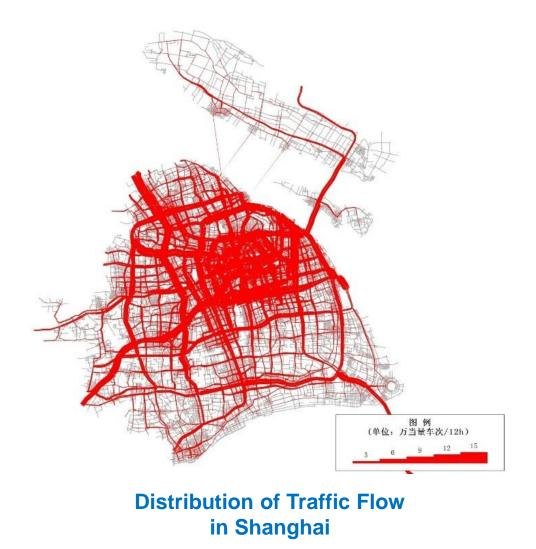
Shanghai Academy of Environmental Sciences Shanghai Environmental Monitoring Center

Nov 15, 2023

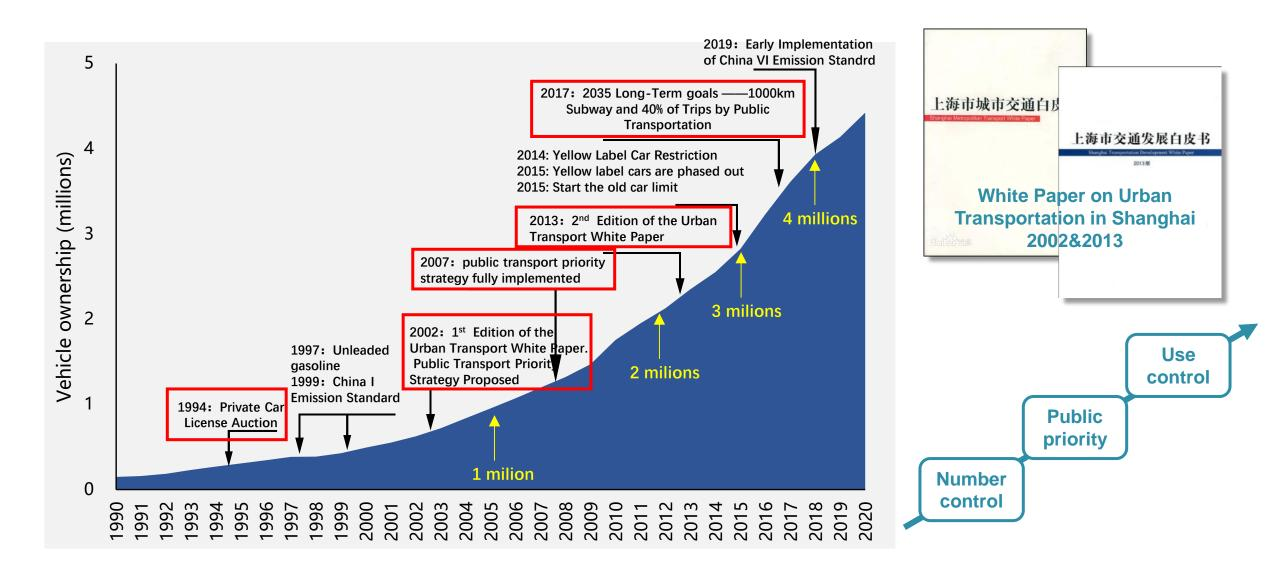
### **Overview of road transportation in Shanghai**

- Area: 6430 km<sup>2</sup>
- Population: 24.9 million (+2.1%/year)
- **GDP per capita:** 175,384 Yuan (+6.8%/year)
- Vehicle ownership: 4.66 million (+11.3%/year)
- Daily passenger trips: 54 million (+1.7%/year)
- Total freight: 1.55 billion (+5.9%/year)



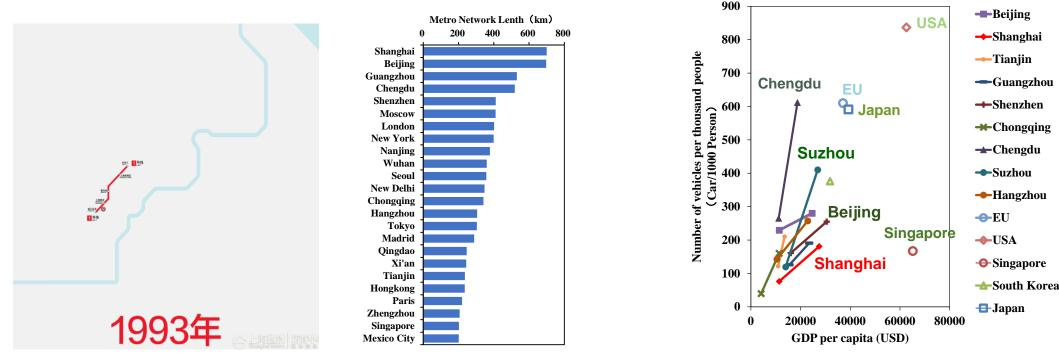


### Public transport priority policies implemented in Shanghai



#### Public transport priority: License control + Rail transit development

- Shanghai synchronously initiated the construction of rail transit system and license control policy
- The total length reached 729 km by 2020, the longest in the world
- The growth rate of vehicle population has been effectively controlled, much lower than other large cities (comparable to the level of Singapore)



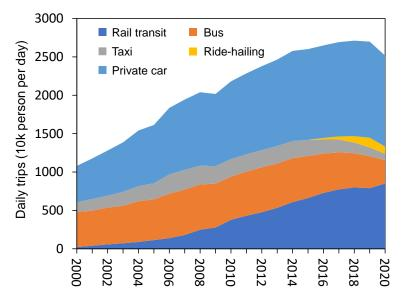
**Evolution of Rail Transit Lines in Shanghai** 

#### Vehicle ownership of large cities in the world

### The proportion of public transport travel continues to increase

- By 2020, the public transport trips accounted for 35% of the total travels, lower than Tokyo, Seoul and London. The proportion of rail transit trips increased from 1% in 2000 to over 20%
- The traffic volume by vehicles in the central urban area has become stable since 2010, and its traffic and environmental pressures have been further alleviated

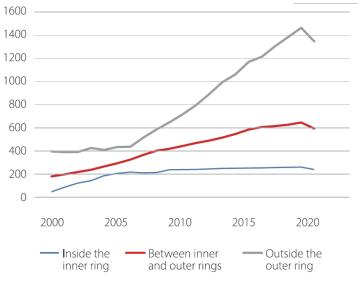




Trips by various modes of motorized transportation

Cities	Slow traffic	Individual traffic	Public transit
Oldoo	Modal split (%)		
London	26.3	38.0	35.7
Paris	40.3	40.1	20.1
New York	37.0	35.6	27.4
Tokyo	37.0	12.0	51.0
Seoul	20.4	23.1	56.5
Singapore	23.0	33.0	44.0
Shanghai	<b>45.0</b>	21.0	35.0
Beijing	40.4	32.1	27.5
Shenzhen	50.0	18.0	32.0
Guangzhou	45.0	25.8	29.2
Chengdu	53.0	21.0	26.0

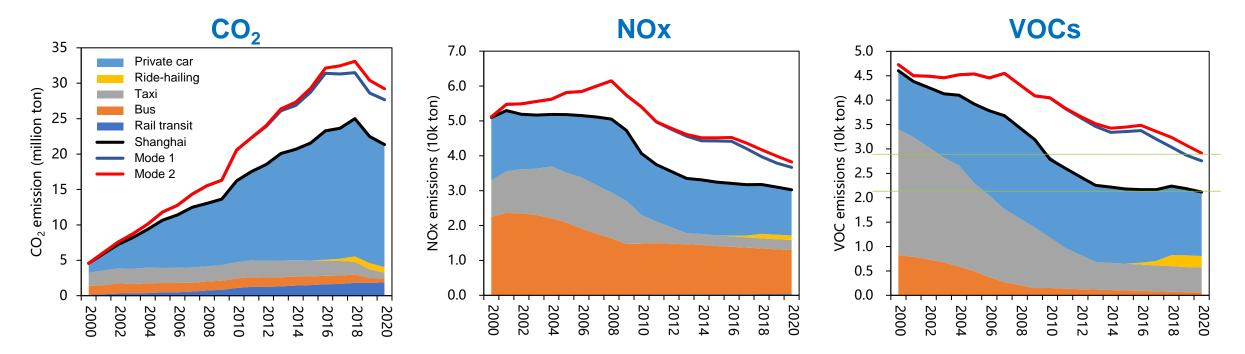
▼ Traffic volume (thousand PCU per day)



Comparison of CO<sub>2</sub> emissions in different transport modes

### Emission reductions by the public transport priority policy

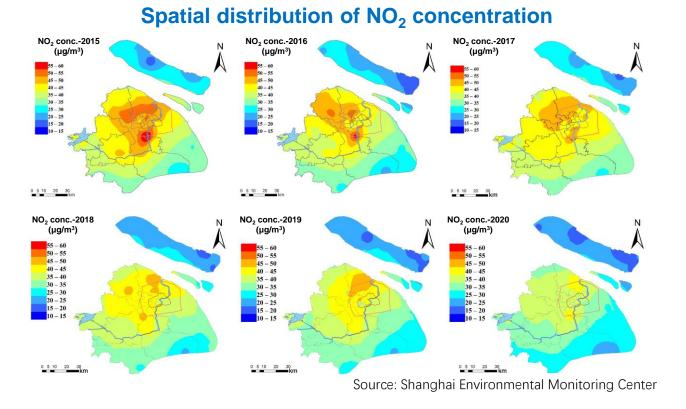
- Vehicle population in Shanghai is expected to be 50%~60% lower than the national average (Mode 1) and the fastest growing city (Mode 2)
- By 2020, total vehicle emissions of CO<sub>2</sub>, NO<sub>x</sub>, and VOCs were reduced by an average of 20%~25% compared to Mode 1 and Mode 2, respectively



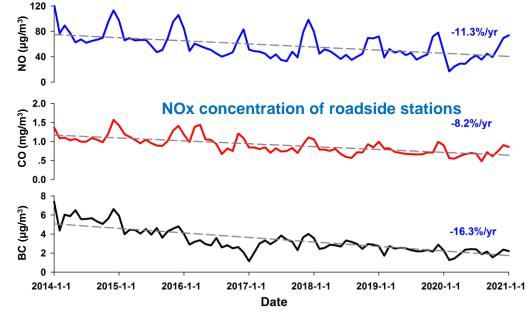
**Emission reductions benefited from the changes of transport modes** 

### Significant improvement in traffic-related air pollution

- The ambient concentrations of NO<sub>2</sub> in urban areas have decreased significantly
- NO, CO, and BC concentrations at urban roadside stations annually decreased by 11.3%, 8.2%, and 16.3%, respectively, since 2014



**Concentration changes at roadside stations** 





### Two Decades of Progress in Vehicle Emission Control: Insights and Opportunities for Asia

#### CHENGDU



**Qinwen Tan** Director Chengdu Academy of Environmental Sciences









# Chengdu: Big data intelligent transportation system for precise emission control

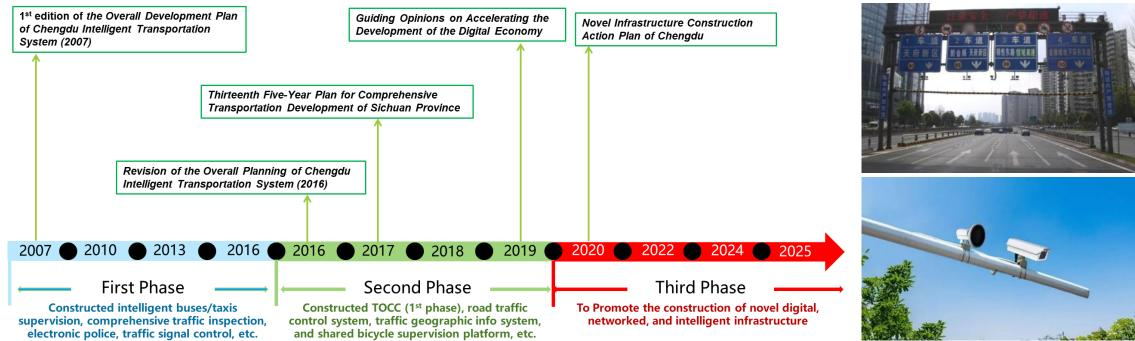
### Qinwen Tan

Chengdu Academy of Environmental Sciences

Nov 15, 2023

### **Development of intelligent transportation systems (ITS)**

- The automobile ownership of Chengdu has exceeded 6.3 million in the mid 2023, making Chengdu the city with the largest vehicle fleet in PRC
- Instead of license control measures, Chengdu emphasizes addressing traffic and environmental issues through intelligent transportation technologies

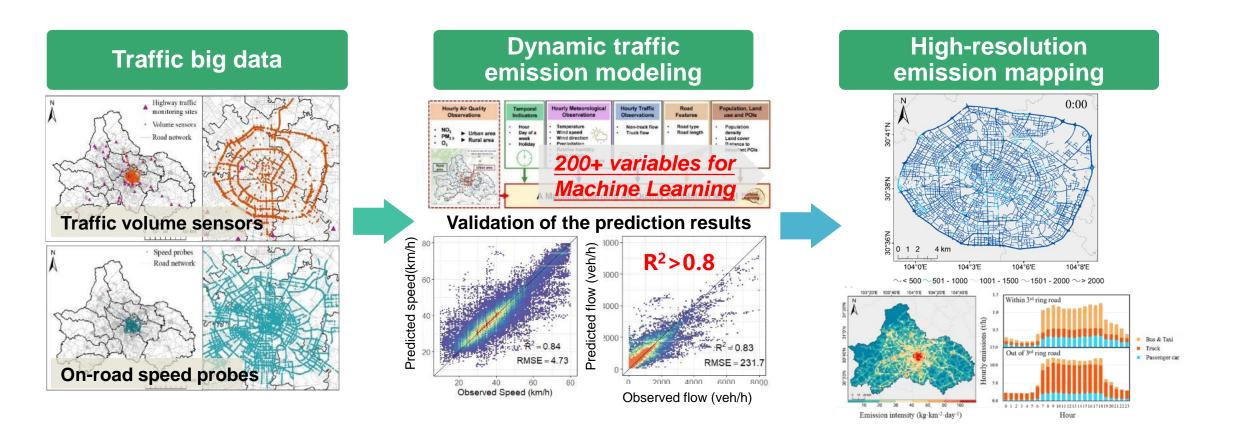


Road traffic sensors

#### **Development of ITS in Chengdu**

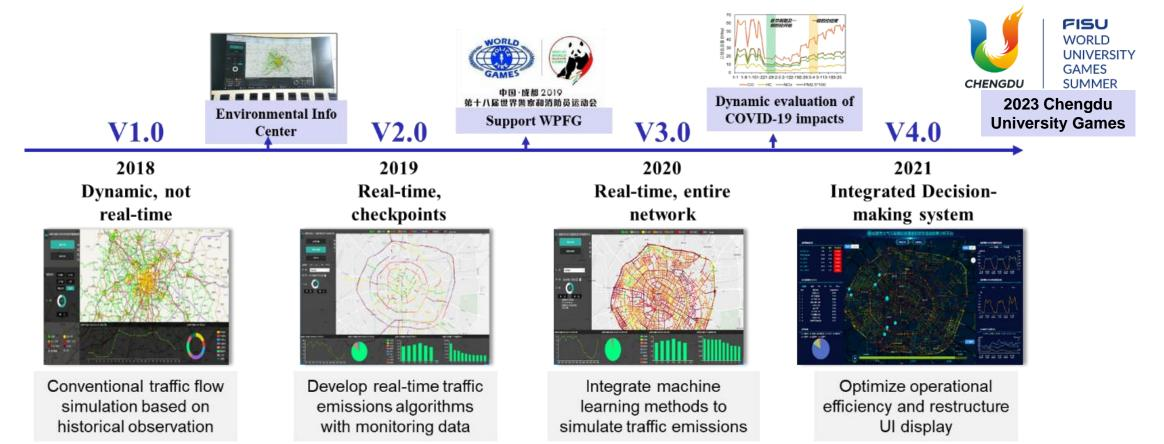
### Dynamic vehicle emission modeling based on ITS

By integrating traffic big data (e.g., 8000+ traffic sensors) and machine learning techniques, Chengdu has developed a data-driven dynamic model and decision-making system for intelligent vehicle emission control



### The evolution of the decision-making system

- Starting from 2018, the system has undergone several rounds of updates and enhancements, aiming for higher resolution and real-time functions
- The latest version supports a 72-hour dynamic tracking of traffic emissions and benefits of vehicle emission control in both short- and long-term scenarios



# Case 1: Tracking vehicle emission changes during the COVID-19 pandemic

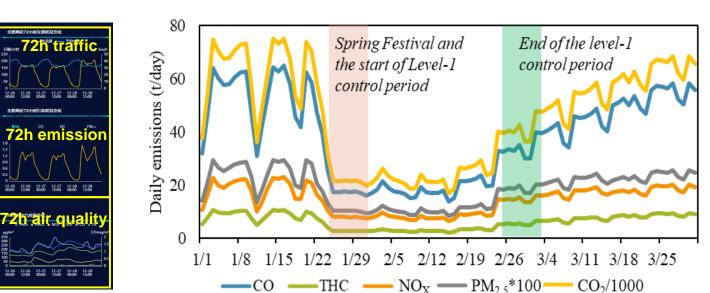
- The pandemic led to a sharp reduction in traffic activities, this system accurately tracked the emission reduction resulting from the traffic changes during the COVID-19
- The traffic flow in Chengdu decreased by 59%, average vehicle speed increased by 16%, resulting a reduction of 50-60% of vehicle emissions in the urban area

#### **Real-time display of traffic and emissions**

**Dynamic link-level emission** 

Hotpoint identification

國務车 💼 出租车 💼 经型货车 💼 公交车 💼 中型货车

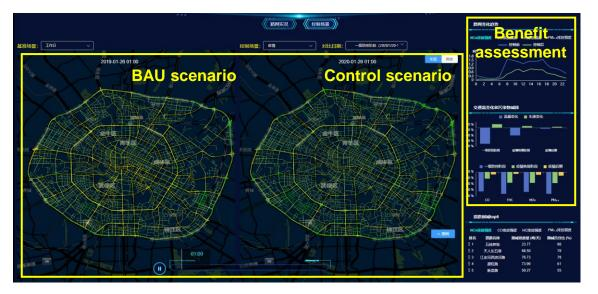


#### **Dynamic tracking during the COVID-19**

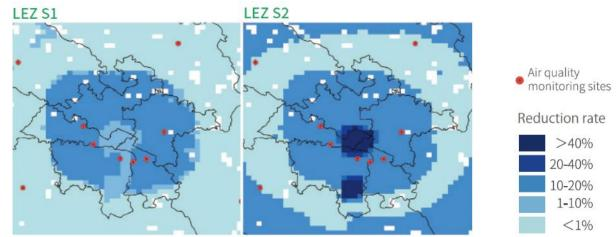
### Case 2: Benefit assessment for low-emission zone policy

- The implementation of the Low Emission Zone (LEZ) policy will significantly reduce traffic intensity and vehicle emissions, leading to improved air quality
- The LEZ policy can be further integrated with NEV promotion as a Green and Low-Carbon Zone that mitigates both air pollution and CO<sub>2</sub> emissions

#### **Policy benefits evaluation**

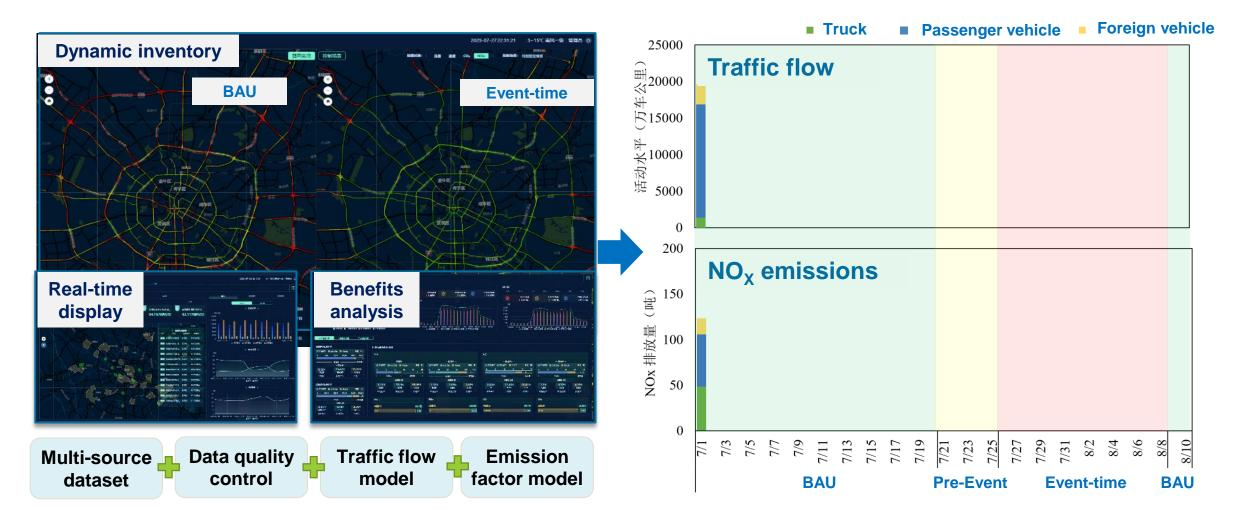


#### $NO_X$ Reduction benefits of LEZ policy



#### Case 3: Application in 2023 Chengdu FISU World University Games

The decision-making system was successfully applied during the Games, supporting real-time tracking of daily traffic and emissions throughout the event





### Two Decades of Progress in Vehicle Emission Control: Insights and Opportunities for Asia

#### SHENZHEN



**Shaojun Zhang** Associate Professor Tsinghua University





ADB





## Shenzhen: A pioneer city promoting new energy vehicles

### **Shaojun Zhang**

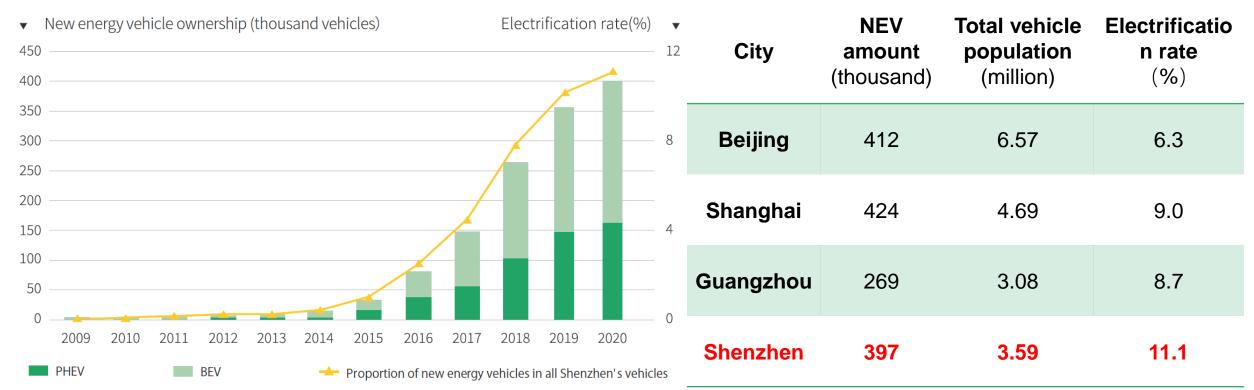
**Tsinghua University** 

Nov. 15 2023

### Shenzhen led the transition to NEVs in PRC

Shenzhen has successfully deployed 400 thousand new energy vehicles (NEVs) by 2020, with the highest electrification rate (11%) among major cities in PRC

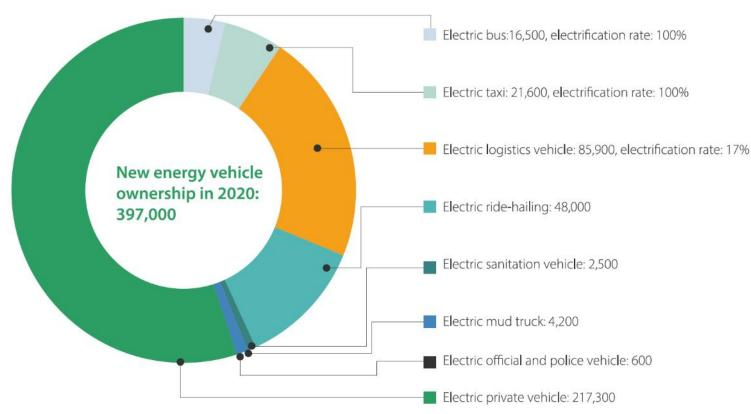
#### The growth of NEVs in Shenzhen, 2009-2020



### Pioneer city of electrification of buses and taxi

- Shenzhen became the first city in the world with **100% electrification of buses and taxis**
- The number of **electric trucks** has ranked the **top across the world** in the past five years

#### **Composition of NEVs promoted in Shenzhen, 2020**









### **Comprehensive supports for the promotion of NEVs**

The rapid e-mobility promotion in Shenzhen are comprehensively supported by the development of infrastructure, industrial chains, subsidies and transportation policies.

#### Supporting infrastructure

- 93,000 public charging piles built
- Vehicle-to-pile ratio of 4.3:1



#### Industry chain development

- More than 2,000 NEV related enterprises
- Highest density of NEV enterprises in the world

#### **Economic subsidies**

国家电网 STATE GRI

2#大型直接 充电松



- Full-lifespan subsidies
- Charging subsidies
- Reduced parking fees

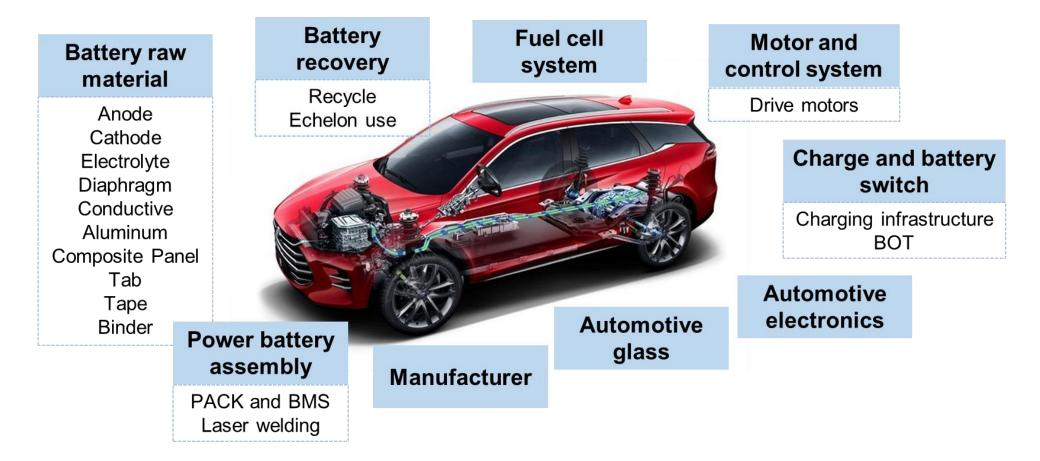
#### **Green logistics zones**



 "Green Logistics Zones" in busiest areas: only allowing electric trucks to enter

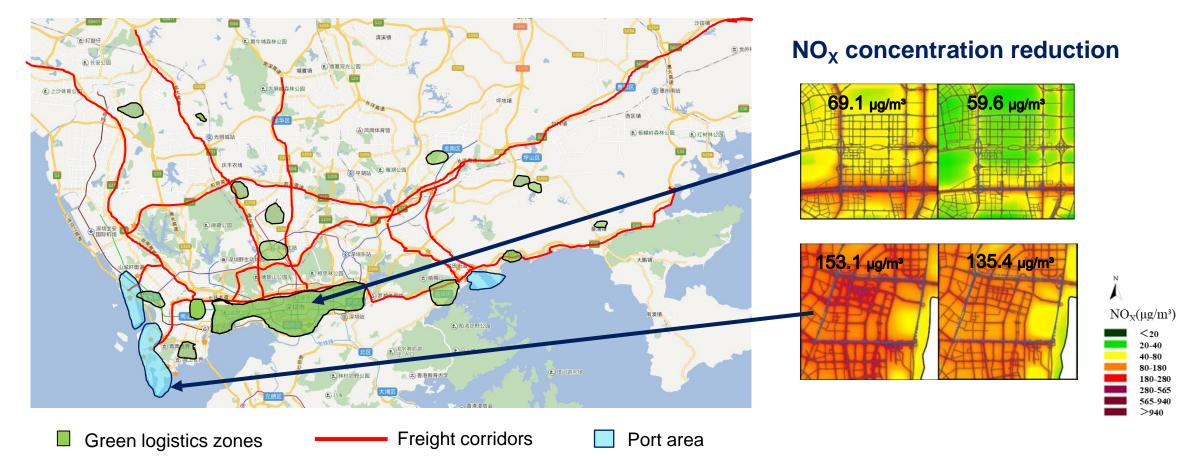
### **Development of the NEV industry chain**

- Shenzhen places great importance on the local ecosystem of the NEV industry
- More than 2,000 NEV-related enterprises gathered in Shenzhen, making it one of the cities with the highest density of NEV enterprises in the world



### Pilot of "Green Logistics Zones"

- Shenzhen took the lead in setting up Green Logistics Zones in busy commercial areas and transportation hubs, which encouraged the adoption of electric logistics vehicles
- Shenzhen had 86,000 electric light-duty trucks by 2020 (electrification rate of 22%)



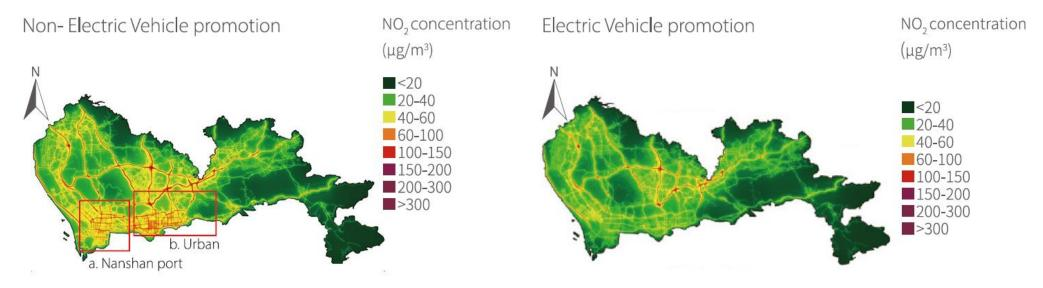
### NEVs deliver air quality improvements and GHG mitigation

The promotion of NEVs has reduced both the air pollutants and GHG emissions



Since 2014, ambient NO<sub>2</sub> concentrations in Shenzhen have significantly improved, with 35% of the improvement attributed to fleet electrification

#### Air quality improvements due to the fleet electrification in Shenzhen





Two Decades of Progress in Vehicle Emission Control: Insights and Opportunities for Asia

#### QUESTIONNAIRE: MOTOR VEHICLE EMISSION REDUCTION



Please scan the QR code to provide your valuable contribution







**ROUNDTABLE DISCUSSION:** Prospectives of leapfrogging and opportunities for Asian cities in mobile source emissions control



Ittipol Pawarmart Head of Automotive Emission Laboratory Thailand's Ministry of Natural Resources and Environment



**Michael P. Walsh** Board Member Emeritus International Council on Clean Transportation



**Ye Wu** Professor Tsinghua University



**Myron Alcanzare** Senior Transport Researcher Clean Air Asia

#### MODERATOR



**Lu Fu** China Director Clean Air Asia







### **Q & A**



Ittipol Pawarmart Head of Automotive Emission Laboratory Thailand's Ministry of Natural Resources and Environment



**Michael P. Walsh** Board Member Emeritus International Council on Clean Transportation



**Ye Wu** Professor Tsinghua University



**Myron Alcanzare** Senior Transport Researcher Clean Air Asia

#### MODERATOR



**Lu Fu** China Director Clean Air Asia








A RETROSPECTIVE AND PROSPECTIVE STUDY ON 20 YEARS' MOBILE SOURCE EMISSIONS CONTROL IN MEGACITIES OF PRC


#### LAUNCH CEREMONY

#### **中国大城市机动车排放控制** 20年历程回顾与展望

A Retrospective and Prospective Study on 20 Years' Mobile Source Emissions Control in Megacities of China



A Retrospective and Prospective Study on 20 Years' Mobile Source Emissions Control in Megacities of China



#### Scan to download



# ASIA WITHOUT AIR POLLUTION

#### QUESTIONNAIRE



Please scan the QR code to provide your valuable contribution







