The views expressed in this presentation are the views of the author/s and do not necessarily reflect the views or policies of the Asian Development Bank, or its Board of Governors, or the governments they represent. ADB does not guarantee the accuracy of the data included in this presentation and accepts no responsibility for any consequence of their use. The countries listed in this presentation do not imply any view on ADB's part as to sovereignty or independent status or necessarily conform to ADB's terminology.



Why is so little invested in clean air?

Sean Maguire

Director of Strategic Partnerships Clean Air Fund

Better Air Quality Conference – Manila, November 17th



 $\mathcal{P}_{\mathcal{P}}$

THE STATE OF GLOBAL AR OUALITY FUNDING 2023

An analysis of international development funding to improve outdoor air quality.

CLEAN

AIR

THE ADVERSE IMPACTS OF AIR POLLUTION, GLOBALLY

CLEAN AIR FUND

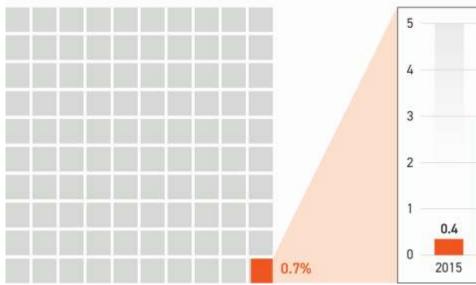
7 million premature deaths annually ^{6,5}	4th most deadly health risk worldwide ⁶	9 out of 10 outdoor air pollution deaths are in LMICs ⁷
570,000 deaths of children under 5 per year ^{c,8}	\$8.1 trillion in annual global health costs ^{d,9}	6.1% reduction in global GDP ^{e,10}
Shortens global average life expectancy by 2.2 years ^{f,11}	Global crop yield losses of between 3-16% ^{g,12}	1.2 billion work days lost globally each year. ¹³

CHRONIC UNDERFUNDING PERSISTS

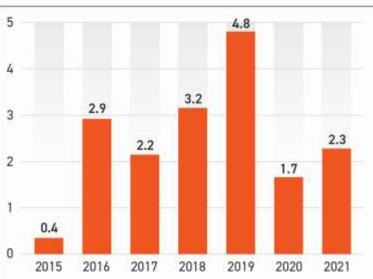
- \$17.3 billion was committed by international development funders to projects focused on tackling outdoor air pollution, cumulatively between 2015 and 2021.
- On average, this represents only 0.7% of total international development funding in the same period.
- In other words, for every \$1,000 spent by a development funder, just \$7 was spent on tackling outdoor air pollution, while there is evidence that \$1 spent on air pollution control can yield at least \$30 in economic benefits.

OUTDOOR AIR QUALITY FUNDING AS A SHARE OF TOTAL INTERNATIONAL DEVELOPMENT COMMITMENTS

Total international development funding, 2015 - 2021



Outdoor air quality funding (USD billion)



CLEAN

AIR

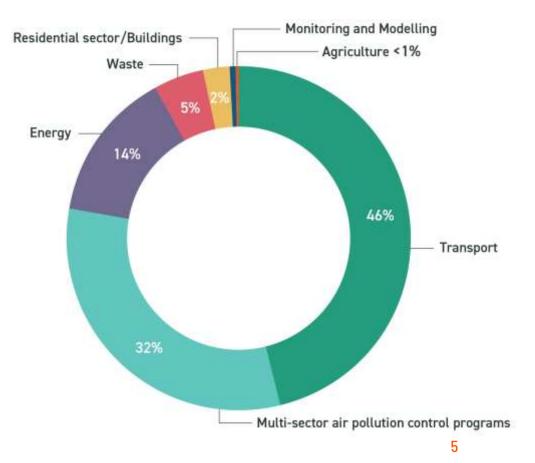
MOST OUTDOOR AIR QUALITY FUNDING WAS CHANNELLED TO TRANSPORT INVESTMENTS FOLLOWED BY MULTI-SECTOR AIR POLLUTION CONTROL PROGRAMS

- Transport projects received the most outdoor air quality funding (46%) in the most recent five years of data.
- For example, investment in cleaner fuels, electric and hybrid vehicles, public transport systems and railways, with an explicit objective of reducing air pollution, as well as facilitating more cycling and walking.
- Large multi-sector air pollution control programs, mostly in East Asia, were the next highest recipient of outdoor air quality funding (32%) at \$4.5 billion.
- The Beijing-Tianjin-Hebei Air Quality Improvement Programme received approximately 65% (\$2.9 billion) of this funding, a major contributor to China's successful "war against pollution"



CLEAN

AIR

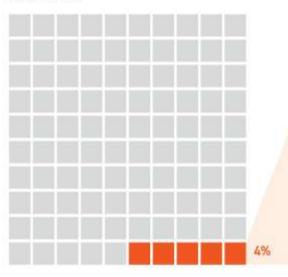


ONLY 4% OF TOTAL DEVELOPMENT FUNDING DELIVERED OUTDOOR CLEAN AIR AIR QUALITY CO-BENEFITS FUND

- Just 4% of total international development was committed to projects with outdoor air quality cobenefits
- This is a more significant share of international development funding.
- This means 96% of international development funding is air qualityagnostic
- Air quality outcomes are overlooked, undervalued, or ignored in many development interventions.

FUNDING WITH OUTDOOR AIR QUALITY CO-BENEFITS AS A SHARE OF TOTAL INTERNATIONAL DEVELOPMENT COMMITMENTS

Total international development finance, 2015 – 2021



Air quality funding (\$ billion)



TOP 10 INTERNATIONAL DEVELOPMENT FUNDERS OF OUTDOOR AIR QUALITY PROJECTS, 2017-2021



- The number of funders investing in outdoor air quality projects is limited
- The top 10 funders provide 97% of total outdoor air quality funding
- Concentration of funding from a handful of funders indicates limited engagement with outdoor air quality by wider funding community
- We need to widen the funding base to more international development funders.

Ranking	Funder	Outdoor air quality funding (\$ million)	Outdoor air quality funding as a % of total int. development finance commitments
1	Japan	5,115	6%
2	Asian Development Bank	5,065	5%
3	Asian Infrastructure Investment Bank	1,246	4%
4	Canada	658	3%
5	Republic of Korea	539	2%
6	World Bank Group	407	0.1%
7	European Bank for Reconstruction and Development	299	1%
8	European Investment Bank	112	0.4%
9	France	93	0.1%
10	USA	64	0.04%
All top 10 funders	13,597		

TOP 10 INTERNATIONAL DEVELOPMENT FUNDERS OF PROJECTS DELIVERING OUTDOOR AIR QUALITY CO-BENEFITS, 2017-2021

- As is the case with dedicated outdoor air quality funding, funding with outdoor air quality co-benefits is largely provided by a small number of the same funders.
- The top 10 provided 85% of the total in the most recent five years for which data is available.

Ranking	Funder	Funding with outdoor air quality co-benefits (\$ million)	Funding with outdoor air quality co-benefits as a % of total int. development finance commitments
1	Asian Development Bank	17,792	16%
2	European Investment Bank	13,235	42%
3	Japan	7,598	8%
4	Inter-American Development Bank	5,953	8%
5	China ^t	5,548	Unknown ^u
6	European Bank for Reconstruction and Development	5 ,1 93	13%
7	World Bank Group	5,106	2%
8	Asian Infrastructure Investment Bank	4,156	14%
9	Germany	2,675	2%
10	France	1,981	3%
A	ll top 10 funders	69,237	

CLEAN

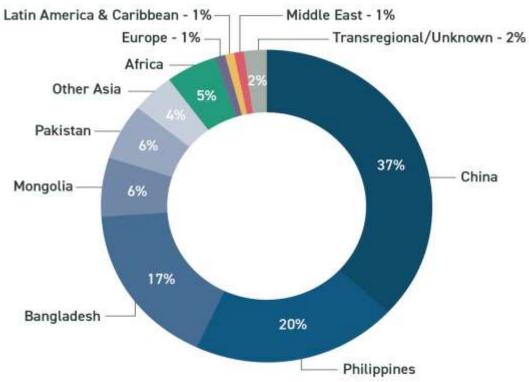
AIR

SPENDING IS CONCENTRATED ON 5 ASIAN COUNTRIES OTHER REGIONS AND COUNTRIES ARE LEFT BEHIND



- From 2017-2021, 86% of outdoor air quality funding was concentrated in only five countries: China, Philippines, Bangladesh, Mongolia and Pakistan.
- This is because of the scale of financing provided by the top three funders – Asian Development Bank, the Japan International Cooperation Agency, and the Asian Infrastructure Investment Bank, which focus their investments on the Asia region.
- Together these funders committed 81% of total outdoor air quality funding in the most recent five years which data is available.
- Coherent, government-led programmes for air quality improvements in these countries made it possible for them to attract development funding.

OUTDOOR AIR QUALITY FUNDING BY REGION OF DESTINATION, 2017-2021



BREAKDOWN OF 'OTHER ASIA' CATEGORY (2017 - 2021)

- Other Asian countries received \$550m between them
- Many countries with high pollution levels are potentially being left behind.
- India and Nepal have the highest populationweighted annual average PM2.5 exposure; yeach get less than 1% of the total funding.
- Domestic funding is important too but is not sufficient. More international development support is needed for more countries in Asia.

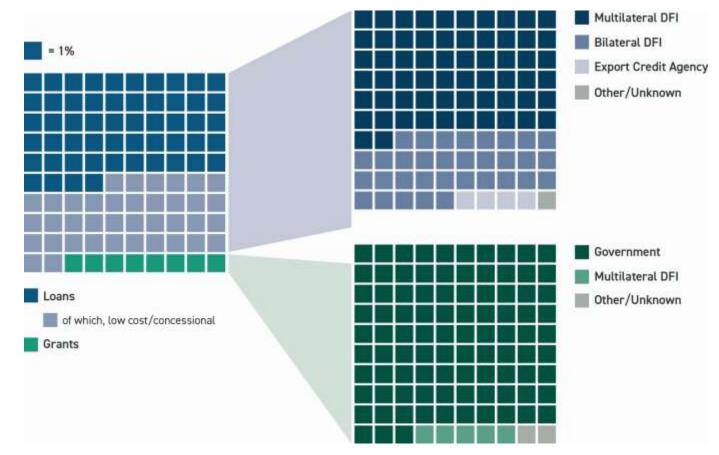
Country	USD mn	% of Other
Country Uzbekistan		Asia Funding
	209.0	38%
Kyrgyzstan	100.6	18%
India	97.9	18%
Cambodia	77.7	14%
Unspecified/Oceania	18.9	3%
Vietnam	17.6	3%
Nepal	11.8	2%
Unspecified/Far East Asia	5.7	1%
Marshall Islands	4.1	1%
Indonesia	4.0	1%
Myanmar	3.6	1%
Malaysia	1.4	0%
Tajikistan	0.5	0%
Unspecified/Central Asia	0.5	0%
Thailand	0.4	0%
Korea, Democratic People's		
Republic	0.4	0%
Kazakhstan	0.3	0%
Unspecified/South Asia	0.2	0%
Lao PDR	0.0	0%
Wallis and Futuna	0.0	0%
Total	554.6	100%



GRANT FUNDING WAS ONLY 8% OF OUTDOOR AIR QUALITY FUNDING MORE GRANT FUNDING IS NEEDED

- Most outdoor air quality funding was loans (92%, or \$12.9 billion), of which \$5.3 billion was low-cost/concessional.
- Grants were the remaining 8% of air quality funding, largely from governments.
- Such funding is a vital resource to improve air quality by facilitating capacity building and technical assistance.
- Recipients favour grants since they avoid worsening debt positions in countries often already facing debt distress.

OUTDOOR AIR QUALITY FUNDING BY INSTRUMENT AND TYPE OF FUNDER, 2017-2021



CLEAN

AIR

MANY FINANCIAL INSTRUMENTS HAVE NEVER BEEN USED FOR AIR QUALITY

- Deploying a diverse range of financial instruments could promote a more effective use of public resources to de-risk investments in those sectors that present attractive returns for private investors.
- Public resources could then be directed towards air pollution control programs and monitoring and modelling projects

Category	Instrument	Used for dedicated air quality projects	
	Grants		
Grants, debt and equity	Debt		
	Equity		
	Green bonds	Proposed	
Secondary conital	Social bonds	×	
Secondary capital market instruments	Sustainability bonds	×	
	Sovereign bonds	\checkmark	
	Green sukuk	×	
	Results-based funding		
Results-based finance	Carbon finance	×	
instruments	Environmental impact bonds	×	
	Sustainability-linked bonds	×	
Structured finance	Aggregation	×	
	Securitization	×	
mechanisms	Pooled procurement	×	
	Currency hedging		
Risk mitigation	instruments	×	
instruments	Guarantees		
	Insurance products	√	

PLEASE REMEMBER THESE 3 KEY MESSAGES

Chronic underfunding persists

All funders should...

Substantially increase air quality funding commitments Account for co-benefits of air quality interventions Tailor financial strategies to tackle investment barriers Partner with other public and private investors to reduce risks and bring in new sources of finance

2 Funding is focused on middle income Asia. Others are missing out

Early signs of a positive shift on fossil fuel funding are emerging

In 2021, \$2.3 billion was spent on air pollution, while \$1.5 billion went to fossil fuel-prolonging projects

Actively push air quality up governments' agendas to stimulate demand for funding

- Increase grant and concessional finance;
- ensure funding reaches all countries and regions in need;
- ensure key sectors such as agriculture and waste are not left behind

Swiftly phase out funding of new fossil fuel-prolonging activities, and redirect capital to air quality projects

CLEAN

AIR

CLEAN AIR FUND

Visible leadership on air pollution is critical Make it part of your mission statement

"Young people deserve clean air, clean water, healthcare and decent jobs"

Ajay Banga, World Bank President,

October 2023



THANK YOU

20 St Thomas Street London SE1 9RS

15

info@cleanairfund.org

R

www.cleanairfund.org

@cleanairfund

CLEAN AIR FUND