Overview of World Bank portfolio and engagement strategy in Pakistan

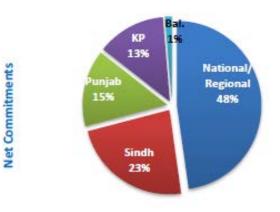
August 23, 2023

This is not an ADB material. The views expressed in this document are the views of the author/s and/or their organizations and do not necessarily reflect the views or policies of the Asian Development Bank, or its Board of Governors, or the governments they represent. ADB does not guarantee the accuracy and/or completeness of the material's contents, and accepts no responsibility for any direct or indirect consequence of their use or reliance, whether wholly or partially. Please feel free to contact the authors directly should you have queries.

Portfolio Snapshot

ACTIVE PROJECTS	NET COMMT.(\$M)	NET COMMT.(\$M) TOTAL DISB.(\$M) FY23 N		
60 Operations	15,033	6,320	2,107.5	

Projects by Financing Instruments	(excluding co-financings)					
Instruments	No. of Projects	Net Commt. (\$m)		Total Undisb Bal. (\$m)	% Disbursed	
IPF	42	10,312	3,441	6,607	34%	
IPF with DLI	7	1,451	741	692	52%	
PforR	11	3,090	2,076	899	70%	
DPF	0	0	0	0		
Total	60	14,853	6,257	8,198		



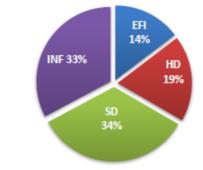
Portfolio by Regions (

(excluding co-financings)

Region	No. of Projects	Net Commt. (\$m)		Total Undisb Bal. (\$m)	% Disbursed
Regional	1	185	125	46	73%
National	19	6,911	3,659	3023	55%
Sindh	15	3,437	1,077	2386	31%
Punjab	10	2,176	824	1234	40%
Khyber Pakhtunkhwa	11	1,947	476	1416	25%
Balochistan	4	197	97	94	51%
Total	60	14,853	6,257	8,198	

Portfolio Snapshot

Projects by Practice Groups (excluding co-financings)						
Practice Groups	No. of Projects	Net Commt. (\$m)		Total Undisb Bal. (\$m)	% Disbursed	
Eq. Growth, Fin. & Institutions (EFI)	13	2,178	1,515	626	71%	
Human Development (HD)	12	2,774	1,418	1261	53%	
Sustainable Development (SD)	25	5,031	1,938	2996	39%	
Infrastructure (INF)	10	4,871	1,386	3315	29%	
Total	60	14,853	6,257	8,198		

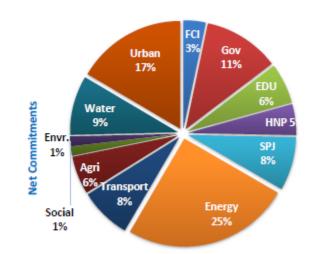


Net Commitments

Projects by Themes

(excluding co-financings)

Global Practices	No. of Projects	Net Commt. (\$m)	Total Disbs. (\$m)	Total Undisb Bal. (\$m)	% Disbursed
Eq. Growth, Fin. & Institutions					
Finance, Competitiveness and Innovati	4	487	364	115	76%
Governance	9	1,691	1,152	511	69%
Human Development					
Education	4	900	366	500	42%
Health, Nutrition & Population	4	685	269	427	39%
Social Protection & Jobs	4	1,189	783	335	70%
Infrastructure					
Energy & Extractives	7	3,728	1,379	2206	38%
Transport	3	1,143	7	1109	1%
Sustainable Development					
Agriculture and Food	6	845	528	306	63%
Environment, Natural Resources & the	1	200	129	58	69%
Social Sustainability and Inclusion	2	215	13	202	6%
Water	6	1,317	242	1040	19%
Urban, Resilience and Land	10	2,454	1,027	1390	42%
Total	60	14,853	6,257	8,198	



Climate change is already having devastating effects

Unprecedented floods in 2022



of the country under water

casualties

1,700

people affected

33M

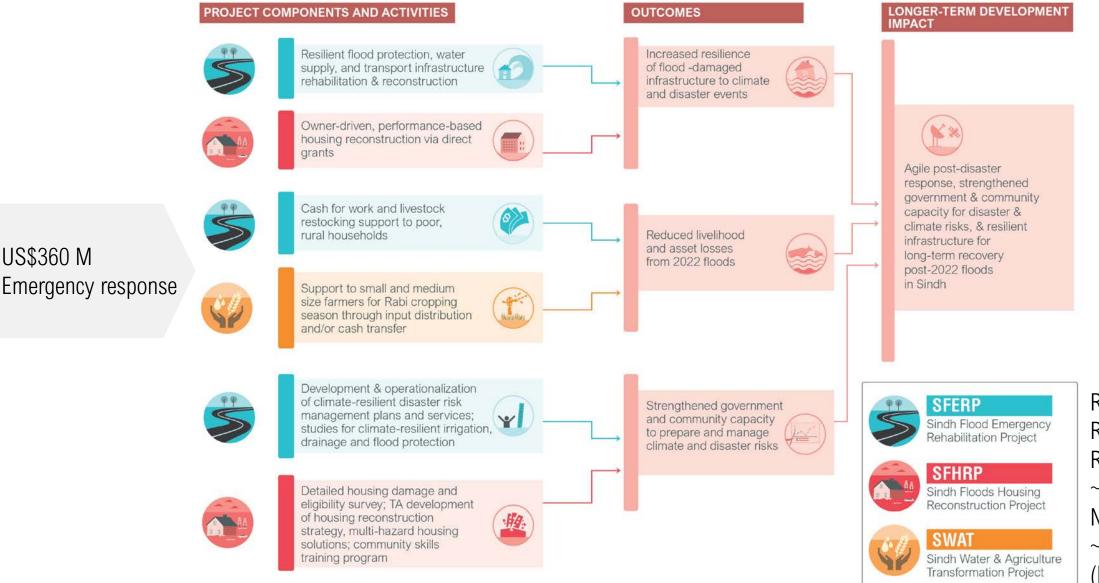
\$16Bn

recovery needs

Following an unprecedented heatwave

Flood Response

US\$360 M



Reconstruction & Rehabilitation Reprioritized: ~\$100M New: ~US\$1300 m (Dec 2022)



KP Rural Investment and Institutional Support Project Components

- Multisectoral Investments and Improved Service Delivery (US\$90m)
 - Infrastructure investments in water supply, agriculture
 - Service Delivery Facilities at district and connecting roads
- Institutional Development (US\$55m)
 - Strengthening Village Council and conditional grants
 - Tehsil centers for service delivery
- Emergency Flood Response (US\$50m)
- Project Management, M&E (US\$5m)
- Contingent Emergency Response Component (CERC)

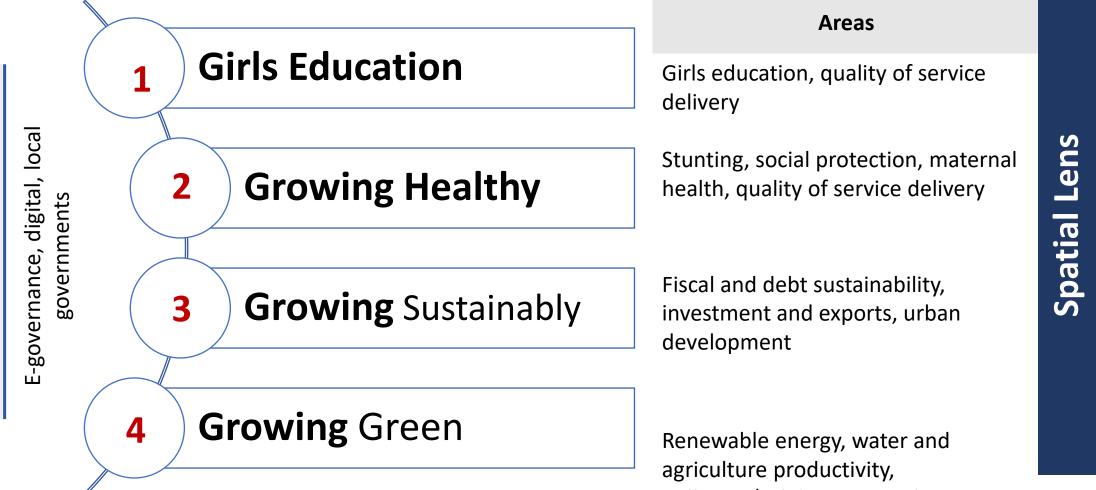
Integrated Flood Resilience and Adaptation Project

- Component 1: Community Infrastructure Rehabilitation (US\$50 million equivalent)
 - Rehabilitation of Irrigation and Flood Control Infrastructure (US\$25m)
 - Restoration of Water Supply Schemes (US\$10m)
 - Reconstruction and Rehabilitation of Roads and Bridges (US\$10m)
 - Restoration of Small Community Facilities (US\$5m).
- Strengthening Hydromet and Climate Services (US\$40m)
 - Modernization of the Observation Infrastructure, Data Management, and Forecasting Systems (US\$30m)
 - Provision of Technical Assistance, Institutional Strengthening, and Capacity Building (US\$10m)
- Resilient Housing Reconstruction and Restoration (US\$75m)
 - Beneficiary-driven Housing Reconstruction Grants (US\$60m)
 - Technical Assistance and Institutional Strengthening (US\$15m)
- Livelihood Support and Watershed Management (US\$40m)
- Project Management, Technical Assistance, and Institutional Strengthening (US\$8m)
- Contingent Emergency Response (US\$0m)

The Country Partnership Framework 2023-2027

Governance

Improved



pollution/solid waste, resilience

gging regions, cities

Medium Term WBG Focus Areas

1. Girls and Boys Learning:

• <u>Reduce Learning Poverty</u> for Girls and Boys and improve Learning Quality

2. Growing Healthy:

- <u>Reduce Stunting</u>
- Improve quality of and access to <u>health systems</u> and services

3. Protecting the Most Vulnerable:

• <u>Reduce vulnerability</u> of the poor, especially women, against shocks

4. Growing Greener and More Resilient:

- Decarbonize the economy
- Increase resilience to <u>climate change</u>
- Increasing productivity and sustainability of the <u>agriculture sector</u> in face of climate change

5. Grow Faster and Sustainably:

- Improve fiscal and debt sustainability
- Increase private investment and exports
- Increase sustainability of <u>urban infrastructure and services</u>

Overview of World Bank portfolio and engagement strategy in Pakistan

August 23, 2023

