Udemy for Government




Shelley Osborne, Vice President of Learning

This is not an ADB material. The views expressed in this document are the views of the author/s and/or their organizations and do not necessarily reflect the views or policies of the Asian Development Bank, or its Board of Governors, or the governments they represent. ADB does not guarantee the accuracy and/or completeness of the material's contents, and accepts no responsibility for any direct or indirect consequence of their use or reliance, whether wholly or partially. Please feel free to contact the authors directly should you have queries.

Disruption vs. Innovation










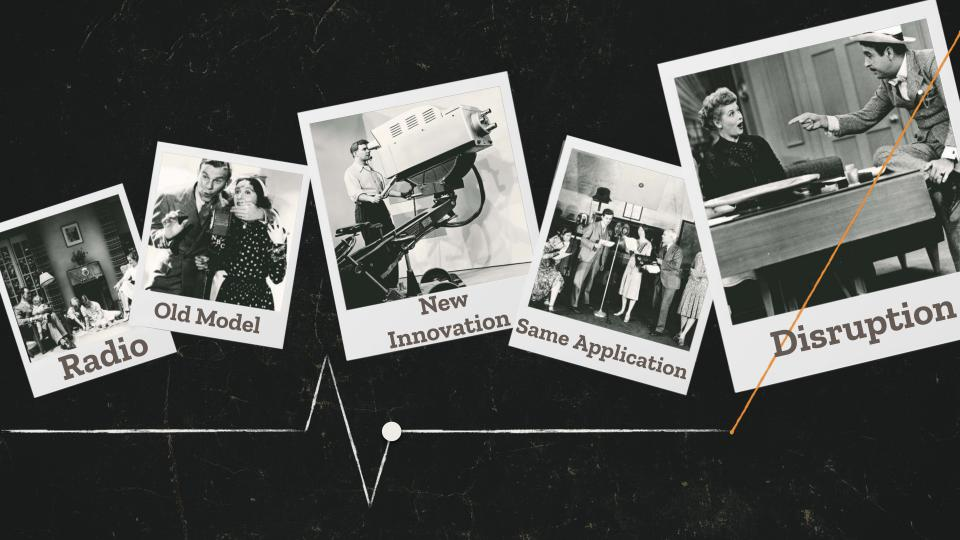












We look at the present through a rearview mirror. **We march backwards into the future.**

Marshall McLuhan, 1967

So, how much has changed with education?

We help companies achieve this mission through the world's largest learning marketplace

150k Marketplace courses

Millions of

Global learners

57k Subject matter experts

Confidential



A dynamic model powered by data and human insights





4k high-quality courses vetted by our team

Our Content team continuously monitors the collection for course quality and relevance based on:

- Consumer demand
- Average rating
- Instructor responsiveness
- Demand across our customers



Content curation that meets the needs of global learners

Largest learning marketplace:

• In-demand skills are surfaced through the data of **50 million** people learning

Dynamic curation through:

- **Ratings and reviews:** signal quality and relevancy
- Instructor quality: responsiveness and activeness
- **Consumer demand:** data across learners and customers

Strategic content acquisition:

 Team of expert content strategists to address customer feedback and forward-looking trends

Microsoft Excel – Data Analysis with Excel Pivot Tables

Chris Dutton

★ ★ ★ ★ ★ 2,985 Reviews



4.7

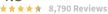
"Clear and concise explanations, hands on of practice! Really awesome course!! Chris responses to any kind of questions were really prompt and thorough. Certainly one of the best courses for pivot tables (if not the best) in Udemv!"



"The best course to master Pive teacher, all lectures are in depth my Pivot Table skills." 4.5

7 Scientifically Proven Steps to Increase Your Influence

Vanessa van Edwards





"Vanesa's presence throughout the whole course is admirable. She truly lives what she preaches and one can implement her proven tips right away and notice a difference. I loved not only the content, but the delivery itself. Made me smirk and sometimes even laugh out loud. Thanks for providing such an important resource. I'm a fan!"



"I absolutely LOVED this course! I consider myself as a little "weird" and have battled some insecurity most of life. I am definitely more empowered and confident that using this knowledge will increase my influence and help to better connect with others around me."

4,000+ top rated courses based on customer demand and market

trends



Feedback loop ensures quality content

Insights to build comprehensive course

• Marketplace data sets up instructor for success

Quality assurance:

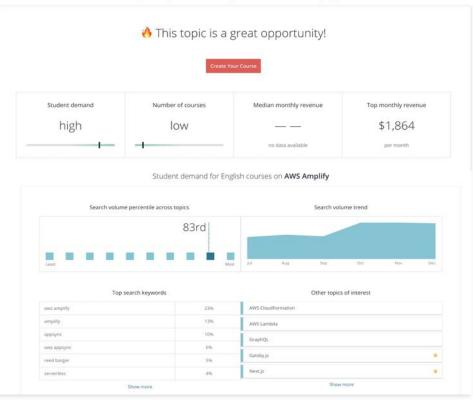
• Ratings and reviews for active feedback to instructors

Content freshness:

• Instructors are incentivized to create the most up to date course

Access to Instructors:

• QA to ensure deeper understanding of material



Learner-centric focus drives engagement

Personalized Discovery:

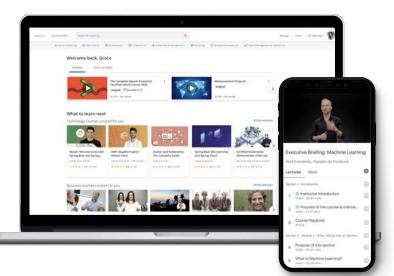
• Enhanced content matching for more relevancy and impact

Power of Choice:

• Courses range in instructors, teaching styles, and content

Seamless Experience:

• Ease of use through web and mobile for optimal learning





From functional training to learner outcomes



Skills & Content

Business Leaders:

- Manager Training
- Building a culture of feedback
- Communication and collaboration

Tech Teams:

- IT Certifications
- Cloud Infrastructure
- Data Visualization

Desired outcomes

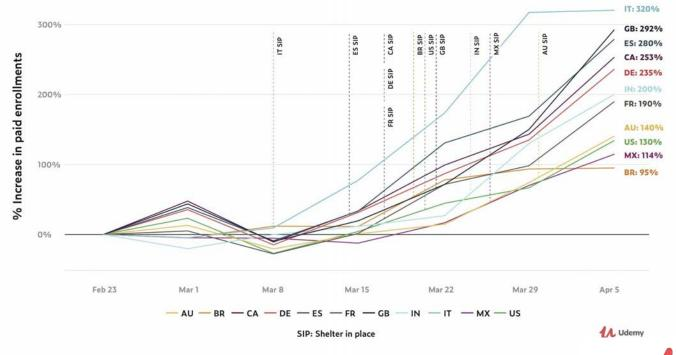
- Improve employee engagement
- scores

(T)

- Career progression for
- employees higher retention
- Increased cybersecurity
- measures
- Improved customer experience




Global demand for learning





Increase in learning for key topics around the world



Highest percent increase in enrollments by country 21 days before and after respective shelter-in-place orders



Increase in learning for key topics in Asia since March

Bangladesh

Communication Skills ↑600% Leadership ↑500% Business Analysis ↑307%

Indonesia

Financial Accounting **^551%** Video Production **^243%** Database Programming **^229%**

Nepal

Dart Programming ↑**371%** Google Flutter ↑**271%** Financial Analysis ↑**193%**

India

Psychology ↑**487%** Civil Engineering ↑**474%** Interior Design ↑**460%**

Malaysia

Business English ↑**1,010%** Agile ↑**688%** Excel Charts ↑**360%**

Philippines

CCNP Enterprise **↑400%** Focus Mastery **↑350%** Social Media Management **↑261%**

