This is not an ADB material. The views expressed in this document are the views of the author/s and/or their organizations and do not necessarily reflect the views or policies of the Asian Development Bank, or its Board of Governors, or the governments they represent. ADB does not guarantee the accuracy and/or completeness of the material's contents, and accepts no responsibility for any direct or indirect consequence of their use or reliance, whether wholly or partially. Please feel free to contact the authors directly should you have queries.

ETRI & ICT Innovation Ecosystem

April 11, 2019







1. National Innovation Environment

2. ETRI

1. Innovation Nation

Innovation Driven Society

2018 Bloomberg Innovation Index Rankings





Patent activity



R&D intensity





Tertiary efficiency

* Source: Bloomberg Innovation Index (2018)

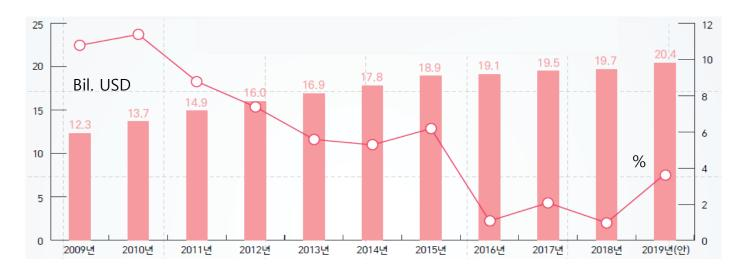
Invest Korea, http://www.investkorea.org/en/innovation/infra.do



2. National R&D Budget

R&D Investment

- Total National R&D Budget
 - 20.4 Bil. USD in 2019
 - 4IR, Energy/Bio, SME

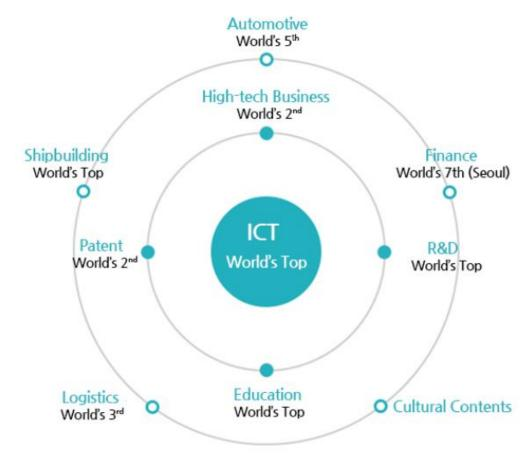


National ICT R&D Budget : - 2.37 bil. USD(2018) -> 2.44 bil. USD(2019)

Source : R&D KIOSK, MSICT, 2019

3. Industry Portfolio

ICT Convergence & Industry Capability



* Source : KAMA, Bloomberg, Z/Yen group, Nikkei, WIPO, OECD, ACI (2015)

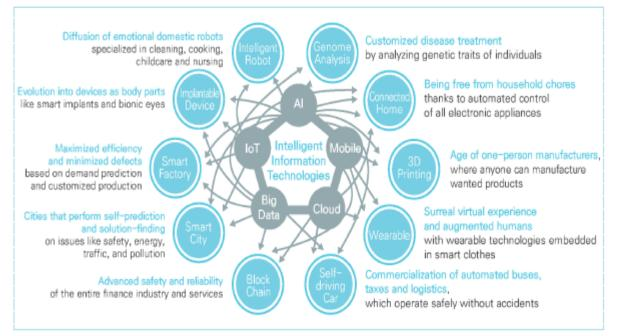
Invest Korea, http://www.investkorea.org/en/innovation/infra.do

4.4IR

ICT Policy & 4IR Technology

○ Progress of new ICT Development :

- AI, Mobile Service, Cloud Computing, Big Data, IoT
- Advancement of Convergence Infrastructure :
 - Giga Internet, 5G Mobile



Source: Ministries of the Republic of Korea, 2016 Comprehensive Mid and Long-term Measures for the Intelligent Information Society

Source : 2017 National Informatization White Paper, NIA

ETRI

1. National Innovation Environment

2. ETRI

1. ETRI at a glance

Vision : ICT Innovator Leading the 4th Industrial Revolution

Leader in the ICT Technology development.





Founded in 1976



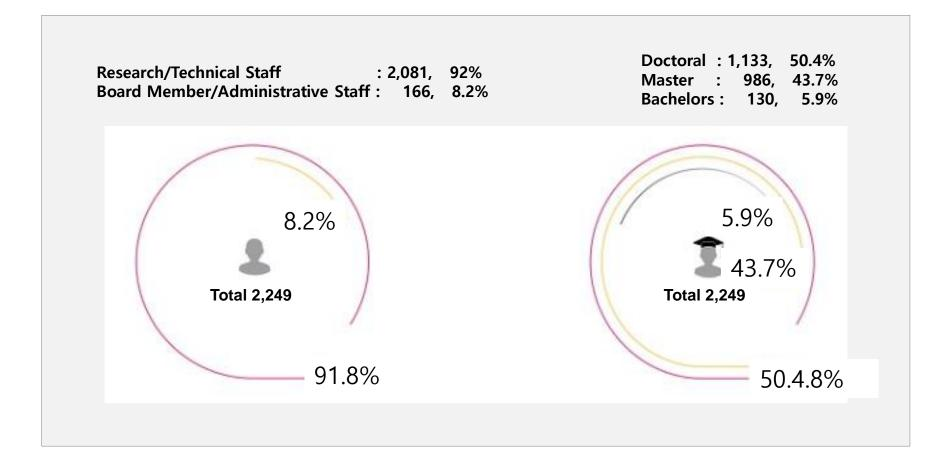
• Head office :DaeJeon, Korea - 3 branches, 2 overseas offices (US, China)



- Scope of area
- R&D in ICT area
- Strategic Planning for national R&D Policy
- Engineering support for SMEs
- Leading international standardization activities

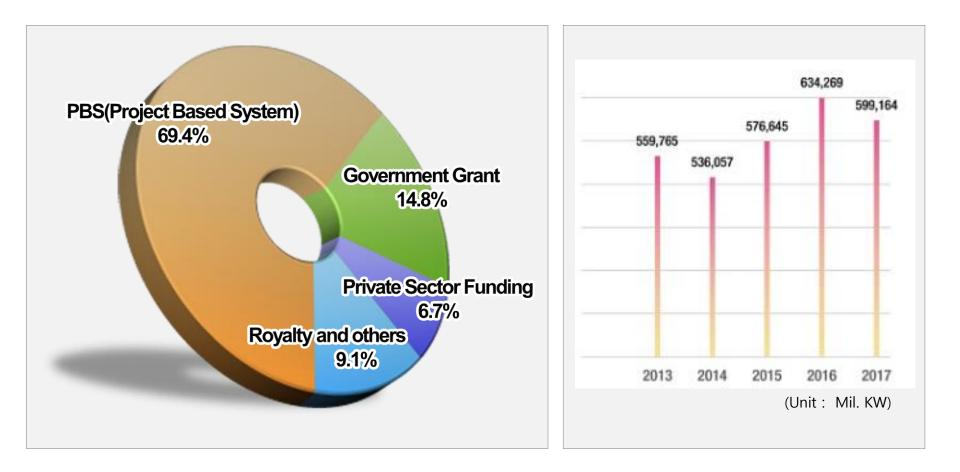
2. Personal Status

Total : 2,249(as of Nov. 2018)

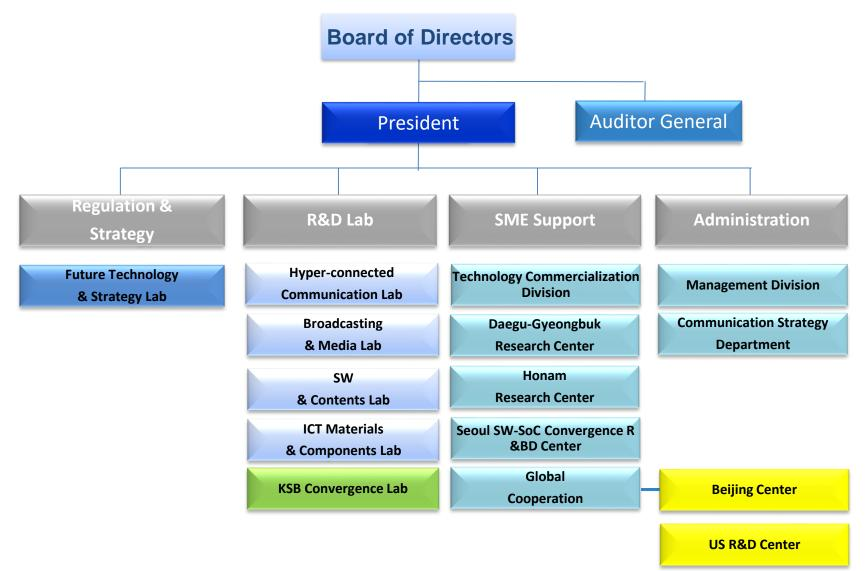


3. R&D Budget

R&D Budget: 560 Million USD(2018)



4. Organization



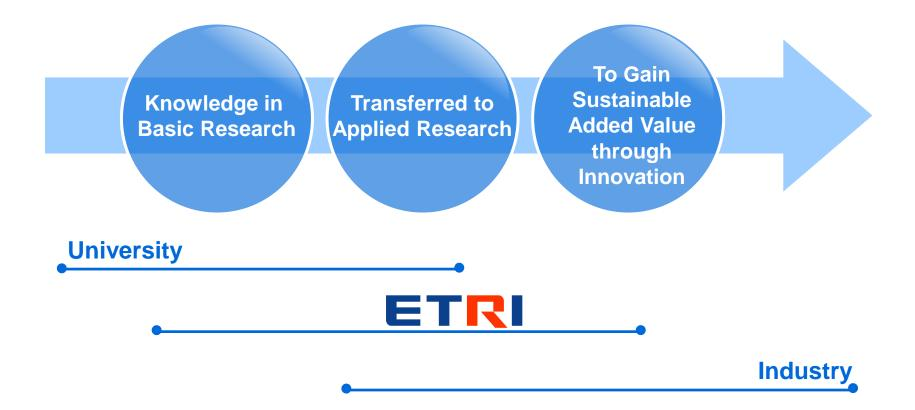
5. ETRI in National R&D Structure

- Policy
- Project Fund
- Technology Development
- Technology License

- Commercialization
- Royalty Sharing

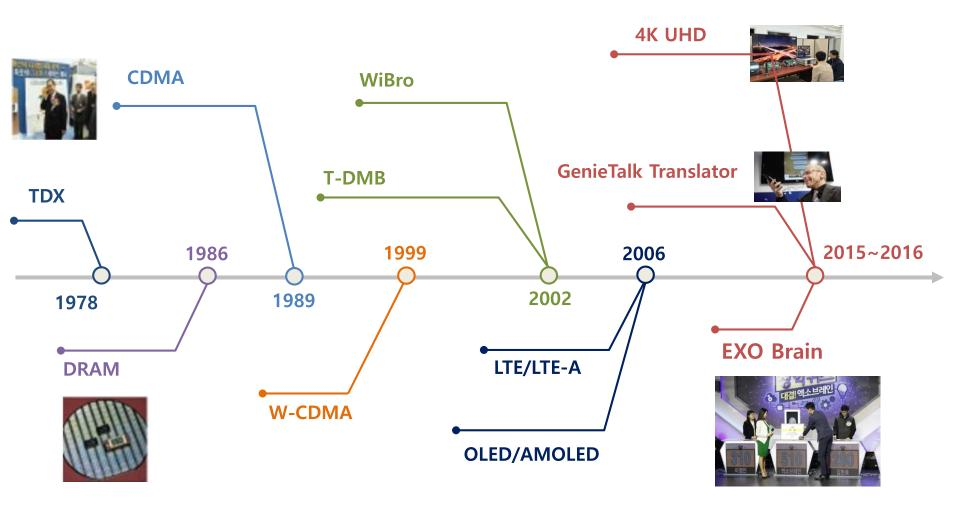


6. ETRI in an Innovation Ecosystem



- Strong Integration with Academia
- Demand Driven Research Combined with Scientific Excellence
- Professional R&D Services for Industry

TDX/CDMA to Genie Talk/EXO Brain



8. Major Achievement (DRAM)

Single Export Item(2018): 126.7 Bil. USD

DRAM Case	
R&D Period	Oct. 1986 ~ Mar. 1993
Budget	277.9 Bil. KRW
Manpower	2,172 M/Y
Host & Participants	ETRI Goldstar, Samsung, Hyundai
Royalty Income	77.3 Bil. KRW(1993 ~ 2002)
Economic Ripple Effect	18.89 Tril. KRW (as of 2011)

Source : 35 Years of History of ETRI, ETRI, 2012

9. Major Achievement (CDMA)

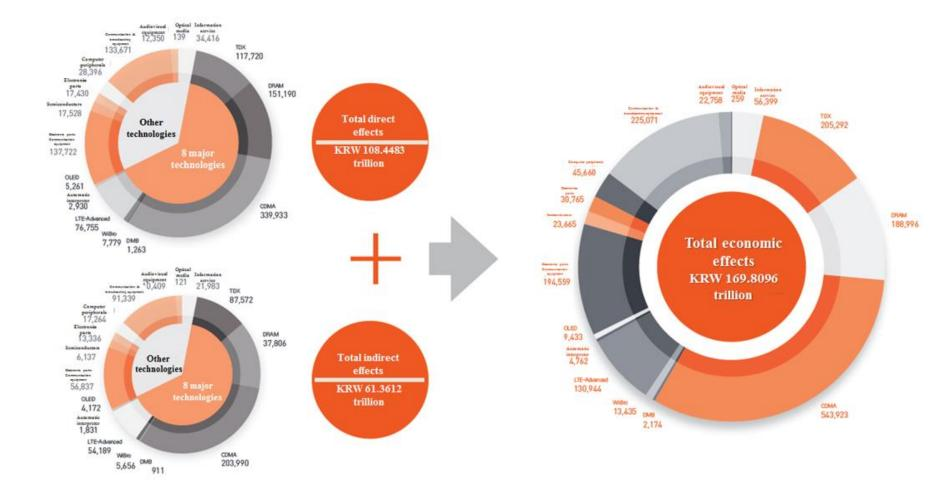
Mobile Vendor Market Share Worldwide(2018): 1) Samsung(31.49%), 2) Apple(22.35%), 3) Huawei(8.56%)

Source : statcounter, GlobalStats

CDMA Case	
R&D Period	Jan. 1989 ~ 1996
Budget	99.6 Bil. KRW
Manpower	1,042 M/Y
Host & Participants	ETRI LG, Samsung, Hyundai, Macson Electronics
Royalty Income (1997 ~ 2008)	318.3 Bil. KRW(Oversea) 25 Bil. KRW(Korean Companies)
Economic Ripple Effect	54.39 Tril. KRW (as of 2011)

Source : 35 Years of History of ETRI, ETRI, 2012

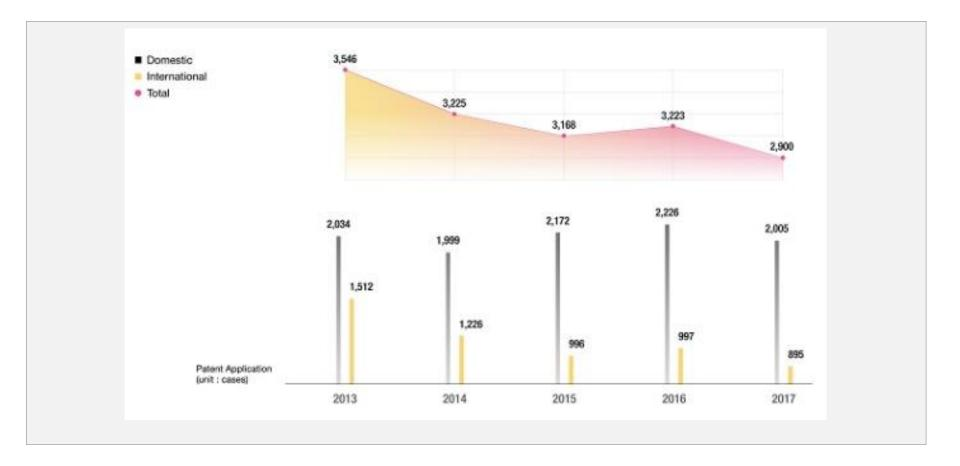
10. Total Economic Ripple Effects of ETRI



Source : 35 Years of History of ETRI, ETRI, 2012

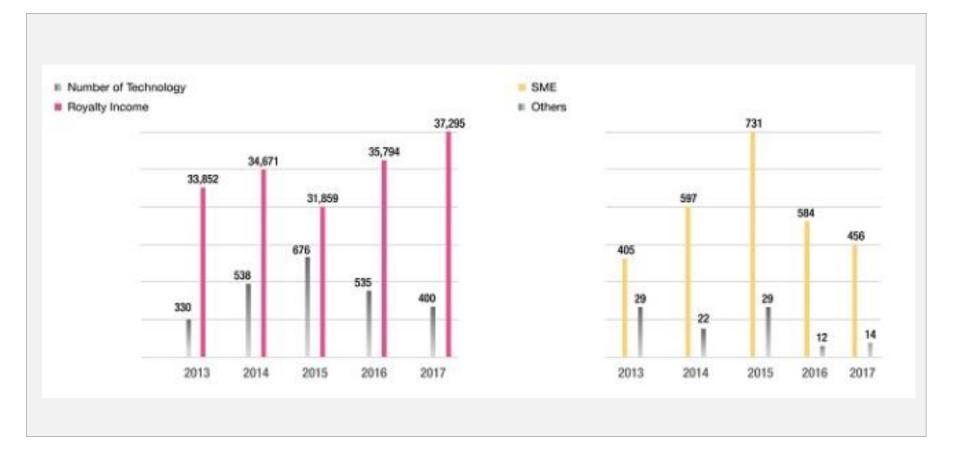
11. Patent Applications

No of Patent Application : 16,062(total of past 5 years)



12. Technology Transfer

<u>No of Technology/Royalty Income : 2,479 Cases/174 Bil. KRW</u> (total of past 5 years)



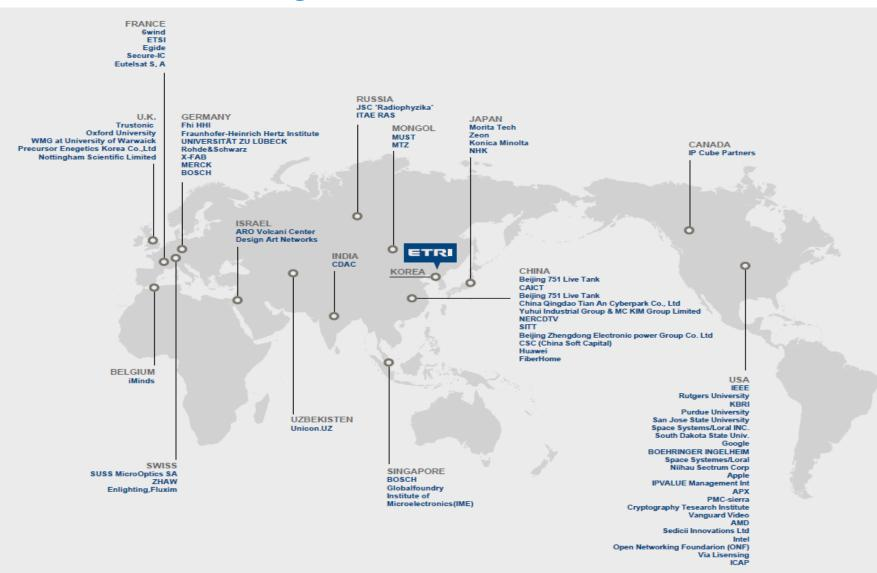
13. Partners for Innovations



ETRI

14. Global R&D Cooperation Partners

31 Countries, 129 Organizations



15. Your Best ICT Partner - ETRI

Strong and reliable R&D resource

- More than 2,000 engineers, 500 projects yearly
- Successful developments for commercialization
- Abundant experiences for commercialization
 - TDX, CDMA, IPTV, DMB and Security technology
 - Progressive P&D projects with industry
- Wide range of network for success
 - Government
 - Industries (telcos, worldwide)
 - Universities (10 Open Labs)
- Strong leadership
- Government-Industry- Academy

ETRI





Dr. Ilsue Roh International Cooperation Division isroh@etri.re.kr 82-10-7668-0365