PEFA

How the PEFA framework can make a difference

Asian Development Bank August 22, 2016

Lewis Hawke Head of PEFA Secretariat

Improving public financial management. Supporting sustainable development.

This is not an ADB material. The views expressed in this document are the views of the author/s and/or their organizations and do not necessarily reflect the views or policies of the Asian Development Bank, or its Board of Governors, or the governments they represent. ADB does not guarantee the accuracy and/or completeness of the material's contents, and accepts no responsibility for any direct or indirect consequence of their use or reliance, whether wholly or partially. Please feel free to contact the authors directly should you have queries.

PEFA IN BRIEF



The PEFA program

- PEFA: Public Expenditure and Financial Accountability
- Founded as a partnership in 2001







Schweizerische Eidgenossenschaft Confederation suisse Confederazione Svizzera Confederaziun svizza

Swiss Confederation

Federal Department of Economic Affairs, Education and Research EAER State Secretariat for Economic Affairs SECO





PEFA objectives





PEFA Framework in a nutshell



- PEFA is a standardized methodology with two components
 - A standard set of high level PFM indicators to assess performance
 - A concise, integrated performance report
- Its purpose is to:
 - Provide a thorough, consistent and evidence-based analysis of PFM performance at a specific point in time
 - Assess how PFM impacts on key budget outcomes fiscal discipline, efficient resource allocation, efficient service delivery
 - Establish the foundation for analyzing and improving in PFM
- PEFA does not:
 - Assess causes for good or poor performance
 - Assess government policies



Benefits of PEFA

- Measures progress over time through a set of standardized indicators
- Builds momentum for PFM reform
- Facilitates decisions on priorities and use of country systems
- Fosters stakeholder coordination around one common assessment
- Extensive international acceptance



How many PEFA assessments prepared?

531 assessments prepared in **150** countries

(as at August 1, 2016)

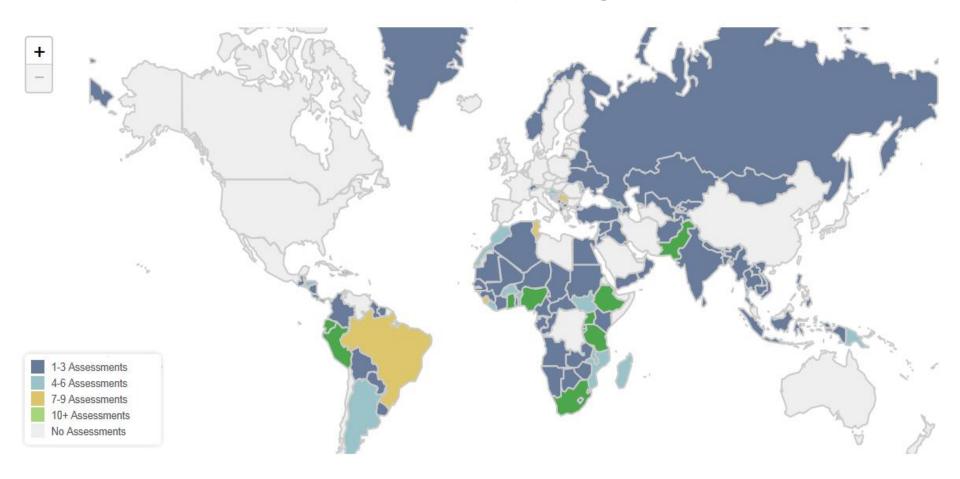
Type of assessment	Baseline assessments	Successive assessments	Total
National level	156	181	337
Sub-national level	163	31	194
Total	337	212	531



Which countries are using PEFA?

- A PEFA assessment has been undertaken in:
 - 94% of Low Income Countries (LIC)
 - 100% of Lower Middle Income Countries (LMIC)
 - 80% of Upper Middle Income Countries (UMIC) and
 - 28% of High Income Countries

PEFA assessments by region



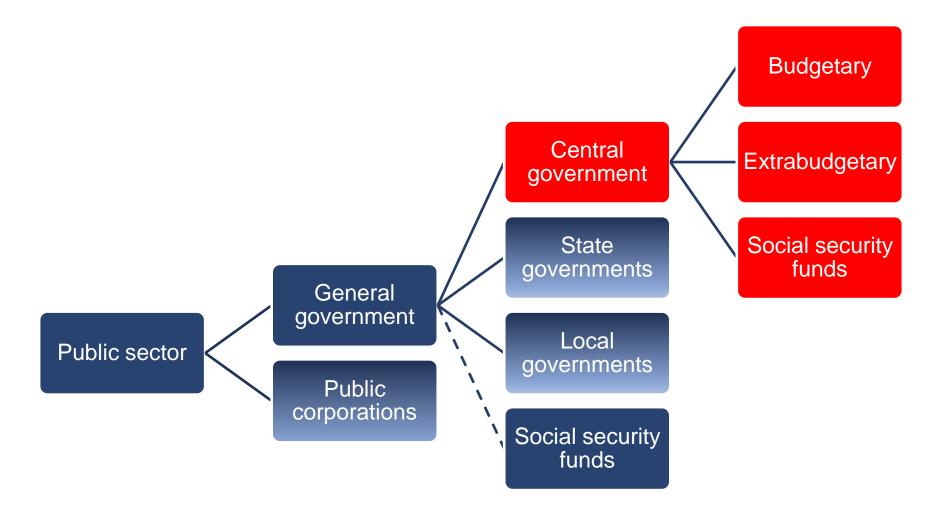
Source: https://pefa.org/countries-regions#/



PEFA 2016: AN OVERVIEW



What does the PEFA framework cover? (PEFA and GFS 2014 structure of the public sector)





DESIRABLE FISCAL AND BUDGETARY OUTCOMES

My Aggregate fiscal discipline



S Efficient service delivery



THE PEFA ASSESSMENT PROCESS



PEFA assessment cycle





PEFA PERFORMANCE FRAMEWORK



PEFA 2016 FRAMEWORK





PEFA 2016 pillars





PEFA 2016 and the budget cycle





Performance indicators

I. Budget reliability:

- 1. Aggregate expenditure outturn
- 2. Expenditure composition outturn
- 3. Revenue outturn

II. Transparency of public finances:

- 4. Budget classification
- 5. Budget documents
- 6. Central government operations outside financial reports
- 7. Transfers to subnational governments
- 8. Performance information for service delivery
- 9. Public access to fiscal information

III. Management of assets and liabilities:

- 10. Fiscal risk reporting
- 11. Public investment management
- Public asset management
- 13. Debt management

IV. Policy-based fiscal strategy and budgeting:

- 14. Macroeconomic and fiscal forecasting
- 15. Fiscal strategy
- 16. Medium term perspective in expenditure budgeting
- 17. Budget preparation process
- 18. Legislative scrutiny of budgets

V. Predictability and control in budget execution:

- 19. Revenue administration
- 20. Accounting for revenue
- 21. Predictability of in-year resource allocation
- 22. Expenditure arrears
- 23. Payroll controls
- 24. Procurement management
- 25. Internal control on nonsalary expenditure
- 26. Internal audit

VI. Accounting and reporting:

- 27. Financial data integrit
- 27. In-year budget reports
- 28. Annual financial report

VII. External scrutiny and audit:

30. External audit

31. Legislative scrutiny of audit reports



THE PEFA REPORT



PEFA 2016 report format

Executive summary

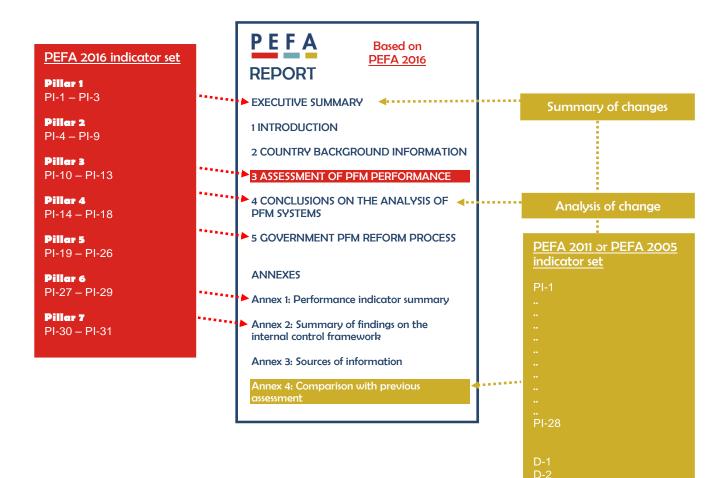
- 1. Introduction
- 2. Country background information
- 3. Assessment of PFM performance
- 4. Conclusions on the analysis of PFM systems
- 5. Government PFM Reform Process

Annexes

- i. Performance indicator summary
- ii. Summary of observations on the internal control framework
- iii. Sources of information
- iv. Supplementary annex: Tracking performance to previous PEFA using an earlier version of the framework



Tracking performance using PEFA 2016





CHANGES TO PEFA METHODOLOGY



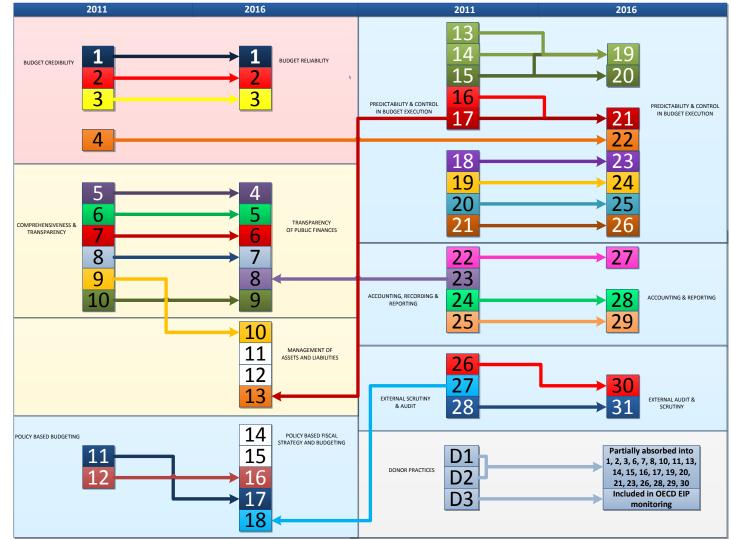
Why was the framework upgraded?

- To align with most up-to-date accepted good practices
- To fill in major subject gaps
- To improve relevance and clarity
- To incorporate clarifications issued since 2005 (200+)



Links between PEFA 2011 and PEFA 2016 indicators:

- Every 2011 indicator links to at least one PEFA 2016 indicator (except donor indicators)
- Indicators are re-organized and re-numbered under seven pillars (=six critical dimensions of 2011 plus one new pillar)

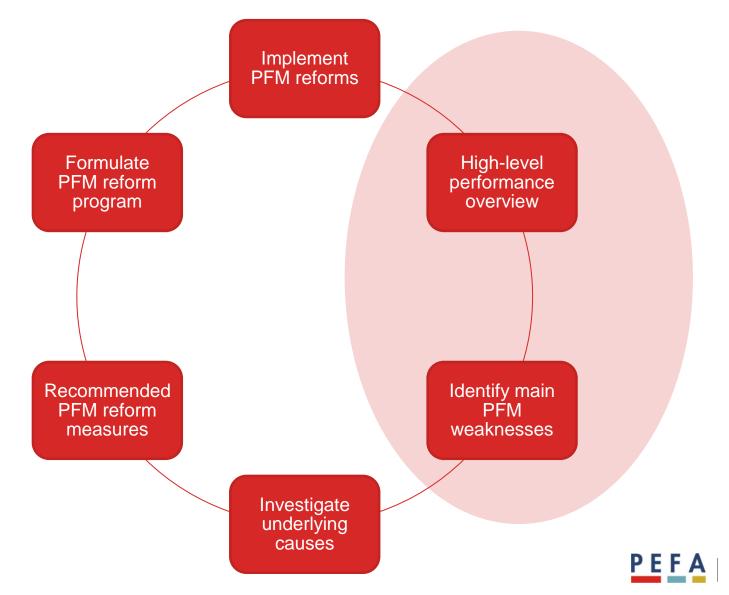




PEFA AND PFM REFORM



PEFA report for reform reformulation



Key steps

9. PFM reform dialogue

- Discussion about PEFA assessment findings and need for reforms or reform program
- Develop and implement reform program
- Identify a reform 'champion' and establish a team
- 10. Monitoring and follow-up
 - Monitoring reforms
 - Impact on PFM weaknesses
 - Updating as required



PEFA report for PFM dialogue

Strengths

- Stand-alone assessment
- Report normally produced in less time than an integrated diagnostic or an in-depth review with reform recommendations

Inputs

 Strengths and weaknesses identified by PEFA to be used to prioritize further work on underlying reasons for poor performance



PEFA report for PFM dialogue

Complementary studies needed

- In-depth study may be needed to complement the snapshot on PFM performance from the PEFA assessment
- Detailed analysis of underlying causes needed for formulation of detailed action plan
 - Such analysis to be limited to priority areas
- Drill-down tools available
 - Fiscal transparency (FTE), tax administration (TADAT), debt management (DEMPA), public investment (PIMA), procurement (MAPS)



Experience with the PEFA upgrade

KEN NGANGAN SECRETARY FOR FINANCE GOVERNMENT OF PAPUA NEW GUIDEA



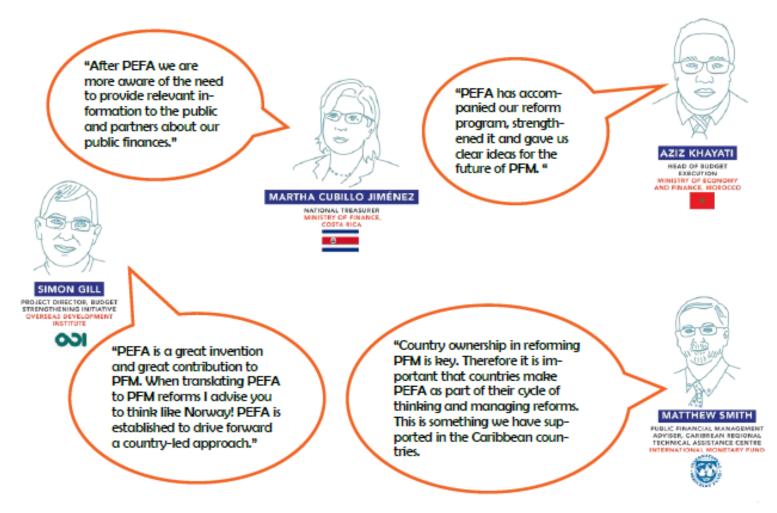
The experience of Papua New Guinea with the PEFA Framework Testing Version: Using PEFA framework gave PNG one single roadmap which helped to align all stakeholders

Previous assessments of PNG were carried out in 2005 and 2009. PNG used the PEFA framework testing version at the request of the IMF to set the new baseline and the 2011 framework to monitor progress since the previous assessment. As the scope of the testing version framework was broader than the previous framework reflecting recent advances and current expectations in PFM reform, the assessment provided a more indepth analysis of PFM system and identified more weaknesses. The assessment provided a pool of objective information to assist all stakeholders understanding the current status of PFM and on decisions on future reforms. The PEFA assessment guided development of an action plan and reform program: PEFA Road Map 2015-2018. Aiming at enhancing transparency and accountability, the PEFA assessment report was published.

The next challenge for PNG will be to use the PEFA 2016 framework at the SNG level.



PEFA and PFM reform





PEFA and PFM reform impact

Liberia uses PEFA assessments to reform its PFM and monitor progress over time







Liberia has been using PEFA assessments to streamline its PFM reform program. Liberia has prepared three PEFA assessment (2007, 2012, and 2014). PEFA selfassessment helped the country gather evidence-based information across different aspects of PFM to pinpoint key challenges as well to understand where progress was made. These created important learning loops which were included into the design of country's PFM reform program.

The results of the self-assessment showed significant improvements compared to the 2012 assessment. The positive results had been achieved as a consequence of the continued strong political commitment to the PFM reform strategy and the determination in implementing reforms despite the human resource constraints coupled with scarce economic resources. Importantly, the self-assessment also revealed what PFM areas need to be strengthened. These included internal controls, revenue mobilization, medium-term budgeting, cash management, commitment controls, and fiscal decentralization. Consequently, the government has made important steps in reforming its PFM system in line with the assessment findings, including rolling-out the IFMIS to additional ministries and agencies, and strengthening the external audit performance



PEFA at subnational level

PEFA at subnational level: Municipality of Sousse, Tunisia



Tunisia has embarked on a decentralization reform as outlined in the country's new Constitution enacted after the 2011 revolution. The main reason for conducting the six PEFA municipal assessments was to set the baseline to compare the status of PFM at SN level prior to decentralization reform and subsequent improvements. Sousse is the third largest municipality in Tunisia, with 235,000 inhabitants, and representing 3.3 % of overall subnational budget. The objective of Sousse PFM managers was to compare their performance and achievements relative to other municipalities.

Prior to PEFA, the government of Sousse launched an internal partial assessment, which was not published and subject to "excessively favorable interpretation" by elected political leaders. Amongst the main weaknesses revealed by the PEFA assessment, was the lack of a structured internal control system, including internal audit, and reliance on the existing limited controls based on alerts. PEFA assessment helped to introduce new tools such as a monitoring systems for arrears, fiscal calendar and to create a small internal audit unit.

PEFA has confirmed that the level of revenue is not sufficient if there is no credible system in place for revenue allocation. PEFA will increase visibility and credibility of SNG. Tunisian legislation provides more resources to SNG outside the littoral, which don't benefit from tourism, therefore SNGs on the littoral will be obliged to be more efficient with less resources, and to convince their partners. PEFA highlighted the importance of transferring more resources from central government to improve PFM performance. PEFA also served as a common basis for dialogue with donors, i.e. SECO, to obtain more resources.



FUTURE DIRECTIONS















EASIER, QUICKER AND EFFICIENT PEFA ePEFA

PEFA PAST, PRESENT & FUTURE CONFERENCE & TRAINING

ePEFA







SHAPING THE FUTURE EXPAND AND INTENSIFY USER INVOLVEMENT

0000

20

LAN A

PEFA PAST, PRESENT & FUTURE CONFERENCE & TRAINING

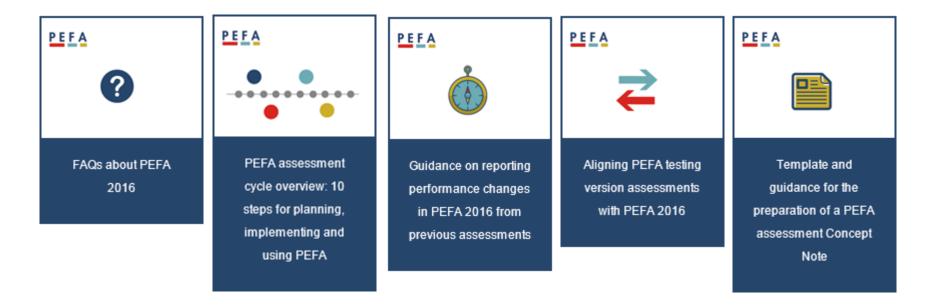


-

ર્ેુ

Guidance materials at the PEFA website

www.pefa.org



And many more...



Stay in touch with the PEFA Secretariat





Join us on social media

