Insight Thursday 16 APRIL 2015 @ ADB K-HUB



The views expressed in this presentation are the views of the author/s and do not necessarily reflect the views or policies of the Asian Development Bank, or its Board of Governors, or the governments they represent. ADB does not guarantee the accuracy of the data included in this presentation and accepts no responsibility for any consequence of their use. The countries listed in this presentation do not imply any view on ADB's part as to sovereignty or independent status or necessarily conform to ADB's terminology.

Vinod Thomas
Director General

Independent Evaluation

Asia and ADB

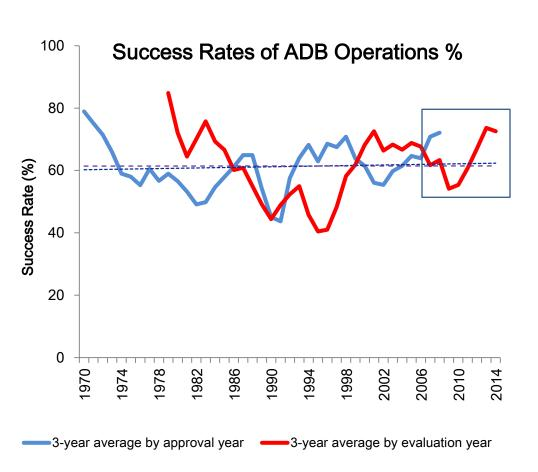


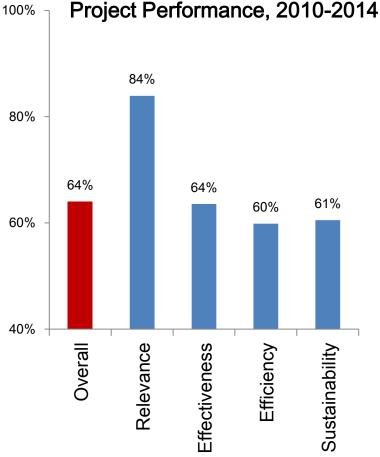
- High economic growth, fast poverty reduction
- Rising inequality, urban crisis, runaway climate change



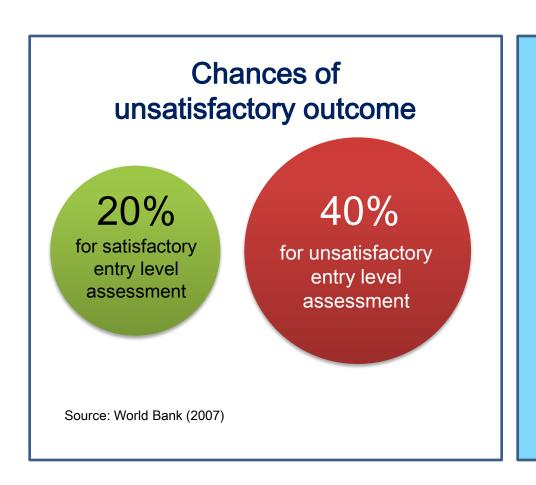
- 50-year expertise, experience, effectiveness
- Envisages rise in annual lending from \$14B to \$20B
- Still small share in country investments (0.22%)

I. Recent improvement, but no clear trend





1. Preparation makes a difference



Elements of Readiness

- Country circumstances
- Project design
- Stakeholder support

2. Content makes a bigger difference



Does success depend on sector selection? Not really



Is decentralization the answer? It can help



Is team leadership key? Seems so



Is implementation efficiency key? Yes



Is sustainability big? Yes

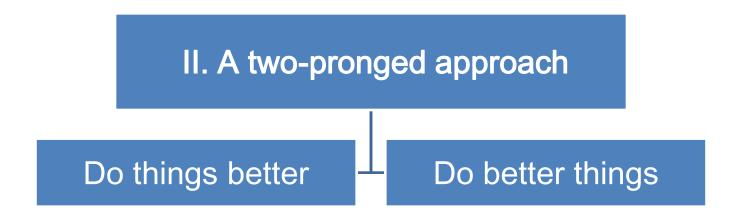
3. Yet, beyond efficiency—it's impact

- Improving efficiency does not equal more impact
- Cost cutting can reduce impact:
 safeguards, due diligence, knowledge
- MTR Action Plan rightly stresses efficiency, but impact too must be considered

"This time it ain't just about bein' fast."







1. Small share, but ADB can be impactful

Clean Energy



- Lao PDR: Nam Theun Hydroelectric
- Thailand: Clean energy

Social Progress



- Philippines: Conditional cash transfer
- Philippines: KALAHI-CIDDS Program

Regional Solutions



- GMS, South Asia: Cross-border energy trade
- CAREC Silk Road
- Regional health crises

2. Past versus future: the PRC example

Period	Share of energy, transport, urban	Success rate	Share of projects with environment
1998 – 2005	93%	97%	<50%
2006 – 2013	81%	100%	>90%

ADB's value added

- VAT system reform
- Urban storm water management
- Water saving technologies

Future value added?

- Fiscal reform
- Clean technology, energy efficiency
- Education: TVET

3. Past versus future: the climate example



Asia is hit heavily by natural disasters



Asia's 45% share in global GHG emissions



2/3 of ADB's lending are in energy and transport



Majority of ADB clients are middle income



ADB's stronger portfolio in climate investments



ADB's regional cooperation pillar



ADB's climate financing

