



Introducing ADB Why do Business with ADB? 20-21 March 2013

Sean O'Sullivan Director General Operations Services and Financial Management Department Asian Development Bank







- The Role, Strategy and Operations of the Asian
 Development Bank
- ADB Procurement and its Fundamental Principles
- ADB Business Opportunities







A regional multilateral development bank ...

- Established in 1966
- A partnership of 67 countries
- 42 client countries
- 28 offices worldwide







Vision: Asia and the Pacific free of poverty.

- Inclusive economic growth
- Environmentally sustainable growth
- Regional cooperation and integration





Asia has the world's largest infrastructure gap

Number of People without Access to Infrastructure in the Asia and Pacific Region

Water and Sanitation

900 million people

Electricity

800 million people

1.2 billion people

Internet

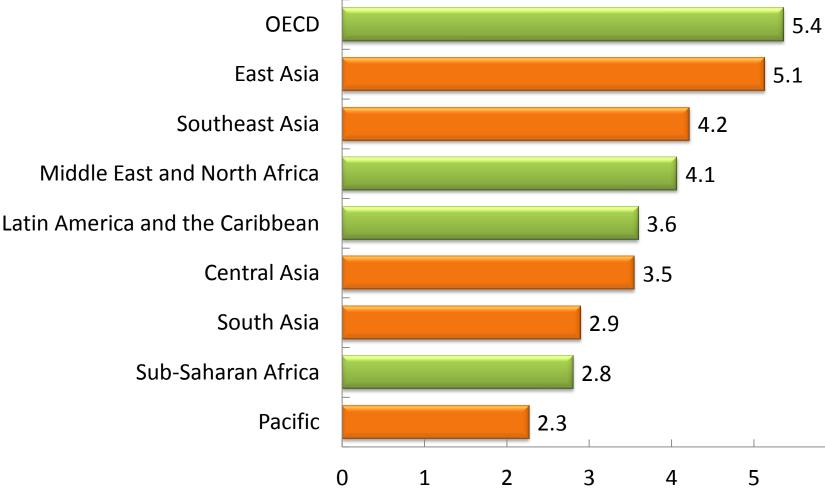
Roads

80% of Asia

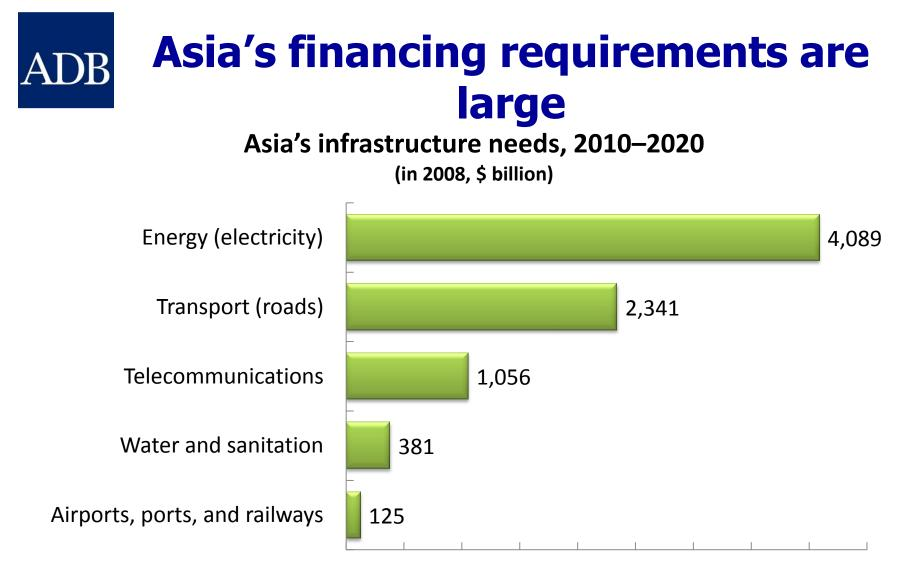
Source: Various reports compiled by ADB

ADB

Asia's overall infrastructure score* is relatively low



Source: Global Competitiveness Report 2012-2013 *1 = extremely underdeveloped to 7= extensive and efficient 6



0 500 1000 1500 2000 2500 3000 3500 4000 4500

Source: ADB, 2009. Infrastructure for a Seamless Asia. Manila

⇒Total of \$8.3 trillion (2010–2020) or \$750 billion/year







ADB's core operations

- Infrastructure
- Environment
- Regional cooperation
- Finance sector
- Education

Drivers of Change

- Private sector development and private sector operations
- Good governance and capacity development
- Gender equity
- Knowledge solutions
- Partnerships

ADB



ADB Operations

Main Instruments

- Loans and Grants
- Technical Assistance
- Advice and Knowledge Management

Lending

- Dominantly in public sector to Government
- ADB assists private enterprises in developing countries through equity investments, guarantees, and loans.
- AAA credit rating helps mobilize funds for development activities

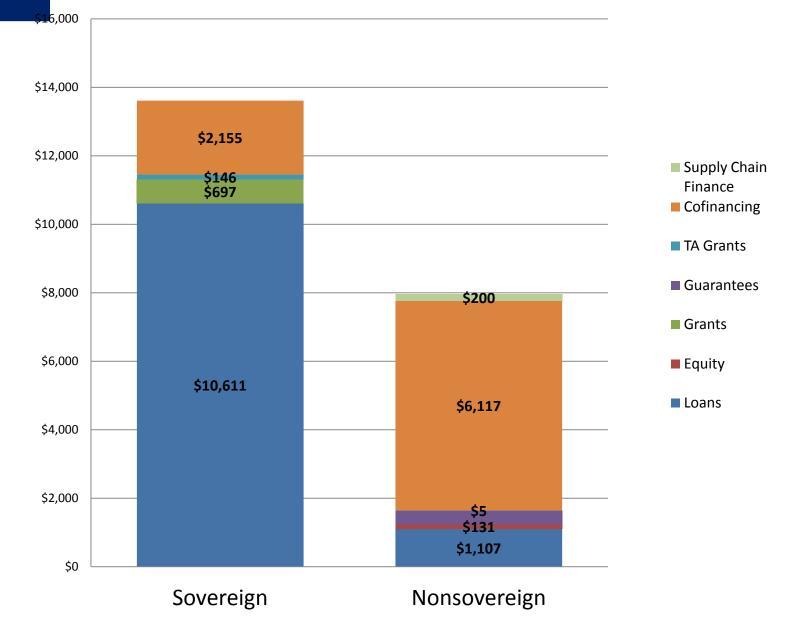
ADB

ADB Operations (\$million) 😂 BUSINESS ADB

	2011	2012
Ordinary Capital Resources	11,306	10,136
Loans	10,651	9,402
Guarantees	417	403
Equity Investments	239	131
Supply Chain Finance ²	-	200
Special Funds Resources	2,716	3,164
Asian Development Fund	2,552	3,009
Loans ³	1,955	2,316
Grants	597	693
Technical Assistance Special Fund	139	142
Other Special Funds	25	13
Grants ⁴	17	4
Technical Assistance Grants	8	9
Subtotal	14,022	13,299
Cofinancing	7,694	8,272
Project Cofinancing	7,483	8,125
Technical Assistance Cofinancing	210	147
TOTAL	21,716	21,571

Sovereign and Non sovereignADBApprovals (in \$ million)



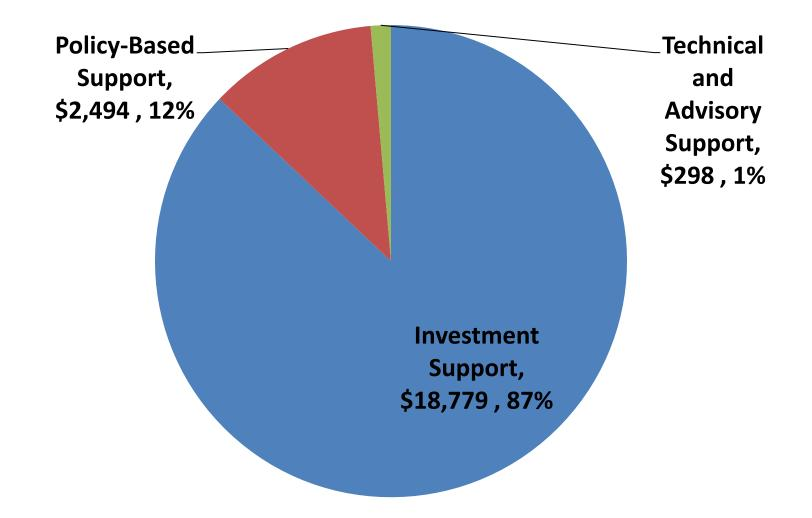


11



Approvals by Modality (in \$ million)

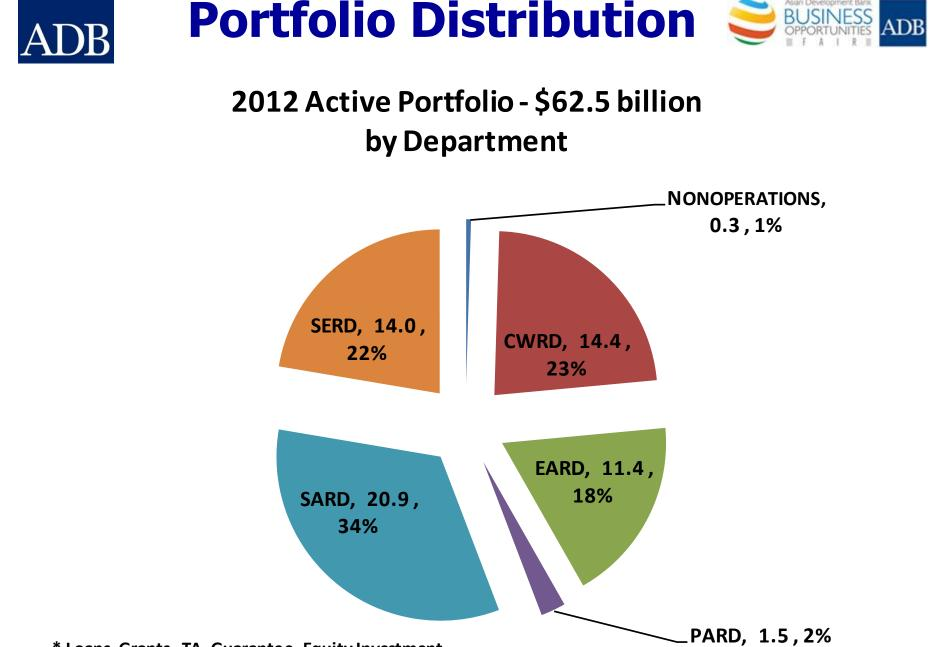




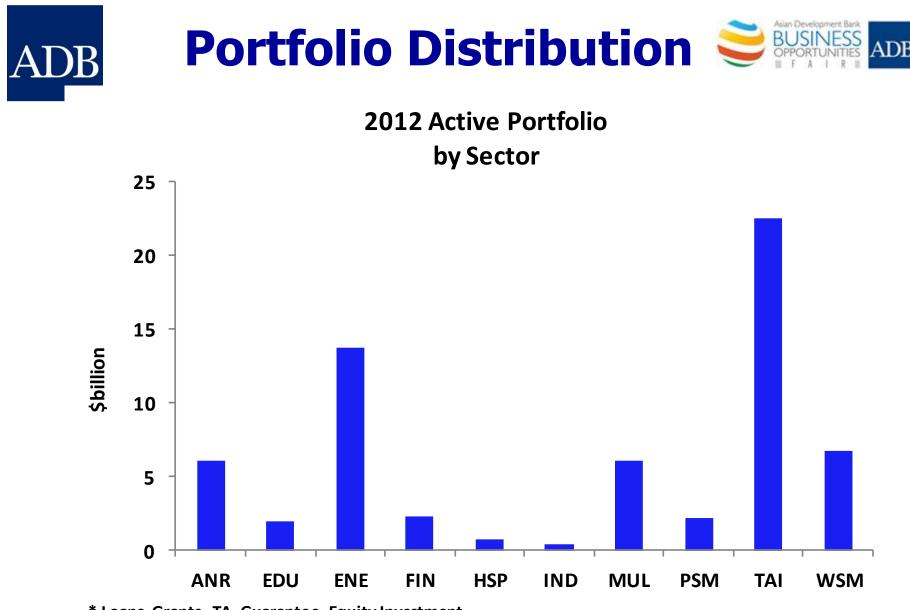
ADB Largest Borrowers



2010	2011	2012
India	India	India
PRC	PRC	PRC
Bangladesh	Viet Nam	Viet Nam
Viet Nam	Pakistan	Indonesia
Indonesia	Uzbekistan	Bangladesh
Uzbekistan	Bangladesh	Philippines



* Loans, Grants, TA, Guarantee, Equity Investment



* Loans, Grants, TA, Guarantee, Equity Investment



- Governments
- Private sector
- Non-government organizations
- Development agencies
- Community-based organizations
- Foundations
- Professional Organizations

Almost all ADB projects rely on Consultants and Contractors





ADB Procurement

ADB Oversight

- The Borrower (Executing Agency) is responsible for all procurement of goods and works
- ADB (under TAs) or Borrower select and recruit Consultants
- ADB reviews the procurement activities to ensure that the ADB Guidelines are followed

ADB

Procurement and Consulting Services Guidelines

Policies and procedures on the selection, contracting and monitoring of suppliers, contractors and consultants

Fundamental Principles

- Transparency
- Fairness
- Economy and Efficiency
- Promotion of Domestic Industries
- Source of Goods & Services (Eligibility)









Goods and Works - Contracts Awarded

Loans and Grants (2010 -2012)	\$100,000-\$1 million	\$1-20 million	Above \$20 million	
Average Number of Contracts per year	2,352	748	66	
Average Contract Size	\$0.3 million	\$4.1 million	\$53.5 million	
Total Value of Contracts Awarded (Average 2010-2012)	\$0.8 billion	\$3.1 billion	\$3.5 billion	



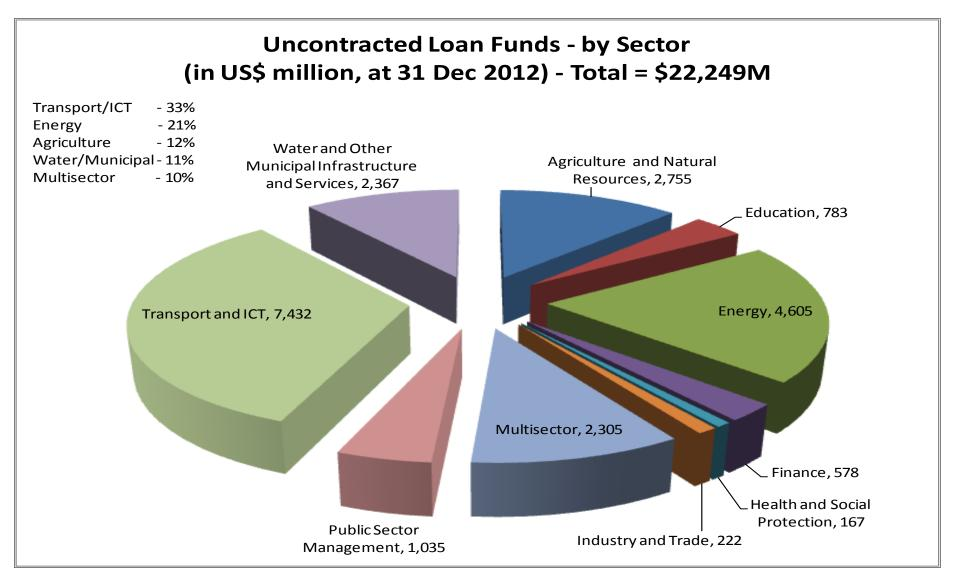


Consulting Services- Contracts Awarded

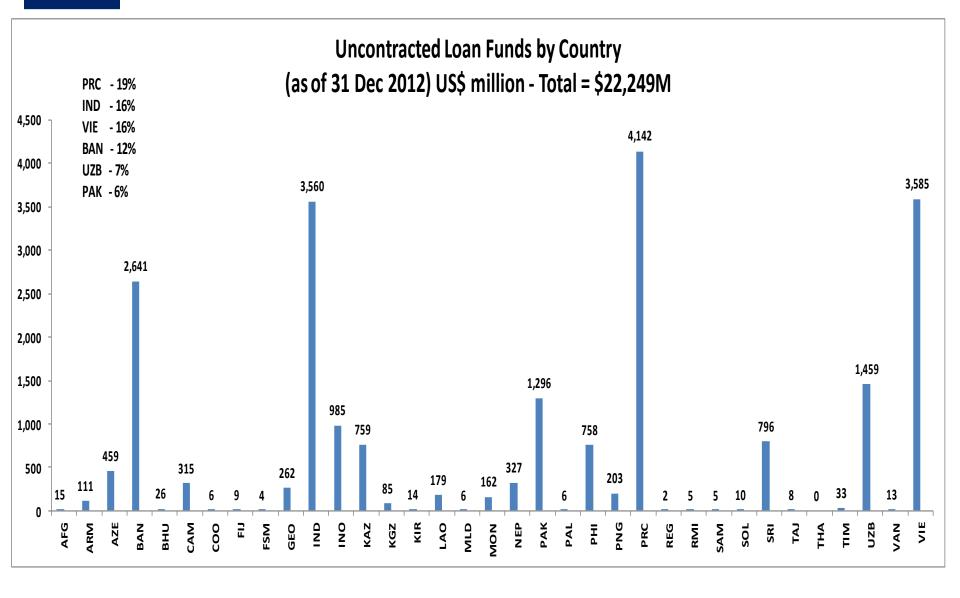
		No. of Contracts per year		Average Contract Size		Annual Average Value of Contracts Awarded (\$ million)	
	Total	Firms	Indiv.	Firms	Indiv.	Firms	Indiv.
ADB Administrative Budget (Staff Consultants)	1,261	47	1,214	\$97,247	\$21,950	\$4.6	\$26.6
ADB Technical Assistance	2,037	188	1,849	\$600,115	\$38,886	\$112.8	\$71.9
ADB Loans	562	562		\$457,270		\$256.9	











ADB Locations to consider for Business Development



- Solomon Islands, Papua New Guinea,
- Timor Leste and other Pacific States
- Afghanistan,
- Cambodia,
- Pakistan



So why do Business with ADB?



- Join a worthy development mission
- \$21 billion of business opportunities
- A broad range of opportunities across Asia, sectors and thematic areas
- Working with ADB can unlock the door for business in emerging economies
- ADB is your partner and oversees procurement to ensure fairness and transparency