



# MUNTINLUPA CITY LAKE REHABILITATION & WASTEWATER MGT. PROGRAM



This is not an ADB material. The views expressed in this document are the views of the author/s and/or their organizations and do not necessarily reflect the views or policies of the Asian Development Bank, or its Board of Governors, or the governments they represent. ADB does not guarantee the accuracy and/or completeness of the material's contents, and accepts no responsibility for any direct or indirect consequence of their use or reliance, whether wholly or partially. Please feel free to contact the authors directly should you have queries.

### **MUNTINLUPA CITY**



The SOUTHERN
GATEWAY to
Metro Manila &
CALABARZON

"The New Growth
Center & The Most
Livable City South
of Metro Manila"
Hon. Aldrin L. San Pedro
City Mayor



#### **PROFILE**

- Area: 46.7 square kms.
- Nine barangays
- Population: 480,000+
- Classified as a Highly Urbanized City
- Residential/Commercial/Light to Medium Industry
- No. of Households: 110,000+
- No. of Business Establishments: 9,000+
- Population concentrated at the eastern portion (lakeshore area)
- No. of densely populated areas (depressed areas):184
- No. of subdivision/villages: 80
- Major growth area: 1) Ayala
   Alabang/Madrigal Area 2) Filinvest
   Corporate City Area



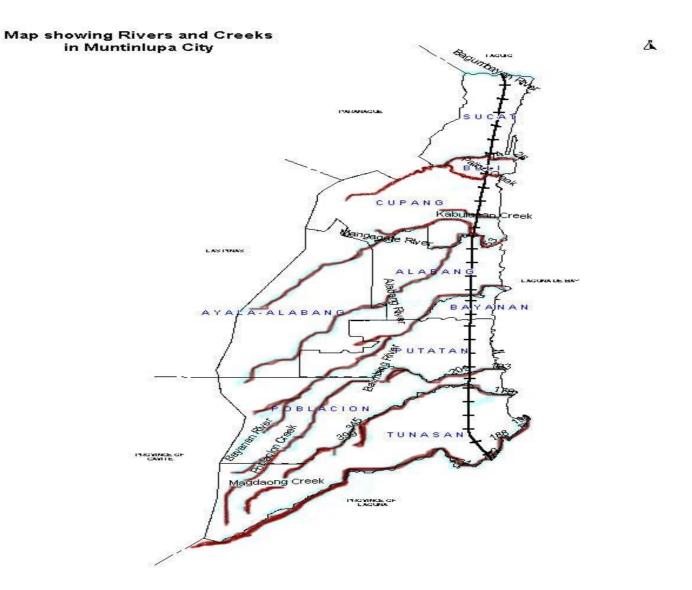
### WATER RESOURCE



Laguna Lake: +90,000 HAS. (City of Muntinlupa = +5,900 HAS.)

- \*AQUACULTURE/FISHERIES
- \* NAVIGATION
- \* DOMESTIC H<sub>2</sub>O SUPPLY
  - Ayala Alabang Village
  - 100 MLD (Maynilad): Operational
  - 200 MLD 2<sup>nd</sup> phase





Source: City Planning and Development Office/GIS Division-ian/pitz

## **VULNERABLE AREA**



#### **TYPHOON ONDOY**



## ONDOY/SANTI EXPERIENCE



## LAKE MANAGEMENT OFFICE KAUTUSANG PANLUNGSOD 95-51

Kautusang Panglungsod na nagtatatag ng Tanggapan para sa Lawa ng Laguna (Lake Management Office)

By:

Hon. Aldrin L. San Pedro

- Management of lake waters of Muntinlupa City
- Formulate & recommend to the mayor policies concerning Laguna Lake
- Implementation of Anti-Illegal Fishing Laws & Ordinances
- Maintenance of Peace & Order
- Pollution Control & Response
- Assist in Water Rescue Operation
- Coordinate with LLDA/BFAR/PNP/Coast Guard/Brgys.
- Coordinate & Assist Fishpen Optrs. & Fisherfolks Org.

### PROGRAMS/PROJECTS

#### Lake Ecosystem Rehabilitation and Protection

- Bantay Lawa/Lake Guards
- Quarterly Lake Seeding
- Paliko Creek Constructed Wetland Project (up to FS stage)

#### River Rehabilitation Program

- Sagip Ilog/Environmental Armies
- Trash Interceptor System
- Fencing/Declogging/De-silting Projects
- Treeplanting

#### Shore Land Development

- Shore Land Tree Planting/Wetland Area Restoration
- Shore Land Rehabilitation and Development

#### Enforcement/Legislation


City Ordinances No. 98-013 & 02-070

## SPECIFIC ORDINANCES & RESOLUTIONS

- KAUTUSANG PANLUNGSOD BLG. 98-013
- Kautusang panlungsod na ipinagbabawal sa sinuman ang gumamit ng labag na pamamaraan sa pangingisda sa Lawa ng Laguna na nasasakupan ng Lungsod ng Muntinlupa.
- ORDINANCE NO. 02-070
- An ordinance prohibiting any person to discharge or dispose any untreated wastewater, sludge, oil, chemical, or other waste to any part of the City of Muntinlupa that will endanger the environmental condition of the City's Lake, Rivers, Creeks and waterways with the corresponding penalties thereof.

#### **BANTAY LAWA**

21 Bantay Lawa Personnel 24/7 duty: patrolling & monitoring lake waters of Muntinlupa City



#### **BANTAY LAWA**

2011 Number of Apprehension: 32 persons involving illegal trawlers "suro" & illegal active fishing methods



#### **QUARTERLY LAKE SEEDING**



100,000 fingerlings per quarter In Cooperation with BFAR & LLDA



#### **QUARTERLY LAKE SEEDING**





- •14 Environmental Army
- Regular Clean Up on 8 Tributaries

**River Clean Up at Alabang River** 





**River Clean Up at Tunasan River** 



Clean Up & Dredging Operation at Tunasan River



In cooperation with DPWH



**River Clean Up at Putatan River** 



River Desilting at Tunasan River & other Tributaries
In Cooperation w/ MMDA






Desilting of Sto. Nino Village Creek, Lodora
Subdivision, Camella Homes IV, Brgy. Putatan
Esteros
In Cooperation w/ MMDA



#### TUNASAN RIVER DE-CLOGGING & CLEAN-UP







## City of Government of Muntinlupa



## Local Initiative for Affordable Wastewater Treatment LINAW Project






## **Project Info**

#### Muntinlupa Public Market

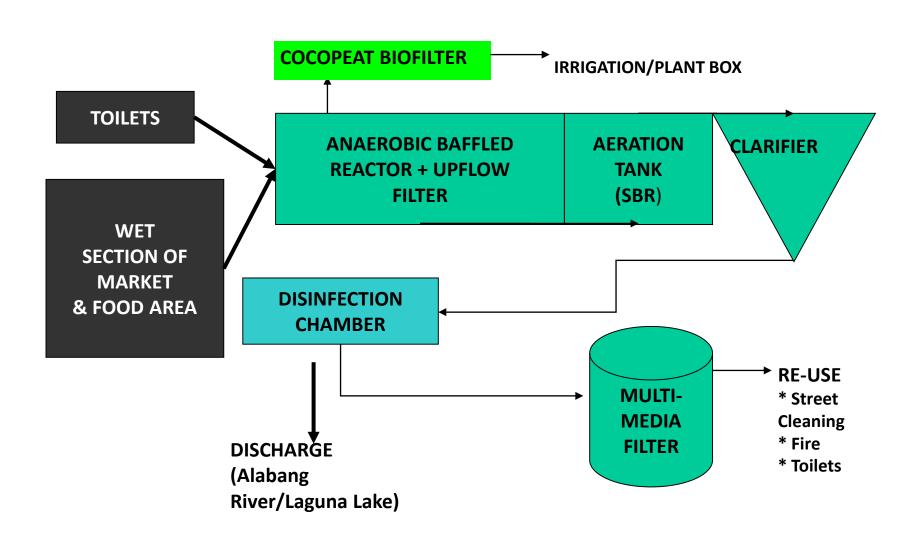
- Flow: 210 cu. meters/day
- Stalls: 1445 wet and dry
- Influent: 600 mg/l+ BOD
- Effluent discharge: 15 mg/l
   BOD (Class "C" limit + 50mg/l)
- Area: 160 sq. m (underground)
- Timeframe: 7 months construction; operation started February 2006



## **Technology Selection**

Technology	Capital Cost	O&M/Month	Land Requirements	Remarks
ABR/SBR Hybrid	\$140,000	\$500	150 sq. meters	Selected
Lagoon	\$80,000	\$175	2000 sq. meters	Too large
Constructed Wetlands	\$120,000	\$175	1500 sq. meters	Too large
Activated Sludge	\$200,000	\$700	150 sq. meters	High cost and couldn't keep parking lot
Trickling Filter	\$200,000	\$700	150 sq. meters	High cost and couldn't keep parking lot

## Plant Layout Schematic



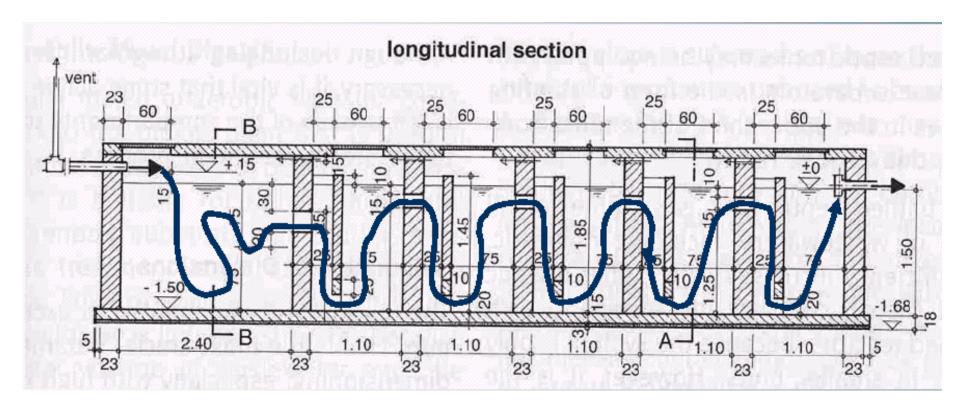
## **Treatment Components**

- \* Raw wastewater pumping
- \* Anaerobic Baffled Reactor
- \* Sequencing Batch Reactor
- \* Media Filtration System
- \* Chlorine Contact and Reuse System
- Coco-Based Media Filtration
   System (side project: 3 cu. m.)



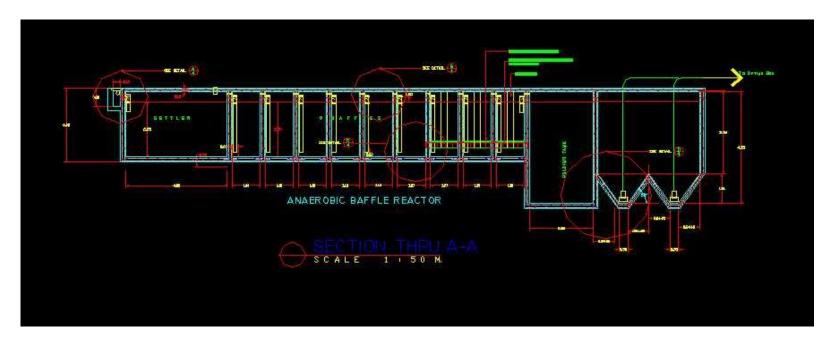


# **Anaerobic Treatment Process**Anaerobic Baffled Reactor



Advantages: Small footprint, no electricity required, relatively low cost and easy to operate and maintain.

#### **Cross-Sectional View**



Treatment system installed completely underground so there is no loss of parking lot and delivery area

## Influent and Effluent Baffles and Flow Control Structures





#### **Treatment Process**



**SBR AERATION** 

**RECLAIMED WATER REUSE** 

## Recycled Water System



- Filtered and disinfected water is pumped to a gravity holding tank then into the urinal/toilet flushing system
- Reclaimed effluent is also used for street washing/plant watering/fire water.
- Using reclaimed water saves on pumping costs and use of potable water obtained from deep wells (50% = Php 525/day = Php 15,750/month)

#### **Project Cost: Public Market WW Treatment Facility** (amounts in thousand pesos) Description Cost Concrete Masonry 2,639.0 Others 754.0 3,393.0 Sub-total Materials 1,357.2 40% labor 10% tax 339.3 266.0 **Earthworks** 5,355.5 21% 1,124.7 6,480.2 **Total Direct costs** 320.0 Electro mechanical equipment 6,800.2 Total capital outlay One Year Operating Costs 336.0 7,136.2 **Total Costs**

### **Full Cost Recovery**

- Cost to construct: 6.8 million pesos
- Operational costs: 27,000 pesos/month
- Reuse savings: 15,000 pesos/month

User fee structure: 5 pesos/stall/day

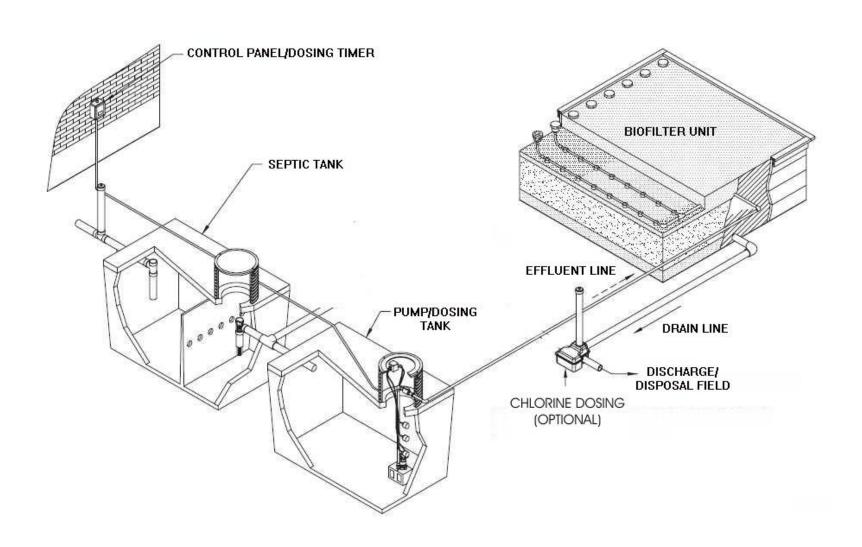
1440 stalls \* P 5.00/day \* 365 days

= P 2,628,000/year

Full cost recovery period = 3 years



## COCOPEAT BIOFILTER FOR WASTEWATER TREATMENT PROJECT



## COCOPEAT BIOFILTER FOR WASTEWATER TREATMENT PROJECT

**Putatan Elementary School** 

&

**Muntinlupa Science High School** 



### **Lessons Learned/Conclusions**

- Interest and replication have been high because many facilities face the same problems
- Full cost recovery is feasible with low-cost technology and user fees
- Local government leadership and ownership is key
- Important to build support and willingness to pay fees using effective social marketing campaigns thus encouraging stakeholders participation





JET D. PABILONIA EPNRO/LMO/MCDRRMO

Contact: 8619937/862-6452

0920-4829369

0917-7392384

jetdp3369@yahoo.com

#### **THANK YOU!**



"Muntinlupa... Nagkakaisa, May Disiplina!" Mayor Aldrin L. San Pedro