The views expressed in this presentation are the views of the author/s and do not necessarily reflect the views or policies of the Asian Development Bank, or its Board of Governors, or the governments they represent. ADB does not guarantee the accuracy of the data included in this presentation and accepts no responsibility for any consequence of their use. The countries listed in this presentation do not imply any view on ADB's part as to sovereignty or independent status or necessarily conform to ADB's terminology.

Introduction: ADB Overview

ADB Virtual Business Opportunities Seminar with Torino Chamber of Commerce/Ceipiemonte

Rustam Abdukayumov

Director, Procurement Division 2

Procurement, Portfolio and Financial Management Department (PPFD)





A brief about ADB

- Founded in 1966, HQ in Philippines
- 68 members
 - 49 regional & 19 non-regional
 - 41 borrowing members

To support its clients, ADB works with:

- Private sector
- NGOs and CBOs
- Foundations
- Academia & think tanks
- Donors & international organizations



Main instruments: loans/grants, technical assistance, equity and guarantees Delivered through: ADB's own resources (ordinary; concessional; special funds) and cofinancing

Largest borrowers in 2020: India, PR China, Bangladesh, Pakistan, Indonesia



Strategy 2030: Seven Operational Priorities



Key Approaches





Expanding private

sector operations

1/3 of ADB operations by

2024

Catalyzing and mobilizing financial resources for development

\$1 in private sector operations financing matched by \$2.50 of cofinancing



Strengthening knowledge services

https://www.adb.org/documents/strategy-2030-prosperousinclusive-resilient-sustainable-asia-pacific



Overview of ADB Operations

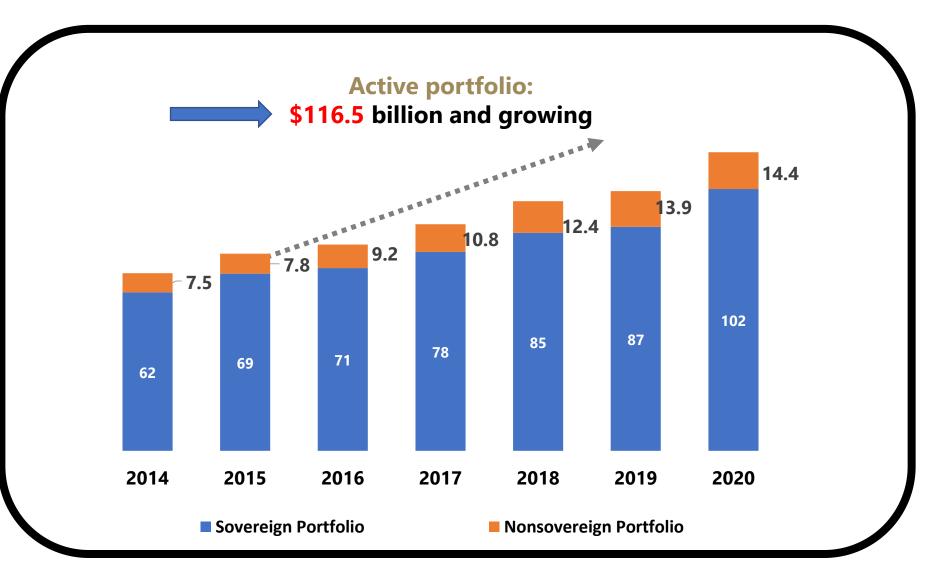






Figure 5: Sovereign Portfolio at a Glance





TA = technical assistance. Source: Asian Development Bank data





Figure 85: Nonsovereign Portfolio at a Glance

TA = technical assistance.

Notes: Closures include prepayments, repayment, valuations, etc. Numbers may not sum precisely because of rounding. Source: Asian Development Bank data.

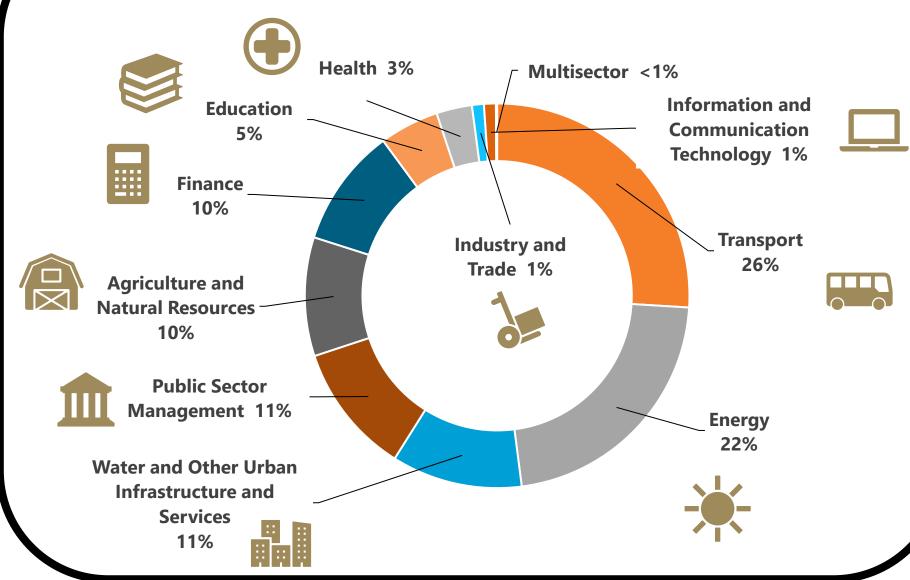


What do we work on? (Share of portfolio by sector, 2020)

ADB

BUSINESS

OPPORTUNITIES





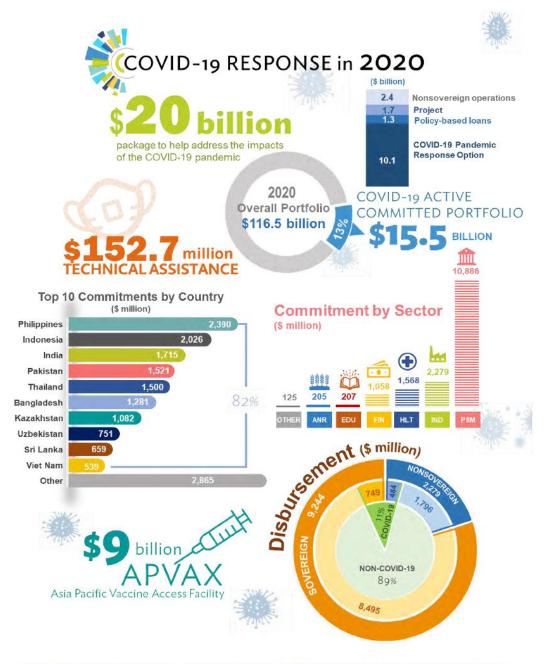
Active portfolio by region











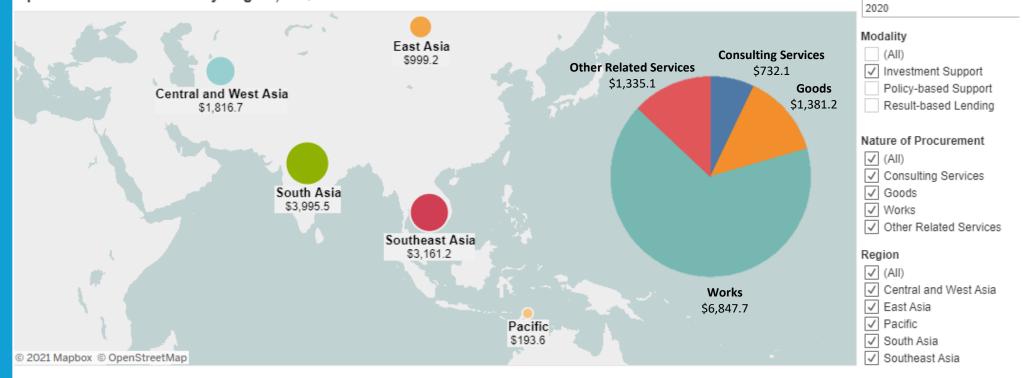
ANR = agriculture, natural resources, and rural development; COVID-19 = coronavirus disease; FIN = finance; HLT = health; IND = industry and trade; PSM = public sector management. Note: Totals may not sum precisely because of rounding. Source: Asian Development Bank data.

ADB Procurement Dashboard

ADB

Operational Procurement by Region, US\$ million





https://data.adb.org/dashboard/operational-procurement-statistics



ADB Business Opportunities Seminar



THANK YOU!

RUSTAM ABDUKAYUMOV

Director, Procurement Division 2

Procurement, Portfolio and Financial Management Department rabdukayumov@adb.org

