

#### NATIONAL ECONOMIC AND DEVELOPMENT AUTHORITY

# Monitoring the SDGs: Philippine initiatives for managing for results

This is not an ADB material. The views expressed in this document are the views of the author/s and/or their organizations and do not necessarily reflect the views or policies of the Asian Development Bank, or its Board of Governors, or the governments they represent. ADB does not guarantee the accuracy and/or completeness of the material's contents, and accepts no responsibility for any direct or indirect consequence of their use or reliance, whether wholly or partially. Please feel free to contact the authors directly should you have queries.

#### ROLANDO G. TUNGPALAN

Undersecretary
National Economic and Development Authority

#### **Embedding the SDGs in development plans**



- The SDGs are integrated in the PDP 2017-2022
  - Reflects all 17 SDG
  - PDP is basis for budget appropriations
- Integration of SDGs in sectoral plans
  - National Plan of Action for Children
  - Philippine Health Agenda
  - National Urban Development and Housing Framework
- Proposed programs in the Philippine Investment Program 2017-2022 are tagged to the SDGs



#### **Embedding the SDGs in development plans**



## The Philippine Development Plan and the 2030 Agenda

2040



FILIPINOS ENJOY STRONG BONDS WITH FAMILY AND FRIENDS, A COMFORTABLE LIFESTYLE AND SECURE FUTURE

2022



TO LAY DOWN THE FOUNDATION FOR INCLUSIVE GROWTH, A HIGH-TRUST AND RESILIENT SOCIETY, AND A GLOBALLY-COMPETITIVE KNOWLEDGE ECONOMY

"MALASAKIT"
ENHANCING THE SOCIAL FABRIC

"PAGBABAGO"
INEQUALITY-REDUCING TRANSFORMATION

"PATULOY NA PAG-UNLAD"
INCREASING GROWTH POTENTIAL



Ensure peoplecentered, clean, and efficient governance



Expand economic opportunities







Stimulate innovation



Pursue swift and fair administration of justice



IMPLEMENT STRATEGIC TRADE AND FISCAL POLICY, MAINTAIN MACROECONOMIC STABILITY, AND PROMOTE COMPETITION



Promote Philippine culture and awareness



Accelerate human capital development



Reduce vulnerability of individuals



Reach for demographic dividend



Ensure peace and security



Accelerate strategic infrastructure development



Ensure safety and build resilience




Ensure ecological integrity, clean and healthy environment

#### **Embedding the SDGs in development plans**



The Philippine Development Plan and the 2030 Agenda





#### Implementing and monitoring the PDP 2017-2022

- PDP implementation is coordinated through:
  - NEDA Board and its committees
    - Social Development Committee (on education, health, social protection)
    - Infrastructure Committee (on infrastructure development)
  - Cabinet Clusters (EO 24)
    - Climate Change Adaptation, Mitigation and Disaster Risk Reduction Cluster (on climate action, environment, DRRM)
    - Security, Justice and Peace Cluster (on peace and security)
- PDP is to be monitored through:
  - Annual Socioeconomic Report
  - Results matrix



#### **Sample Chapter Results Matrix (RM)**

CHAPTER 10: ACCELERATE	HUMAN CAF	PITAL DE	EVELOPMENT													
Objectives/Results	U + 10 Pt Socio- economic Agenda	SDG	Indicator	Baseline <sup>a</sup>		Annual Plan Targets					Plan Target <sup>b</sup>	Means of Verification	Responsible Agency <sup>c</sup>	Reporting Entity <sup>d</sup>	Assumptions and Risk	
				Year	Value	2017	2018	2019	2020	2021	2022					
Societal Goal																
Foundation for inclusive growth, a high-trust and resilient society and a globally competitive knowledge economy built										.: S					2. S	3
Intermediate Goal																
Inequality reduced																-
Sub-chapter Outcome 1													Process .		-	
Care at all life stages guaranteed	7	3	Maternal mortality ratio per 100,000 live births*	2011	221.0			100		9	90	90	CRVS	DOH	PSA	Assumptions: -Families and communities
	7	3	Neonatal mortality rate per 1,000 live births*	2013	13			12			10	10	NDHS	DOH	PSA	practicing healthy lifestyle -Sustained LGU commitment and
	7	3	Infant mortality rate per 1,000 live births	2013	23			17			15	15	NDHS	DOH	PSA	strengthened capacities to deliver basic services and supplies
	7	3	Under-5 mortality rate per 1,000 live births*	2013	31			25			22	22	NDHS	DOH	PSA	-Health professionals prefer to wor
	7	3	Premature mortality attributed to cardiovascular disease, cancer, diabetes, and chronic respiratory diseases per 100,000 population*	2013	162.0						by 2030, reduced by one- third (SDG)	by 2030, reduced by one-third (SDG)	CRVS	DOH	PSA	-Country confinues to improve economic performance -Cooperation and alignment of initiatives among all stakeholders
	7	3	Death rate due to road traffic accidents per 100,000 population*	2014	8.9			7.0			6.3	6.3	CRVS	DOH	PSA	-Supportive policy environment in legislature and judiciary
	7	3	Proportion of households meeting 100% recommended energy intake*	2015	31.7			36.5			37.1	37.1	NNS	NNC	DOST-FNRI	Risks:
	7	3	Prevalence of stunting among children under 5 (%)*	2015	33.4			26.7			21.4	21.4	NNS	NNC	DOST-FNRI	-Changes in political leadership -Competing priorities of LGUs
	7	3	Prevalence of wasting among children under 5 (%)*	2015	7.1			5.5			<5	<5	NNS	NNC	DOST-FNRI	-Occurrence of natural disasters a armed conflicts
	7	3	Prevalence of overweight among children under 5 (%)*	2015	3.9			≤3.9			≤3.9	≤3.9	NNS	NNC	DOST-FNRI	-Emergence of new diseases -Rapid urbanization and increasing
	10	3	Adolescent birth rate (aged 15-19 years) per 1,000 women in that age group*	2013	57.1			47.0			40.0	40.0	NDHS	DOH/POPCOM	PSA	internal migration straining public health services
	7	3	Tuberculosis incidence per 100,000 population*	2015	322.0	299.0	287.0	273.0	258.0	242.0	225.0	225.0	Program Data	DOH	DOH	



#### **Institutional Organization for SDG Statistical Development**



Serve as repository of SDG data, develop mechanisms for timely and accurate statistics, develop and maintain a webpage on SDGS, SDGI database and SDG Watch



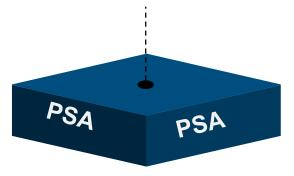
Conduct capacity building activities and methodological researches




Ensure resources and include statistical development initiatives in agency work programs and budgets

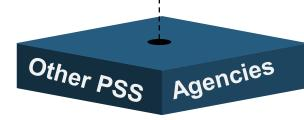


Monitor and implement PSDP activities on the SDGs, and include in budget submissions funding for the generation, management and archiving of SDG indicators











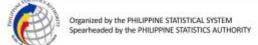


# Some of our initiatives to address data gaps include:

- Inclusion of SDGs Chapter in Philippine Statistical Development Program
- Improving data collection
  - Improving admin-based data
  - Capacity-building
  - Open Data Portal
  - Use of computer-aided personal interview
  - Strengthening of local level statistics
- Conduct of workshops and advocacy activities







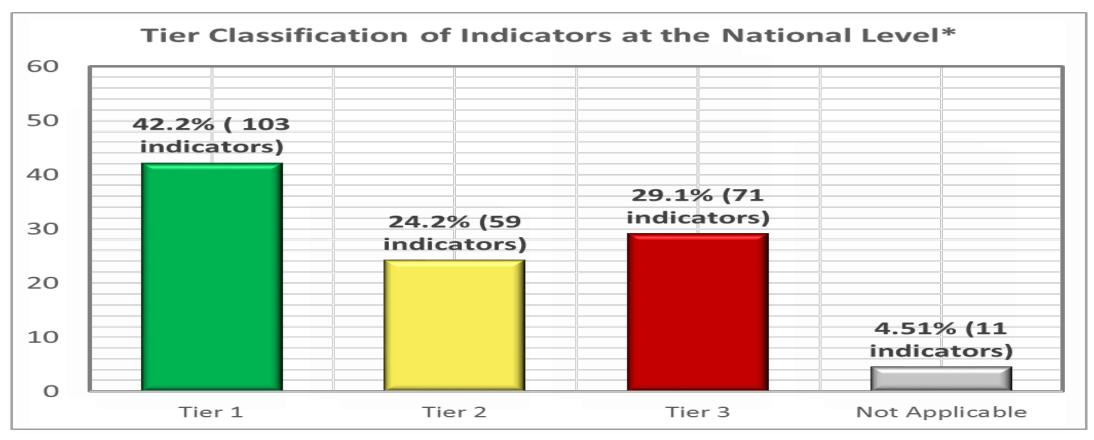
Visit URL: http://www.psa.gov.ph/nsm E-mail: nationalstatmonth@gmail.com Tel. Nos. (632)376-1928. 376-1867

#### Challenges and ways forward



### Data gaps

Currently, there are 221 global indicators applicable to the country, and only 103 are Tier 1 indicators



<sup>\*</sup> Updated based on consultations/bilateral meetings with data source agencies

### Challenges and ways forward



#### **Localization of the SDGs**

 Logistical challenges in engaging local stakeholders

#### **Engaging development stakeholders**

- Private sector and international development partners
- Civil society organizations
- Academe

#### **Evaluation capacity**

 Ensuring evidence for development planning and programming





#### NATIONAL ECONOMIC AND DEVELOPMENT AUTHORITY

# Monitoring the SDGs: Philippine initiatives for managing for results

**ROLANDO G. TUNGPALAN** 

Undersecretary

National Economic and Development Authority