





This is not an ADB material. The views expressed in this document are the views of the author/s and/or their organizations and do not necessarily reflect the views or policies of the Asian Development Bank, or its Board of Governors, or the governments they represent. ADB does not guarantee the accuracy and/or completeness of the material's contents, and accepts no responsibility for any direct or indirect consequence of their use or reliance, whether wholly or partially. Please feel free to contact the authors directly should you have queries.

PROGRESS IN PAYMENT FOR FOREST ENVIRONMENTAL SERVICES IN VIET NAM

Mr. Pham Hong Luong Director of Planning and Finance Vietnam Administration of Forestry (VNFOREST) Z: luong.mard@gmail.com

The 5th International Conference on Eco-Compensation and Payment for Ecosystem Services Kunming, Yunan, P.R.China







OUTLINE OF PRESENTATION

1. Background of the PFES policy

2. Initial results & impacts

3. Difficulties and Challenges

4. Decisive factors for PFES success

5. Orentation and Next steps







1. Background of PFES policy

24/09/2010:

Decree 99 on the policy on PFES implementation nationwide 02/11/2016: Decree 99 on Revision of Decree 99

05/02/2007: Viet Nam Forestry Development Strategy 2006 -2020

14/01/2008: Decree 05 on Forest Protection 7: and Development Fund 10/04/2008: Decision 380 on the pilot policy on payment for environmental services (Lam Dong & Son La)

Payment for Forest Environmental Services in Viet Nam

Forest protection contracted groups Forest Management Organizations

Provincial Forest Protection and Development Funds



Viet Nam Forest Protection and **Development Fund (VNFF)**



Trusted FES payment

FES users (who pay for FES)



Hydropower plants

Facilities using services for

carbon sequestration



Fresh water supply companies





Eco-tourism businesses



who use surface or underground water



FES providers (who are entitled to the FES payment)

- **OWNERS** of forest areas located in the . watershed
- Organizations, households, individuals. local communities implementing forest protection contracts in watershed with forest owners who are state organizations.

Forest owners include:

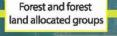
- Organizations, households, individuals, local communities who are allocated forests by the government;
- Organizations, households, individuals, local communities who are leased forests for long-term and permanent management purposes;
- Organizations, households, individuals, local communities who contribute their own investments to establish forests on the allocated forest land.











Forest environmental services (FES)



Soil protection, erosion control



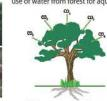
Water regulation and supply



Blodiversity conservation

Provision of spawning grounds, sources of feeds and natural seeds,

Natural landscape beauty





Carbon sequestration



use of water from forest for aquaculture





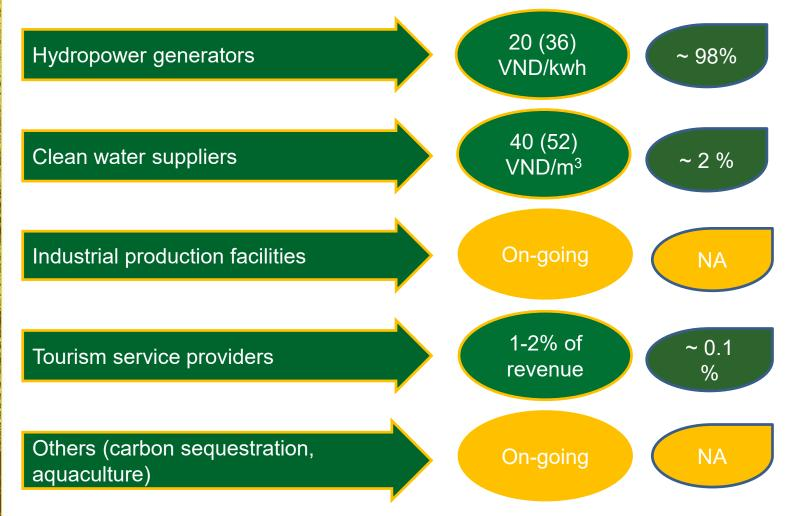


FES Users





Price paid % of total PFES









2. Initial results & impacts

Institutional impacts

- Legal framework for PFES created;
- Central fund and 41 provincial funds created;
- District & commune funds are being established.

Economic impacts

- Signed 464 contracts: 320 hydropower, 85 water suppliers & 59 tourism facilities.
- Annual revenue: 50 60 million USD;
- Total revenue (2011 to 06/2016): 261.2 million USD (22-25% of sector investment);

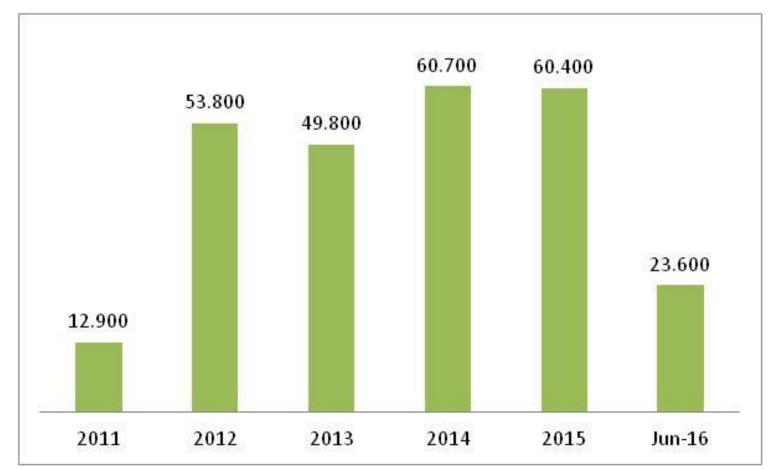






Annual PFES revenue (2010–2015)

Unit: USD









2. Initial results & impacts (con't)

Environmental and Forest governance impacts

- Decentralization of forest protection & management;
- Improved forest land allocations & forest protection contracts
- Reduction of forest violations, deforestations and forest fires;
- Protection of 5 mil.ha/year (of the total 14.06 mil.ha forests);
- Forest cover increase: 39.5% (2010) to 41.05% (2016).

Social impacts

- Participation of local communities & stakeholders in forest protection: 500,000 households; 650 forest organisational owners,199 FMBs, 84 forets companies, 15 National Parks, 40 Nature Reserves;
- Increased incomes: 100 USD/household/year.







3. Difficulties and Challenges

- Goods common price increased but PFES payment levels unchanged (20 VND/kwh; 40 VND/m³ of water);
- Wide range in payment amounts between river basins (range from 0.10 USD to 50 USD/ha);
- Absence of published forest inventory data: some local households & communities have not yet received payments;
- Payment rate and paid amounts are still low; fund distribution mechanisms not totally appropriate;
- Late payments by hydropower plants in general;
- Some services have not been applied & implemented.







4. Decisive factors for PFES success

- Legal frameworks, political will, and strong commitment from Gov. at all levels;
- Collaboration among relevant stakeholders (inside and outside) in designing and implementing the policy. Especially, mobilize supports from donors and international partners, NGOs;
- Communications, awareness raising and capacity building to improve knowledge of relevant actors;
- Participation of local people on forest protection and management via forest land allocation and forest protection contracts.







5. Orentation and next steps

- Create M&E system to provide complete and transparent information on time;
- Improve management, including reduction of transaction costs;
- Valuate and apply other services such as PFES for aquaculture, industry & carbon sequestration.
- Integrate PFES database into the sector FORMIS;
- Continually study and revise PFES policy and regulations on operation of the fund.









Thank you!

"Payment for Forest Environmental Services For Greener Vietnam"