The views expressed in this presentation are the views of the author/s and do not necessarily reflect the views or policies of the Asian Development Bank, or its Board of Governors, or the governments they represent. ADB does not guarantee the accuracy of the data included in this presentation and accepts no responsibility for any consequence of their use. The countries listed in this presentation do not imply any view on ADB's part as to sovereignty or independent status or necessarily conform to ADB's terminology.



#### **3rd Asian Sanitation Dialogue**

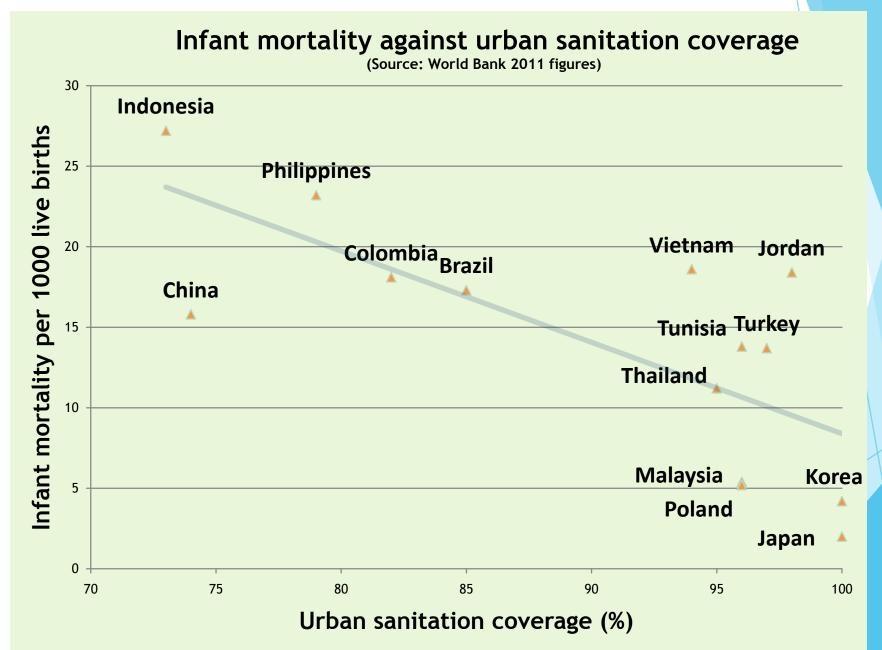
27-29 May 2014 · Asian Development Bank, Manila, Philippines



Stephen Groff

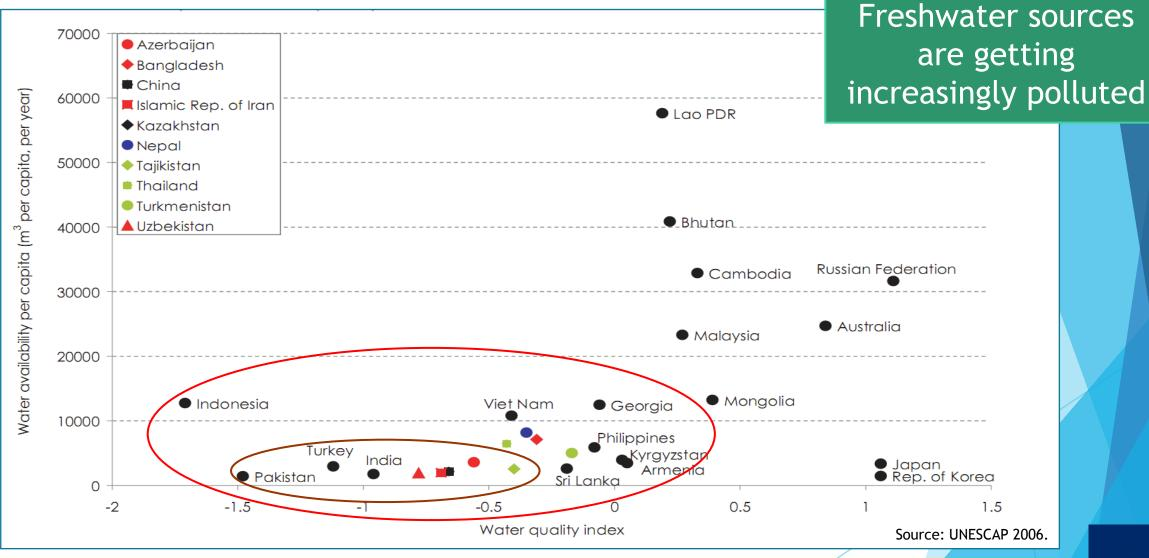
Vice President, ADB

### Health issue





### **Environmental issue**



Water Availability vs. Water Quality

(Below 1700 m<sup>3</sup>/year per capita is water stressed area)



#### **Economic issue**

Country	Total Impact (US\$, per year)	Impact as % of GDP
Bangladesh	4.2 B	6.3
India	53.8 B	6.4
Pakistan	5.7 B	3.9
Cambodia	448 M	7.2
Indonesia	6.34 B	2.3
Lao PDR	193 M	5.6
Philippines	1.4 B	1.3
Viet Nam	780 M	1.3

> \$71 billion investments needed to deliver improved sanitation





Source: Water and Sanitation Program. Economics of Sanitation Initiative.

### Social issue

### Sanitation challenges of the slums









## Solutions are available; Actions are needed







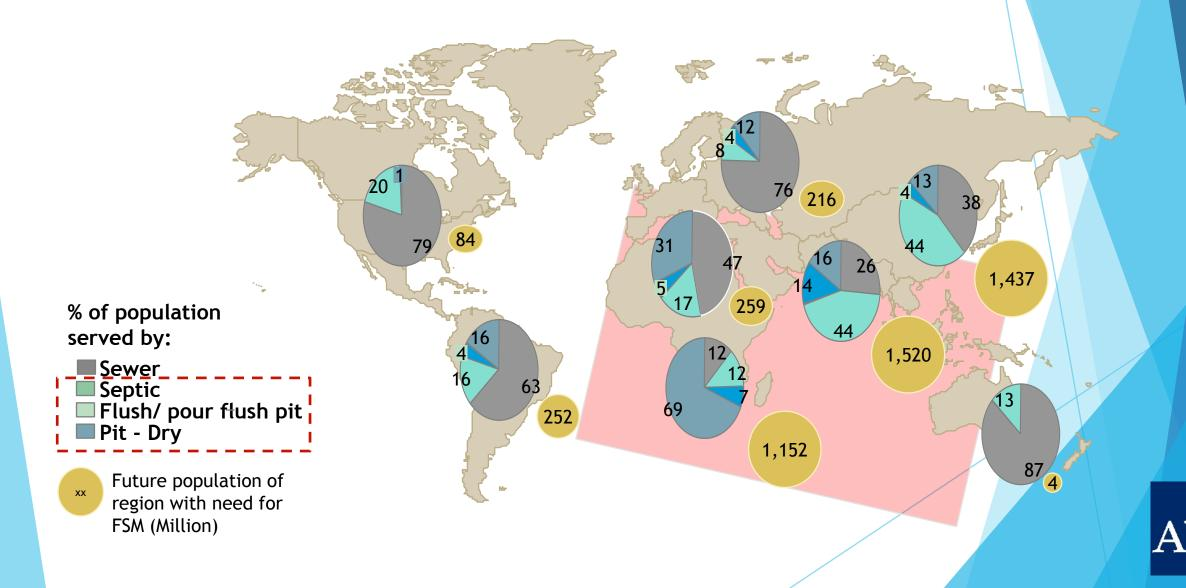




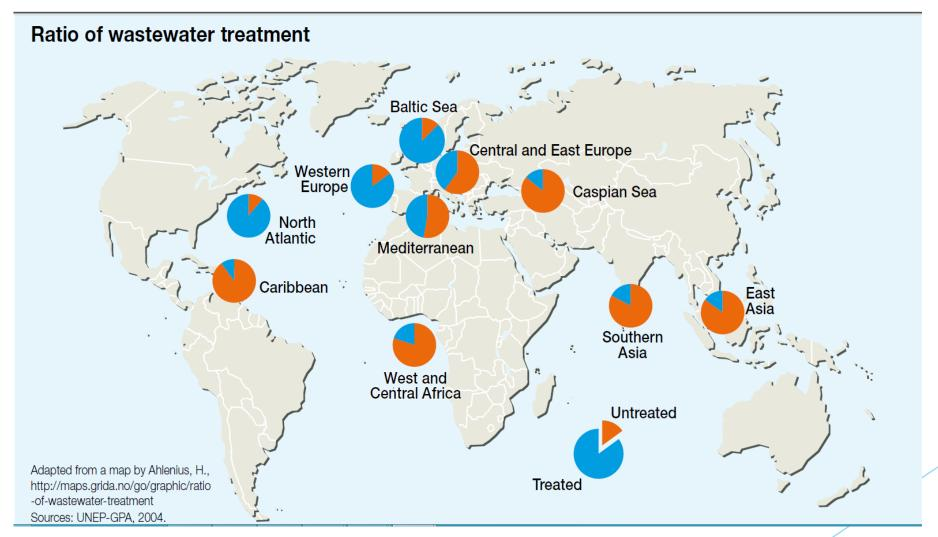


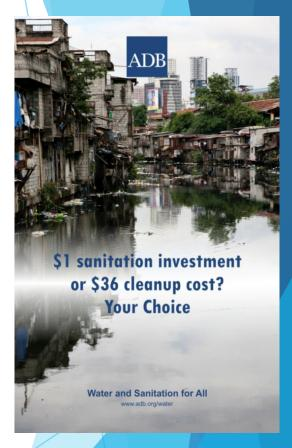


#### A business model for sanitation



## Huge market for wastewater management







90% of wastewater is discharged to waterways without treatment

# 3<sup>rd</sup> Asian Sanitation Dialogue



3rd Asian Sanitation Dialogue 27-29 May 2014 · Asian Development Bank, Manila, Philippines



#### Why are we here?

- \* Knowledge sharing
- Initiate actions
- Enhance partnerships

