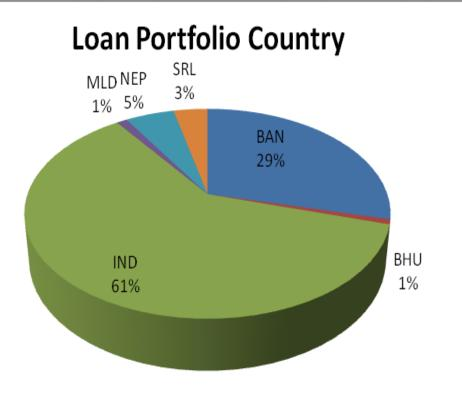
South Asia Regional Department Public Management, Financial Sector, and Trade Division (SAPF)

- SAPF Loan and TA Portfolio by Country
- SAPF Loan and TA portfolio by Products
- Key Operating Areas for Intervention
- Pipeline of Loans and TAs



Loan Portfolio Country

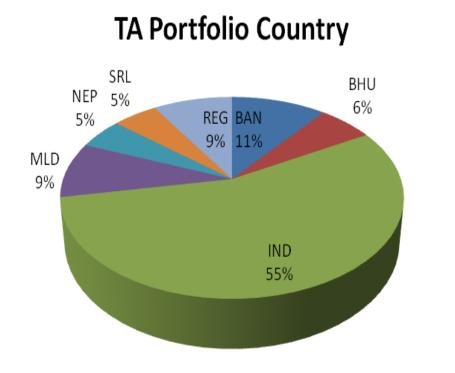
1022 N. S.		and a lite of the state
/ D	Amount (Mil) %	Country
8.8%	1,087 28.	BAN
0.7%	28 0.	BHU
0.6%	2,285 60.	IND
1.1%	41 1.	MLD
5.2%	195 5.	NEP
3.6%	135 3.	SRL
0.0%	3,771 100.	Total
	41 195 135	MLD NEP SRL





TA Portfolio Country

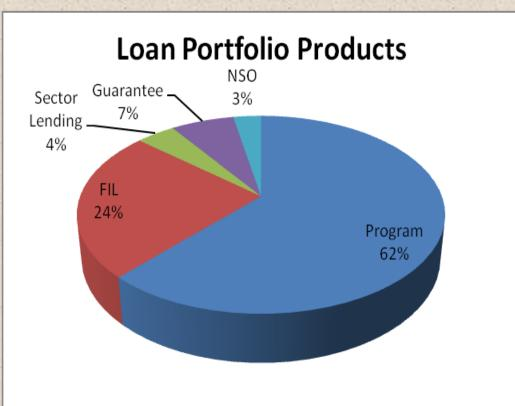
Country	Amount (Mil)	%
BAN	4.9	10.7%
BHU	2.8	6.1%
IND	25.4	55.3%
MLD	4.1	8.9%
NEP	2.3	5.0%
SRL	2.3	5.0%
REG	4.1	8.9%
Total	45.9	100.0%





Loan Portfolio Products

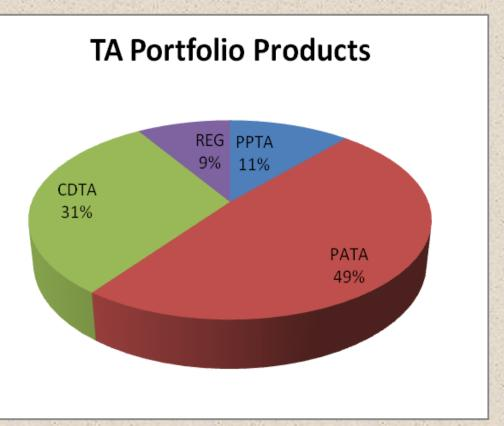
Products	Amount (Mil)	%
Program	2,334	61.9%
FIL	924	24.5%
Sector Lending	154	4.1%
Guarantee	250	6.6%
NSO	110	2.9%
Total	3,771	100.0%





TA Portfolio Products

Products	Amount (Mil)	%
PPTA	5.3	11.5%
PATA	22.3	48.6%
CDTA	14.2	30.9%
REG	4.1	8.9%
Total	45.9	100.0%





Key operating Areas by Country

Key Operating Areas	Bangladesh	Bhutan	India	Maldives	Nepal	Sri Lanka
Develop financial sector infrastructure, institutions, and products and services	Capital market, MSME development, Rural financne, Microinsurance	MSME development, DFI enahcement, Sector development program	Rural Finance Development, MSMEs development	MSME development	finance sector	MSME regional development, Rural Finance Sector, NSOs (BOC, Peoples Leasing), Investment climate improvement
Enabling fiscal space through fiscal reform and governance enhancement	Fiscal management, Good Governance	Good governance (Institutinal skill, Audit management, Public financne	Public Resource Management (Assam, Mizoram, Meghalaya)	Economic recovery program and project (enahncing economic and fiscal	governance, Support for fiscal	Fiscal management, Modernizing revenue administration
Support infrastructure development through PPPs - realizing tangible leveraging through ADB projects and programs	Public -Private infrastrcuture development (IDOCOL)	Private Sector development	PPP Infrastructure Financing (IIFCL), NSO projects	Private Sector development	Capital market and infrastructu re financne	
Trade Facilitation	REG trade facilitating infrastructure	REG trade facilitating infrastructure	REG trade facilitating infrastructure	REG trade facilitating infrastructur	REG trade facilitating infrastructu	REG trade facilitating infrastructure

Key operating Areas and Products

				ADB Products						
	Lending						Technical Assistance			
Key Operating Areas	Lending / Sector	mediation	Sector Lending / (MFF)	Guarantees / Credit Enhancement/ (MFF)	NSO	РРТА	ΡΑΤΑ	CDTA		
Develop financial sector infrastructure, institutions, and products and services	Ø	Ø	Ø	Ø	0	Ø	Ø	Ø		
Enabling fiscal space through fiscal reform and governance enhancement	Ø	Ι	Ø	_	_	Ø	0	Ø		
Support infrastructure development through PPPs - realizing tangible leveraging through ADB projects and programs	Δ	Ø	_	Ο	Ø	0	0	Ø		
Trade Facilitation	0	0	_	0	Δ	0	0	0		



SAPF Lending Pipeline

Ctry	Program/Project Name		Amount	(\$ million)	
		OCR	ADF	Others	Total
Firm lo	ans 2011				
BAN	Public-Private Infrastructure Development Facility			3.3	3.3
	(Supplementary Grant)				
IND	Meghalaya Public Resource Management Program				100.00
IND	MFF - Second India Infrastructure Project Financing Facility				240.00
	(IIPFF II) (Subproject 3)				
IND	MFF - Sustainable Finance Facility (for Bankable Projects)				150.00
NEP	Capital Market and Infrastructure Finance Support Project		5.00		5.00
	(Formerly Capital Market and Infrastructure Financing				
	Program				
SRI	Investment Climate Improvement Project North East Coastal	5.00			5.00
REG	Subregional Trade Related Infrastructure				200.00
Stanby	loans 2011				
BAN	Public-Private Infrastructure Development Facility Project II	100.00	150.00		250.00
IND	Rajasthan Urban Development Policy Loan				200.00
MLD	Supporting Inclusive Micro-, Small, and Medium Enterprise				6.00
	Development Project (formerly Small & Medium Enterprises				
	Development Project)				
NEP	Public Financial Management and Procurement Reforms	20.00	20.00		40.00
NEP	Strengthening Public Management (formerly Governance	13.60	26.70		40.30
	Support Program (Subprogram II))		_		



SAPF Lending Pipeline

Ctry	Program/Project Name		Amount (\$ million)	
		OCR	ADF	Others	Total
Firm L	oans 2012				
BAN	Capital Market Development Program II	50.00	50.00		100.00
IND	Enhancing Financial Inclusion	100.00			100.00
IND	Rajasthan Urban Development Policy Loan	100.00			100.00
NEP	Inclusive Financial Sector Development Program		48.00		48.00
Standb	by loans 2012				
BAN	Public Expenditure Support Facility Program II	100.00	100.00		200.00
Firm lo	oans 2013				
IND	Public Resource Management	100.00			100.00
SRI	Fiscal Management Efficiency	20.00			20.00
Standb	by loans 3013				
NEP	Goverance Support Program Cluster (Subprogram III)		40.00		40.00



SAPF Non Lending Pipeline

Ctry	Program/Project Name	m/Project Name TA Type Amount (\$'00					
			TASF-IV	TASF- Others	JFPR	Others	Total
Firm T <i>i</i>	As 2011						
BAN	Capital Market Development Program II Project	ΡΡΤΑ	600				60
BAN	Strengthening Bangladesh Central Bank		500				50
BAN	Disaster Preparedness in Budgeting and Expenditure Management						
вни	Strenghtening RMAs Regulatory Capacity for Non-Bank Financial Institutions (leasing/mortgage/insurance)	CDTA	525				52
зни	Developing a Revenue Administration Management Information System	CDTA				500	50
ND	Enhancing Financial Inclusion (formerly Preparing Financial Inclusive Initiatives)	CDTA		500			50
ND	Strengthening Local Government Finance (Inputs for the Urban Development Policy Loans)	CDTA		500			50
ND	Preparing the Bond Guarantee Fund for India	CDTA					60
ND	Financing Options for Urban Transport Projects	CDTA		600			60
ND	Rajasthan Urban Development, Phase III					750	75
/ILD	Tax Administration Management Information System	CDTA					
SRI	Investment Climate Improvement Project North East Coastal	CDTA	300				30
REG	South Asia Regional Infrastructure Project Development Facility (Regional Project Development Facility)						2,00
REG	Preparing Investment in Sector Wide Approaches to trade and Investment Facilitation in South Asia						75
Standb	y TAs 2011						
BAN	Access to Finance Through Capacity Building of Commercial Banks and BB Project	CDTA	700				70
BAN	Capacity Building for Provident Fund Reform Project	CDTA	700			i i	70
BAN	Establishment of National Registry System to Secure Moveable Property Project	CDTA	700				70

SAPF Non Lending Pipeline

Ctry	Program/Project Name	ТАТуре		Amount		0)	
			TASF-IV	TASF-	JFPR	Others	Total
				Others			
FirmTA	As 2012			•			
NEP	Employment Generatioin	PPTA	600				600
SRI	Fiscal Management Efficiency	PPTA	300				300
Standb	yTAs 2012						
BAN	Capacity Building of SEC to Regulate Corporate Bond	CDTA	700				700
	Market and Commodity Market Project						
BAN	Enhancing Revenue Administration Project	CDTA	700				700
BHU	Strengtheing Public-Private Partnerships for	CDTA	300				300
	Infrastructure Development						
FirmTA	As 2013						
BAN	Capacity Building of SEC to Regulate Corporate Bond	CDTA	500				500
	Market and Commodity Market Project						
BAN	Enhancing Revenue Administration Project	CDTA	500				500
BHU	Deepening Procurement Reform	CDTA	225				225
NEP	Strengthening Financial Sector	CDTA	500				500
NEP	Financial Sector Reform and Development Program	PPTA	500				500
REG	Support for the SDF Secretarit	R-CDTA	700				700

SAPF NSO Pipeline

Ctry	Program/Project Name	Amount (\$ million)
2011		
IND	Supporting Sustainable Urban Connectivity in Bangalore City Through Rail-Based Mass Rapid Transit (MRT)	250.00
IND	Sustainable Urban transport Improvement Project Through a Bus Rapid Transit (BRT) System for Pimpri- Chinchwad City Project	106.00
IND	Guarantee Facility fro Infrastructure NBFCs (IIFCL)	250.00
SRI	Loan to Bank of Ceylon (BOC)	50.00



Thank you

